

## Miniature Power PCB Relay MSR V23061

- 1 pole 8/10A, 1form C (CO) or 1 form A (NO) contact
- High inrush currents with AgSnO<sub>2</sub> contacts (TV4 0 65A)
- 4kV/8mm coil-contact
- Reinforced insulation (protection class II)
- Ambient temperature up to 85°C at 8A

domestic appliances, Hi-Fi products, timers.

Plastic materials according to IEC 60335-1 (domestic appliances)

HVAC, interface technology. PLC's, power supplies, TV-/monitor control,



## Approvals

Typical applications

VDE Cert. No. 40017849, UL E214025 Technical data of approved types on request.

## **Contact Data**

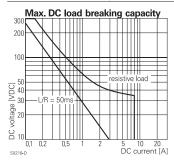
Contact arrangement 1	form C (CO) or 1 form A (NO)
Rated voltage	250VAC
Max. switching voltage	400VAC
Rated current	
versions A,B	8A
versions C, D	10A
Limiting making current, max 4s, df 10%	15A
version A302, max 20ms	65A
Breaking capacity max.	2000VA
Contact material	AgSnO <sub>2</sub> , AgNi90/10
Frequency of operation, with/without load	l 6/1200min-1
Operate/release time max.	10/5ms
Bounce time max., form A/form B	3/10ms

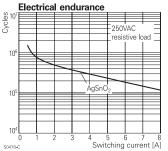
#### **Contact ratings**

Туре	Contact	Load	Cycles
IEC 61810			
V23061-A1***-A302	A (NO)	8A, 250VAC, cosφ=1, 85°C	100x10 <sup>3</sup>
V23061-C2***-A802	A (NO)	10A, 250VAC, cosφ=1, 85°C	100x10 <sup>3</sup>
V23061-C2***-A802	A (NO)	5A, 250VAC, cosφ=1, 105°C	100x10 <sup>3</sup>
UL 508			
V23061-A1***-A302	A (NO)	TV4, Tungsten, 120VAC, 40°C	25x10 <sup>3</sup>
V23061-A1***-A302	A (NO)	Pilot duty, A300, 40°C	6x10 <sup>3</sup>
V23061-C2***-A802	A (NO)	10A, 240VAC,	
		general purpose ,40°C	30x103
EN60730-1			
V23061-A1***-A302	A (NO)	2(2)A, 250VAC, 85°C	100x10 <sup>3</sup>
V23061-C2***-A802	A (NO)	4(4)A, 250VAC, 85°C	100x10 <sup>3</sup>

## Mechanical endurance, DC coil

## 10x10<sup>6</sup> operations





05-2021, Rev. 0521 <u>www.te.com</u> © 2014 Tyco Electronics Corporation, a TE Connectivity Ltd. company.

Catalog and product specification according to IEC 61810-1 and to be used only together with the 'Definitions' section.

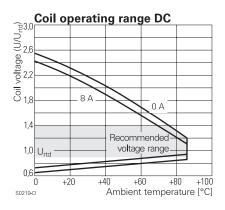
Coil volta	ge range		3 to 60VDC			
Operative	Operative range, IEC 61810			2		
Coil insula	Coil insulation system according UL			classA or classF		
Coil versions, DC coil						
Coil	Rated	Operate	Release	Coil	Rated coil	
code	voltage	voltage	voltage	resistance	power	
	VDC	VDC	VDC	$\Omega \pm 10\%^{1)}$	mW	
001	3	2.1	0.3	40	225	
002	5	3.4	0.5	118	212	

001	3	2.1	0.3	40	225
002	5	3.4	0.5	118	212
003	6	4.1	0.6	165	218
004	9	6.1	0.9	364	223
005	12	8.2	1.2	652	221
007	24	16.3	2.4	2270	254
009	48	32.6	4.8	8790	262
010	60	40.8	6.0	15265 <sup>1)</sup>	236

1) Coil resistance ±15%

**Coil Data** 

All figures are given for coil without pre-energization, at ambient temperature +23°C. Other coil voltages on request.



## **Insulation Data**

moulation Data	
Initial dielectric strength	
between open contacts	1000V
between contact and coil	4000V_ms
Clearance/creepage	mo
between contact and coil	≥8/8mm
Material group of insulation parts	Illa

Catalog and product data is subject to the terms of the disclaimer and all chapters of the 'Definitions' section, available at <a href="http://relays.te.com/definitions">http://relays.te.com/definitions</a>

Catalog product data, 'Definitions' section, application notes and all specifications are subject to change.

1



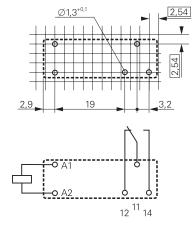
## Miniature Power PCB Relay MSR V23061 (Continued)

## Other Data

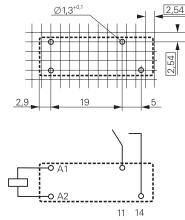
Material compliance: EU RoHS/ELV, China RoHS, REACH, Halogen content						
refer to the Product Compliance Support Center at						
www.te.com	www.te.com/customersupport/rohssupportcente					
Ambient temperature	- 40 to +85°C					
Category of environmental protection						
IEC 61810	RTII - flux proof,					
	RTIII - wash tight					
Vibration resistance (functional)						
form A (NO) / form B (NC)	10/4g					
Vibration resistance (destructive)						
form A (NO) / form B (NC)	20/5g					
Shock resistance (destructive)	100g					
Terminal type	PCB-THT					
Weight	11g					
Resistance to soldering heat THT						
IEC 60068-2-20	RTII: 270°C/10s					
	RTIII: 260°C/5s					
Packaging/unit	tube/20 pcs., box/500 pcs.					

## PCB layout / terminal assignment

1 form C, 1 CO contact, 3.2mm

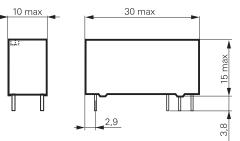


## 1 form A, 1 NO contact, 5mm

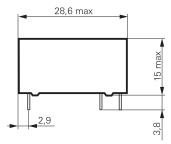


#### Dimensions

1 form C, 1 CO contact, 3.2mm



1 form A, 1 NO contact, 5mm



05-2021, Rev. 0521 <u>www.te.com</u> © 2014 Tyco Electronics Corporation, a TE Connectivity Ltd. company.

2

Catalog and product specification according to IEC 61810-1 and to be used only together with the 'Definitions' section. Catalog and product data is subject to the terms of the disclaimer and all chapters of the 'Definitions' section, available at <a href="http://relays.te.com/definitions">http://relays.te.com/definitions</a>

Catalog product data, 'Definitions' section, application notes and all specifications are subject to change.



# General Purpose Low Power PCB Relays

# SCHRACK

# Miniature Power PCB Relay MSR V23061 (Continued)

Product code structure	Typical product code	V23061	-A	1	007	-A	3	02
Type     V23061   Miniature Power PCB Relay MSR		,						
Version   A 1 form A contact (1 NO), UL-class A   B 1 form C contact (1 CO), UL-class A   C 1 form A contact (1 NO), UL-class F   D 1 form C contact (1 CO), UL-class F								
Version 1 Wash tight 2 Flux proof				-				
Coil Coil-code: please refer to coil versions table								
Contact system A Standard								
Contact material 3 AgSnO <sub>2</sub> 8 AgNi 90/10								
Contact information011 form C (CO) contact021 form A (NO) contact								
Other types on request								

Product code	Version	Contacts	Contact material	Coil	Part Number
V23061-A1002-A302	Wash tight	1 form A	AgSnO <sub>2</sub>	5VDC	1393222-4
V23061-A1003-A302		1 NO contact		6VDC	1393222-9
V23061-A1005-A302				12VDC	2-1393222-0
V23061-A1007-A302				24VDC	3-1393222-9
V23061-A1009-A302				48VDC	1-1416200-0
V23061-B1002-A301		1 form C		5VDC	7-1393222-2
V23061-B1005-A301		1 CO contact		12VDC	9-1393222-1
V23061-B1007-A301				24VDC	1-1393223-7
V23061-B1009-A301				48VDC	3-1393223-7
V23061-C2001-A802	Flux proof	1 form A	AgNi 90/10	3VDC	5-1416200-3
V23061-C2002-A802		1 NO contact		5VDC	5-1416200-4
V23061-C2003-A802				6VDC	5-1416200-5
V23061-C2004-A802				9VDC	5-1416200-6
V23061-C2005-A802				12VDC	5-1416200-0
V23061-C2007-A802				24VDC	5-1416200-8
V23061-C2009-A802				48VDC	6-1416200-0
V23061-C2010-A802				60VDC	6-1416200-1
V23061-D2001-A801		1 form C		3VDC	6-1416200-2
V23061-D2002-A801		1 CO contact		5VDC	6-1416200-3
V23061-D2003-A801				6VDC	6-1416200-4
V23061-D2004-A801				9VDC	6-1416200-5
V23061-D2005-A801				12VDC	6-1416200-6
V23061-D2007-A801				24VDC	6-1416200-7
V23061-D2009-A801				48VDC	6-1416200-9
V23061-D2010-A801				60VDC	7-1416200-0

Catalog and product data is subject to the terms of the disclaimer and all chapters of the 'Definitions' section, available at <u>http://relays.te.com/definitions</u>

3