SERIES 60A Joystick

FEATURES

- Optical Encoder, Pushbutton, and Joystick in One Shaft
- Long Life, High Reliability
- Compatible with CMOS, HCMOS, and TTL Logic
- Choices of Cable Length and Termination
- Customized Solutions Available

APPLICATIONS

 Global Positioning/Driver Information Systems

Medical Equipment Control

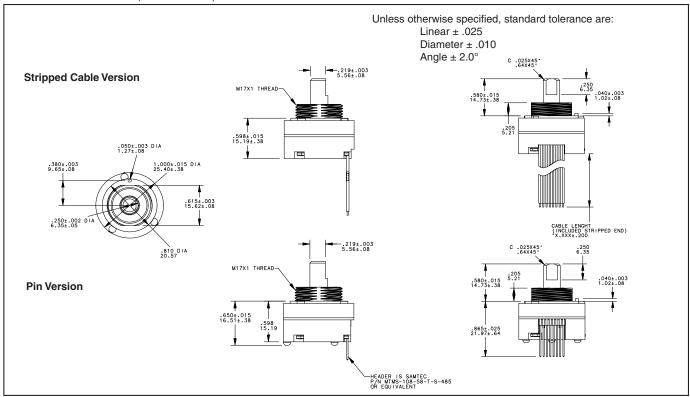
Radio Control

Robotics

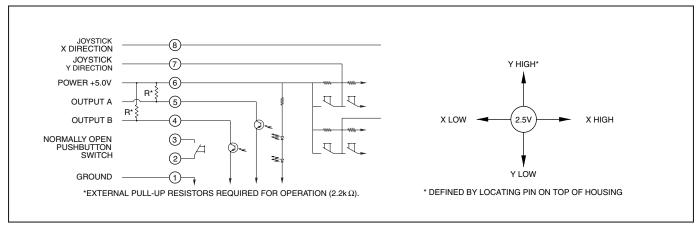
Commercial Appliances



DIMENSIONS in inches (and millimeters)

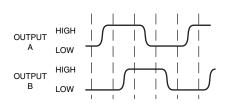


CIRCUITRY AND JOYSTICK OPERATION Standard Quadrature 2-Bit Code





WAVEFORM AND TRUTH TABLE Standard Quadrature 2-Bit Code



Clockwise Rotation		
Position	Output A	Output B
1		
2	•	
3	•	•
4		•

 Indicates logic high; blank indicates logic low. Code repeats every 4 positions.

SPECIFICATIONS

Rotary Electrical and Mechanical Ratings

Operating Voltage: 5.00 ± 0.25 Vdc Supply Current: 20 mA maximum at 5 Vdc Output: Open collector phototransistor. External pull up resistors are required Output Code: 2-Bit quadrature, channel A leads channel B by 90° electrically during clockwise rotation of the shaft

Logic Output Characteristics: High: No less than 3.5 Vdc Low: No greater than 1.0 Vdc Minimum Sink Current: 2.0 mA

Power Consumption: 100 mW maximum Mechanical Life: 1 million rotational cycles of operation (1 cycle is a rotation through all positions and a full return)

Average Rotational Torque: 2.0 ± 1.0 inoz initially, torque shall be within 50% of initial value throughout life

Mounting Torque: 15 in-lbs. maximum Shaft Push-Out Force: 45 lbs minimum Shaft Pull-Out Force: 45 lbs minimum Terminal Strength: 15 lbs terminal pullout force minimum for cabled and header termination

Solderability: 95% free of pin holes and voids

Pushbutton Electrical and Mechanical Ratings

Rating: 10 mA at 5 Vdc resistive Contact Resistance: less than 10 ohms Life: 1 million actuations minimum Contact Bounce: < 4 mS make, 10 mS break

Actuation Force: 400 ± 150 grams force Shaft Travel: 0.020 ± 0.010 inches

Joystick Electrical and Mechanical Ratings

Supply Current: 5 mA maximum

Output Code: 2-Bit

Logic Output Characteristics:

Neutral: 2.5 ± 0.5 Vdc High: > 4.5 Vdc Low: < 0.5 Vdc

Angle of Throw: $8^{\circ} \pm 2^{\circ}$ in all directions Life: 500,000 actuations in each direction

Environmental Ratings

Operating Temperature Range: -40°C to

85°C

Storage Temperature Range: -55°C to

100°C

Relative Humidity: 96 hours at 90-85%

humidity at 40°C

Vibration: Harmonic motion with amplitude of 15g, within a varied 10 to 2000 Hz frequency for 12 hours

Mechanical Shock:

Test 1: 100g for 6ms half-sine wave with a velocity change of 12.3 ft/s

Test 2: 100g for 6ms sawtooth wave with a velocity change of 9.7 ft/s

Materials and Finishes

Assembly Studs: 305 Stainless steel Detent Housing: Polyamide polymer (nylon 6/10 allov)

Printed Circuit Boards: Glass cloth epoxy double clad with copper gold over nickel

plated

Infrared Emitting Diode Chips: Gallium

aluminum arsenide

Silicon Phototransistor Chips: Gold and

aluminum alloys

Resistors: Metal oxide on ceramic substrate

Solder Pins: Brass, Plated with tin Shaft: Polyamide polymer (nylon 6/10 alloy)

with stainless steel insert

Detent Balls: Carbon steel plated with nickel **Detent Springs:** Music wire plated with tin Code Rotor: 33% Glass reinforced nylon 66 Pushbutton Dome: Stainless steel

Pushbutton Dome Retainer: Polycarbonate Joystick Housing: Polyamide polymer

(nylon 6/10 alloy)

Joystick Contact: Stainless steel, silicone rubber, brass with silver cladding, high-temp thermoplastic, phosphor bronze with silver cladding

Cable: Copper stranded with plating in PVC

insulation

Connector: PA 4.6 with tin over nickel plated

phosphor bronze

Lockwashers: Stainless steel with passivate

Hex Nuts: 303 Stainless steel

Label: TT406 Thermal transfer cast film Solder: Sn/Ag/Cu, Lead-Free, No Clean

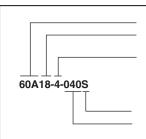
Mounting Nut: Polyurethane

Lubricating Grease: Nye nyogel 774L

OPTIONS

Contact Grayhill for custom terminations, rotational torque, number of positions, shaft configurations, and resolutions. Control knobs are also available.

ORDERING INFORMATION



Series

Angle of Throw: Detent: $18 = 18^{\circ}$ or 20 positions; Non-detent: $08 = 18^{\circ}$ or 20 positions;

Non-Turn: 00 = Joystick and Pushbutton only

Joystick Contacts: 2 = 2 Discrete Contacts

4 = 4 Discrete Contacts

8 = 4 Contacts in 8 possible directions

Termination: S = Stripped cable; .050" centers; C = Connector; .050" centers; P = Pin; .050" centers Cable Termination: 040 = 4.0in. Cable is terminated with Amp Connector P/N 215083-8.

See Amp Mateability Guide for mating connector details. *Eliminate cable length if ordering pins (Ex: 60A18-4-P)

Available from your local Grayhill Component Distributor.

For prices and discounts, contact a local Sales Office, an authorized local Distributor, or Grayhill.