

3.0mmx1.5mm SMD CHIP LED LAMP

Part Number: KPL-3015SYCK

Super Bright Yellow

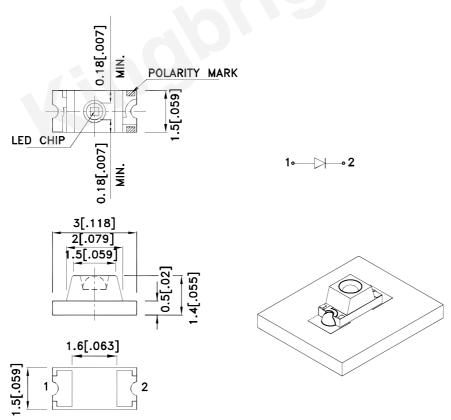
Features

- 3.0mmx1.5mm SMT LED, 1.4mm thickness.
- Low power consumption.
- Ideal for backlight and indicator.
- Various colors and lens types available.
- Package : 2000pcs / reel.
- Moisture sensitivity level : level 3.
- RoHS compliant.

Description

The Super Bright Yellow device is made with AlGaInP (on GaAs substrate) light emitting diode chip.

Package Dimensions



SPEC NO: DSAA5713

APPROVED: WYNEC

- 1. All dimensions are in millimeters (inches).
- 2. Tolerance is $\pm 0.2(0.008")$ unless otherwise noted.
- The specifications, characteristics and technical data described in the datasheet are subject to change without prior notice.
 The device has a single mounting surface. The device must be mounted according to the specifications.

REV NO: V.15B

CHECKED: Allen Liu

DATE: DEC/22/2011 PAGE: 1 OF 5 DRAWN: D.M.Su ERP: 1203001632

Selection Guide

Part No.	Dice	lv (mcd) [2] Dice Lens Type @ 20mA		,	Viewing Angle [1]
		2.	Min.	Тур.	201/2
KPL-3015SYCK	Super Bright Yellow (AlGalnP)	Water Clear	200	350	70°

Notes:

- 1. θ1/2 is the angle from optical centerline where the luminous intensity is 1/2 of the optical peak value.
 2. Luminous intensity/ luminous Flux: +/-15%.
 3. Luminous intensity value is traceable to the CIE127-2007 compliant national standards.

Electrical / Optical Characteristics at TA=25°C

Symbol	Parameter	Device	Тур.	Max.	Units	Test Conditions
λpeak	Peak Wavelength	Super Bright Yellow	590		nm	IF=20mA
λD [1]	Dominant Wavelength	Super Bright Yellow	590		nm	IF=20mA
Δλ1/2	Spectral Line Half-width	Super Bright Yellow	20		nm	IF=20mA
С	Capacitance	Super Bright Yellow	20		pF	VF=0V;f=1MHz
VF [2]	Forward Voltage	Super Bright Yellow	2	2.5	V	IF=20mA
lr	Reverse Current	Super Bright Yellow		10	uA	VR=5V

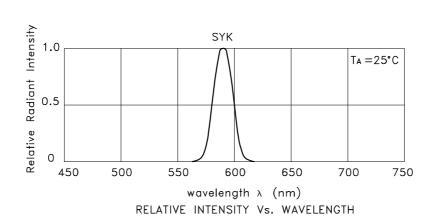
- Notes:
 1.Wavelength: +/-1nm.
 2. Forward Voltage: +/-0.1V.
 3.Wavelength value is traceable to the CIE127-2007 compliant national standards.

Absolute Maximum Ratings at TA=25°C

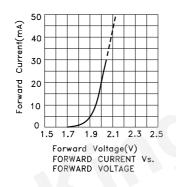
Parameter	Super Bright Yellow	Units	
Power dissipation	75	mW	
DC Forward Current	30	mA	
Peak Forward Current [1]	175	mA	
Reverse Voltage	5	V	
Operating Temperature	-40°C To +85°C		
Storage Temperature	-40°C To +85°C		

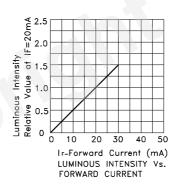
1. 1/10 Duty Cycle, 0.1ms Pulse Width.

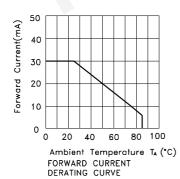
DATE: DEC/22/2011 SPEC NO: DSAA5713 REV NO: V.15B PAGE: 2 OF 5 APPROVED: WYNEC **CHECKED: Allen Liu** DRAWN: D.M.Su ERP: 1203001632

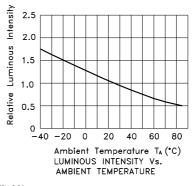


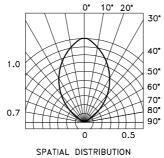
Super Bright Yellow KPL-3015SYCK











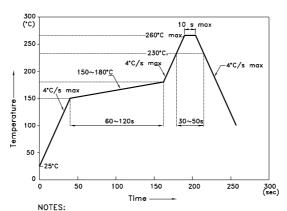
 SPEC NO: DSAA5713
 REV NO: V.15B
 DATE: DEC/22/2011
 PAGE: 3 OF 5

 APPROVED: WYNEC
 CHECKED: Allen Liu
 DRAWN: D.M.Su
 ERP: 1203001632

KPL-3015SYCK

Reflow soldering is recommended and the soldering profile is shown below. Other soldering methods are not recommended as they might cause damage to the product.

Reflow Soldering Profile For Lead-free SMT Process.



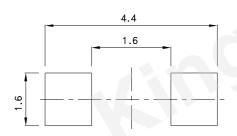
- NOTES:

 1.We recommend the reflow temperature 245°C(+/-5°C). The maximum soldering temperature should be limited to 260°C.

 2.Don't cause stress to the epoxy resin while it is exposed to high temperature.

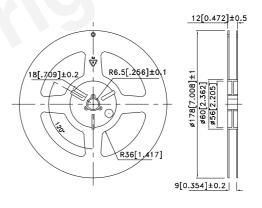
 3.Number of reflow process shall be 2 times or less.

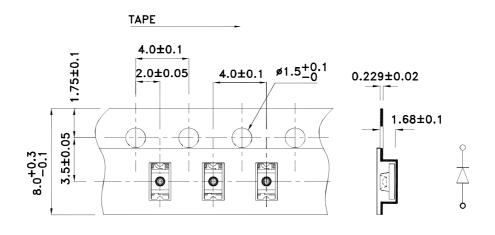
Recommended Soldering Pattern (Units : mm; Tolerance: ± 0.1)



Tape Dimensions (Units: mm)

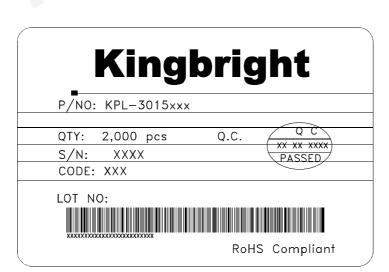
Reel Dimension





DATE: DEC/22/2011 PAGE: 4 OF 5 SPEC NO: DSAA5713 REV NO: V.15B APPROVED: WYNEC CHECKED: Allen Liu DRAWN: D.M.Su ERP: 1203001632

PACKING & LABEL SPECIFICATIONS USER DIRECTION OF FEED LABEL 2,000pcs / Reel 1 Reel / Bag OUTSIDE LABEL OUTSIDE LABEL LABEL



SPEC NO: DSAA5713 APPROVED: WYNEC REV NO: V.15B CHECKED: Allen Liu

Kingbright

60K / 56# BOX

DATE: DEC/22/2011 DRAWN: D.M.Su

Kingbright

30K / 55# Box

PAGE: 5 OF 5 ERP: 1203001632