3.0mmx1.0mm RIGHT ANGLE SMD CHIP LED LAMP

Part Number: KPBA-3010SYKCGKC

Super Bright Yellow Green

Features

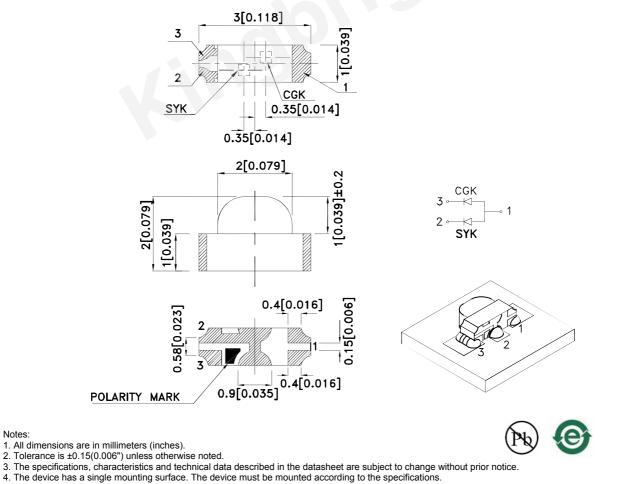
- 3.0mmx1.0mm right angle SMT LED, 2.0mm thickness.
- Low power consumption.
- Wide viewing angle.
- Ideal for backlight and indicator.
- Various colors and lens types available.
- Package : 2000 pcs / reel.
- Moisture sensitivity level : level 3.
- Tinned pads for improved solderability.
- RoHS compliant.

Description

The Super Bright Yellow device is made with AlGaInP (on GaAs substrate) light emitting diode chip.

The Green source color devices are made with AlGaInP on GaAs substrate Light Emitting Diode.

Package Dimensions



SPEC NO: DSAC0141 **APPROVED: WYNEC**

REV NO: V.14B **CHECKED: Allen Liu**

DATE: MAR/09/2012 DRAWN: Y.H.Wu

PAGE: 1 OF 6 ERP: 1203000853

Selection Guide lv (mcd) [2] Viewing @ 20mA Angle [1] Part No. Dice Lens Type 201/2 Min. Тур. Super Bright Yellow (AlGaInP) 80 120 KPBA-3010SYKCGKC 140° Water Clear Green (AlGaInP) 40 70

Notes:

1. θ 1/2 is the angle from optical centerline where the luminous intensity is 1/2 of the optical peak value.

2. Luminous intensity/ luminous Flux: +/-15%.

3. Luminous intensity value is traceable to the CIE127-2007 compliant national standards.

Electrical / Optical Characteristics at TA=25°C

Symbol	Parameter	Device	Тур.	Max.	Units	Test Conditions
λpeak	Peak Wavelength	Super Bright Yellow Green	590 574		nm	I⊧=20mA
λD [1]	Dominant Wavelength	Super Bright Yellow Green	590 570		nm	I⊧=20mA
Δλ1/2	Spectral Line Half-width	Super Bright Yellow Green	20 20		nm	I⊧=20mA
С	Capacitance	Super Bright Yellow Green	20 15		pF	VF=0V;f=1MHz
Vf [2]	Forward Voltage	Super Bright Yellow Green	2 2.1	2.5 2.5	V	I⊧=20mA
lr	Reverse Current	Super Bright Yellow Green		10 10	uA	VR = 5V

Notes:

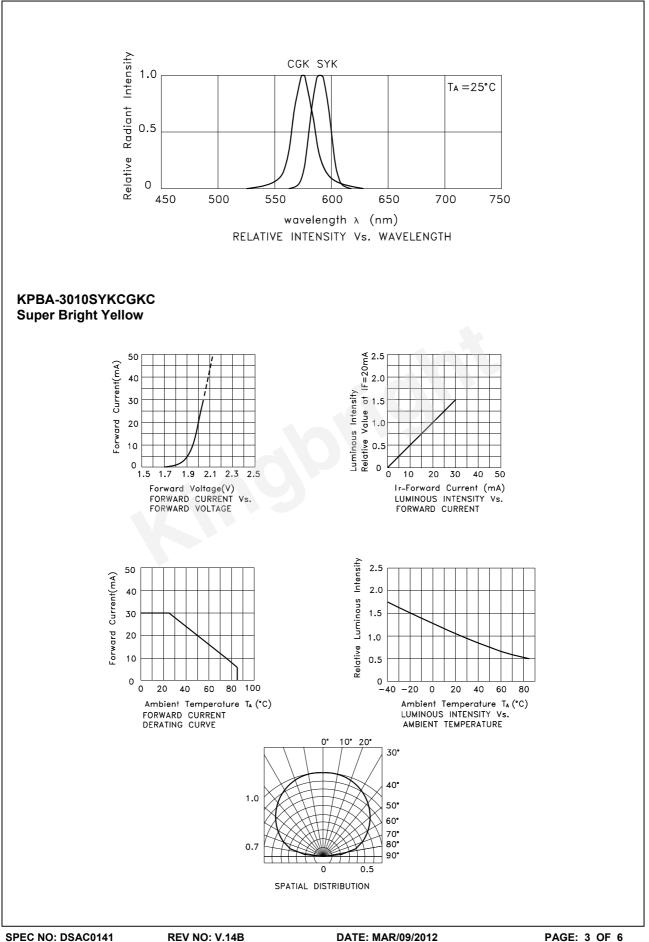
1.Wavelength: +/-1nm. 2. Forward Voltage: +/-0.1V. 3. Wavelength value is traceable to the CIE127-2007 compliant national standards.

Absolute Maximum Ratings at TA=25°C

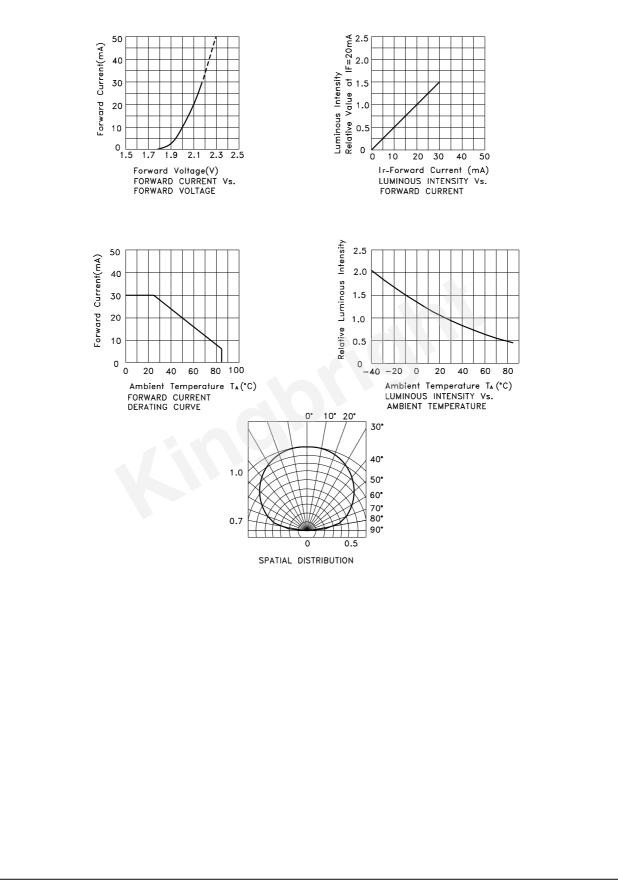
Parameter	Super Bright Yellow	Green	Units		
Power dissipation	75	75	mW		
DC Forward Current	30	30	mA		
Peak Forward Current [1]	175	150	mA		
Reverse Voltage		V			
Operating Temperature	-40°C To +85°C				
Storage Temperature	-40°C To +85°C				

Note:

1. 1/10 Duty Cycle, 0.1ms Pulse Width.

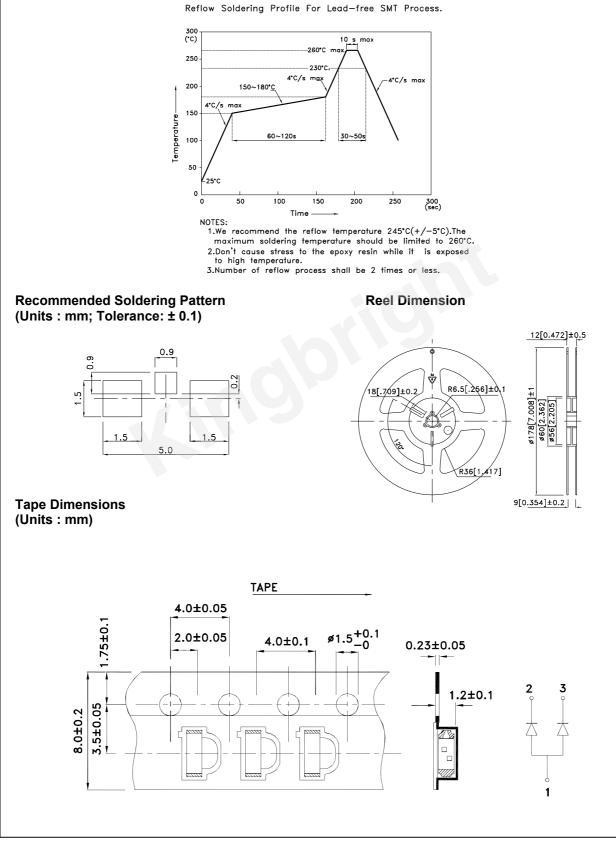


Green



KPBA-3010SYKCGKC

Reflow soldering is recommended and the soldering profile is shown below. Other soldering methods are not recommended as they might cause damage to the product.



REV NO: V.14B CHECKED: Allen Liu DATE: MAR/09/2012 DRAWN: Y.H.Wu PAGE: 5 OF 6 ERP: 1203000853

