3.2x1.6mm SMD CHIP LED LAMP

Part Number: KPTD-3216ZGC

Green



ATTENTION OBSERVE PRECAUTIONS FOR HANDLING ELECTROSTATIC DISCHARGE SENSITIVE DEVICES

Features

- 3.2mmX1.6mm SMT LED, 1.8mm thickness.
- Low power consumption.
- Ideal for backlight and indicator.
- Various colors and lens types available.
- Package: 2000pcs / reel .
- Moisture sensitivity level : level 3.
- RoHS compliant.

Description

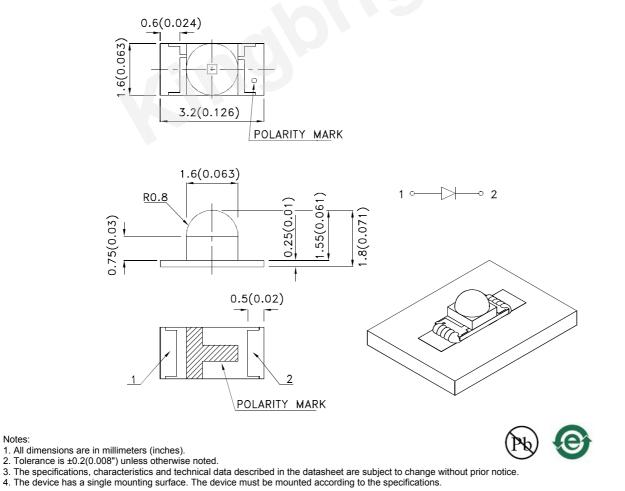
The Green source color devices are made with InGaN on Sapphire Light Emitting Diode.

Static electricity and surge damage the LEDS.

It is recommended to use a wrist band or anti-electrostatic glove when handling the LEDs.

All devices, equipment and machinery must be electrically grounded.

Package Dimensions



SPEC NO: DSAE1246 APPROVED: WYNEC REV NO: V.11B CHECKED: Allen Liu DATE: APR/06/2013 DRAWN: Q.M.Chen PAGE: 1 OF 5 ERP: 1203002332

Selection Guide

Selection Guide					
Part No.	Dice	Lens Type	lv (mcd) [2] @ 20mA		Viewing Angle [1]
			Min.	Тур.	201/2
KPTD-3216ZGC	Green (InGaN)	Water Clear	1300	2300	35°

Notes:

1. θ 1/2 is the angle from optical centerline where the luminous intensity is 1/2 of the optical peak value.

Luminous intensity/ luminous Flux: +/-15%.
Luminous intensity value is traceable to the CIE127-2007 compliant national standards.

Electrical / Optical Characteristics at TA=25°C

Symbol	Parameter	Device	Тур.	Max.	Units	Test Conditions
λpeak	Peak Wavelength	Green	515		nm	I⊧=20mA
λD [1]	Dominant Wavelength	Green	525		nm	I⊧=20mA
Δλ1/2	Spectral Line Half-width	Green	30		nm	I⊧=20mA
С	Capacitance	Green	45		pF	VF=0V;f=1MHz
Vf [2]	Forward Voltage	Green	3.3	4.1	V	I⊧=20mA
lr	Reverse Current	Green		50	uA	VR=5V

Notes:

1.Wavelength: +/-1nm.

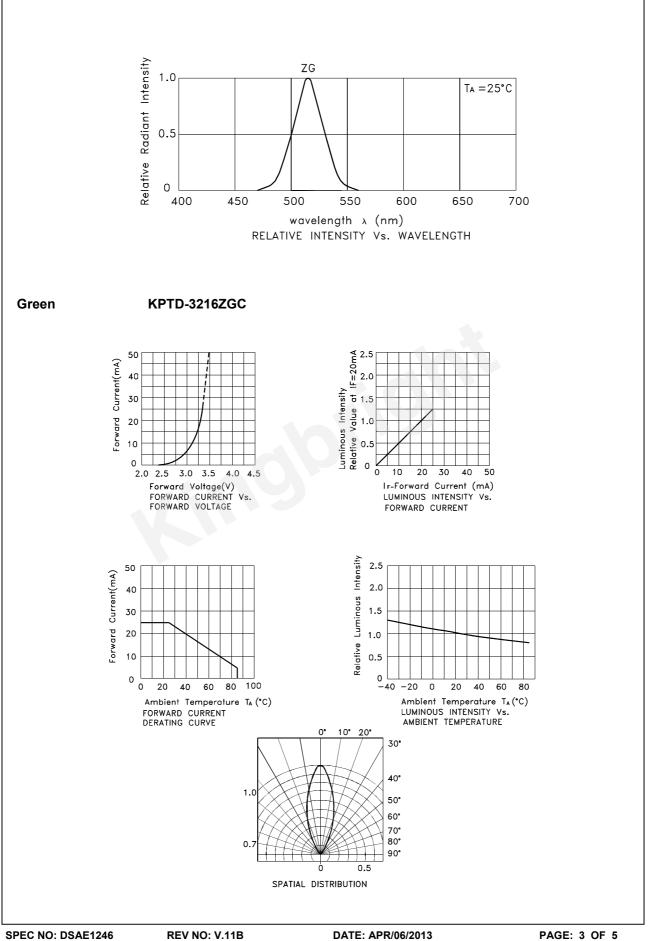
2. Forward Voltage: +/-0.1V.

3. Wavelength value is traceable to the CIE127-2007 compliant national standards.

Absolute Maximum Ratings at TA=25°C

Parameter	Green	Units		
Power dissipation	102.5	mW		
DC Forward Current	25	mA		
Peak Forward Current [1]	150	mA		
Reverse Voltage	5	V		
Operating Temperature	-40°C To +85°C			
Storage Temperature	-40°C To +85°C			

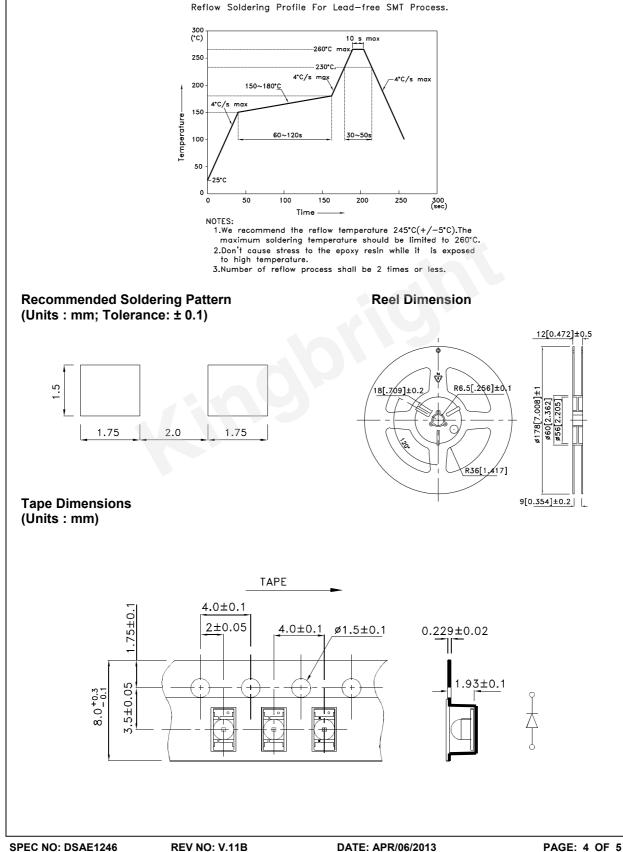
Note: 1. 1/10 Duty Cycle, 0.1ms Pulse Width.



KPTD-3216ZGC

Reflow soldering is recommended and the soldering profile is shown below. Other soldering methods are not recommended as they might cause damage to the product.

Reflow Soldering Profile For Lead-free SMT Process.



DRAWN: Q.M.Chen

