


### **FEATURES**

- A blind rivet is a lowcost two part fastener designed to join two or more pieces of material, whether they're the same or different materials to create a permanent joint
- Can be used where only one side of the application is accessable
- Increased grip range
- Used for multiple applications
- High shear & tensile strength
- Will close panel gap upon setting
- Easy to install

# RS PRO DOME HEAD STRUCTURAL LOCK BLIND RIVET - STEEL/STEEL

RS Stock No.: 2065439, 2065440, 2065441, 2065442





RS Professionally Approved Products bring to you professional quality parts across all product categories. Our product range has been tested by engineers and provides a comparable quality to the leading brands without paying a premium price.

### **Product Description**

A blind rivet is a low-cost permanent fastener designed to join two or more pieces of material, whether they're the same or different materials and where only one side is accessible.

A blind rivet consists of two parts: -

- the rivet body, also referred to as the body or shank
- and within it, the setting device, the mandrel or stem

The materials for each part can be made of different materials to give a variety of combinations.

The dome head is the most common and multifunctional style. The blind rivet can be used in a conventional way of fixing or in multiple materials.

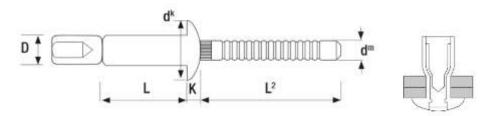
Specifically designed to meet applications where high shear and tensile strengths are required. High clamping properties to assist with moisture and pressure type applications. Used in a multitude of industries such as aerospace, rail, HVAC, white goods, electronics, commercial vehicles and general engineering.



### **General Specifications**

BODY: Steel Zinc&Clr Tri3 MANDREL: Steel Zinc&Clr Tri3 (Grooved)

Nominal Diameter mm (D)	Article Number	Body Length mm (L)	Grip Range Min mm	Grip Range Max mm	Hole Size mm	Flange Diameter mm (d <sub>1</sub> )	Flange Thickness mm (K)	Nom. Mandrel Diameter mm (d <sub></sub> )	Min Mandrel Length mm (L <sub>2</sub> )	Shear Strength N	Tensile Strength N	Mandrel Retention Strength N	Bag Quantity
4.8	2065439	10.5	1.8	6.9	4.9-5.1	10.0	2.2	3.00	- 26.0	5700	4400	445	100
	2065440	14.5	1.8	11.0									100
6.4	2065441	14.5	2.0	9.5	6.6-6.9	13.5	3.0	4.00		10500	8200	1112	100
	2065442	20.5	2.0	15.9									50



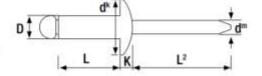


## TECHNICAL DATA

#### HOW TO MEASURE A BLIND RIVET

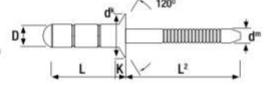
DOME HEAD AND LARGE FLANGE HEAD - the river body length (L) is always reseased from under the head to the end of the body.

- D = body diameter
- L = body length
- d rivet head diameter
- K = rivet head thickness.
- d" = mandrel diameter
- L\*= minimum manded length

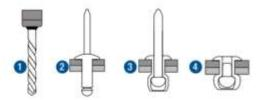


COUNTERSUNK HEAD - the river body length (ii.) is always measured from the top of the head to the end of the body.

- **D** = body diameter
- $\mathbf{L} = \text{body length}$
- de = rivet head diameter
- K = rivet head thickness.
- d" = mandrel dameter
- L2- minimum mandrel length



#### HOW TO INSTALL A BLIND RIVET



- Firstly drill the hole.
- 2 To set a rivet, the rivet is placed into the setting tool and then into a pre-drilled hole. It is fixed by the jaws within the tool pulling the mandrel head into the rivet body, expanding the body and causing it to flare against the reverse (blind) side of the application.
- Sha the head of the mandrel reaches the face of the blind side material, the mandrel will snap at the break point of the mandrel when it has reached is predetermined breaking force.
- A tight joint is formed as the rivet body remains, gripping the material and encapsulating the head of the mandrel within.