# **3M** United States

3M Worldwide : United States : Electronics Manufacturing

- Solutions for Electronic Specialty Markets (ESM)
  - Product Catalog for Electronic Specialty Markets
    - 3M™ Electronic
      Specialty Markets New
      Product Releases
    - 3M™ Abrasives
    - 3M™ Adhesives,
      Cleaners & Compounds
    - 3M™ Breadboards & Test Clips
    - 3M™ Cable & Assemblies
    - 3M™ Copper Interconnects
    - 3M™ Fiber Optics
    - 3M™ Fire Protection
    - 3M™ Heat Shrink
    - 3M™ I dentification Systems
    - 3M™ Occupational Health & Safety Products
    - 3M<sup>™</sup> Protective Bumpers
    - 3M™ Reclosable Fasteners
    - 3M™ Splicing, Terminating & Ducting
    - 3M™ Static Control
    - 3M™ Tapes
    - 3M™ Terminals, Kits &
    - 3M™ Vacuums & Accessories
    - 3M™ Warehousing & Packaging Supplies
    - 3M™ Wire Connectors

Product Catalog for Electronic Specialty Markets > 3M™ Copper Interconnects > Wiremount Sockets > Wiremount Sockets, .100 in x .100 in > 40 Position, .100" x .100" Wiremount Socket >

Printer-friendly format 3M™ .100 in. Wiremount Socket, .100" x .100", 40 Contacts, 3417-7040



.100" x .100" for .050" Pitch Cable, Closed end cover (for end cable termination), Military Polarization (Dual Slot), Plastic Strain Relief, Available options are 3448 Strain Relief, 3435-0 Keying Plug and 3490 Pull Tab, all ordered separately.

## [click to enlarge]

GTIN(UPC/EAN): 0 00 54007 31584 1

3M Id: 80-6100-7918-0

### **Additional Information**

### Learn More . . .

Packaging Data

3M<sup>™</sup> .100 in. WM Skt.,.100"x .100"for .050"pitch cable, TS0718 - Data Sheet (PDF 1.0 MB)

3417-7040, 3D IGES, rev. 01 - 3D Models (ZIP 164.3 K)

3417-7040, 3D Parasolid, rev. 01 - 3D Models (ZIP 150.2 K)

3417-7040, 3D Step, rev. 01 - 3D Models (ZIP 122.4 K)

#### Please Note:

Adobe® Acrobat® Reader is required to view PDF documents.



## Characteristics

China RoHS - Below MCV	Yes
Conductor Accommodation	26 & 28 AWG Solid or Stranded
Connector Cover Style	MetalClip Separate ClosedEnd, NoRecess
Contact Material	Copper Alloy
<b>Contact Termination Area Plating</b>	None
Contact Underplating	100 μ" [2.54 μm] Nickel
Contact Wiping Area Plating	30 μ" [0.76 μm] Gold
Current Rating	1 Ampere
EPC Can View	Contract Only
EU RoHS Compliant	Yes

Insulation Color	Gray		
Insulation Flammability Rating	UL 94V-0		
Insulation Material	Glass Filled Polyester (PBT)		
Insulation Resistance	>1 X 10^9 Ohms @ 500 Vdc		
Interface Grid	.100" x .100"		
Interface Style	Rectangular Socket		
Markings	3M Logo, Part Identification Number and Orientation Triangle		
Non-Operating Temperature	-55 to 105 Degree Celsius		
Number of Contact Rows	2		
Number of Contacts	40		
Pitch	0.100 Inch		
Polarization	Dual Slots		
Primary Trademark Name	3M		
Separable	Yes		
Strain Relief Type	Plastic		
Termination Method	Insulation Displacement		
Termination Style	Multiple Wires		
Withstanding Voltage	1000 Vrms at Sea Level		

©3M 1995-2006 Legal Information Privacy Policy Contact Us About 3M Search 3M 3M Worldwide

# 3M<sup>™</sup> Wiremount Socket

 $.100" \times .100"$  for .050" Pitch Cable (Optional Plastic or Metal Strain Relief)

3000 Series



- Industry standard IDC socket
- Positive locking metal "J" clips provide high cover retention
- Mates with 3M headers, plugs and pin strips for quick connect/disconnect capability
- · Open or closed end covers available
- Accepts flat cable or discrete wire
- Transfer adhesive on covers provides precision alignment between connector and cables resulting in high yield terminations
- Availability of pull tab to facilitate proper unplugging
- Availability of 2 types of strain relief (standard and low profile) to isolate the IDC interface
- Set the standard for MIL spec and IEC standardization
- Availability of Military and Center Bump polarization
- See Regulatory Information Appendix for chemical compliance information

Date Modified: January 10, 2008

TS-0718-B Sheet 1 of 3

# **Physical**

# **Insulation:**

Material: Glass Filled Polyester (PBT)

Flammability: UL 94V-0

Color: Gray

**Contact:** 

Material: Copper Alloy J Clip Material: Stainless Steel

Plating:

Underplating and U-Slot: 100 µ" [ 2.54 µm ] Nickel

Wiping Area: 30 μ" [ 0.76 μm ] Gold

Wire Accommodation: 26 and 28 AWG Solid and Stranded

Marking: 3M Logo, Part Identification Number and Orientation Triangle

# **Electrical**

**Current Rating:** 1A

**Insulation Resistance:**  $> 1 \times 10^{9} \Omega$  at  $500 \, V_{DC}$ **Withstanding Voltage:**  $1000 \, V_{RMS}$  at Sea Level

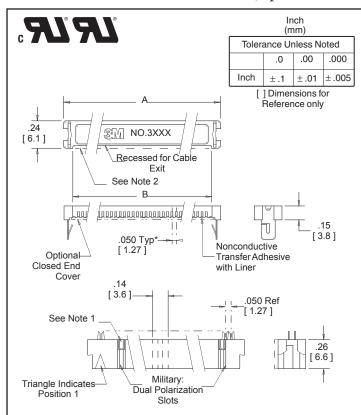
# **Environmental**

**Temperature Rating:** -55°C to +105°C

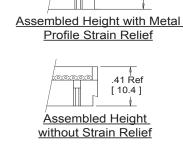
UL File No.: E68080

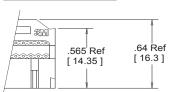
.100" × .100" for .050" Pitch Cable (Optional Plastic or Metal Strain Relief)

3000 Series



Contact Quantity	Dimensions			
	Socket Series	Α	В	
10	3473	0.68 [ 17.3 ]	0.54 [ 13.7 ]	
14	3385	0.88 [ 22.4 ]	0.74 [ 18.8 ]	
16	3452	0.98 [ 24.9 ]	0.84 [ 21.3 ]	
20	3421	1.18 [ 30.0 ]	1.04 [ 26.4 ]	
24	3626	1.38 [ 35.1 ]	1.24 [ 31.5 ]	
26	3399	1.48 [ 37.6 ]	1.34 [ 34.0 ]	
30	3419	1.68 [ 42.7 ]	1.54 [ 39.1 ]	
34	3414	1.88 [ 47.8 ]	1.74 [ 44.2 ]	
36	9436	1.98 [ 50.3 ]	1.84 [ 46.7 ]	
40	3417	2.18 [ 55.4 ]	2.04 [ 51.8 ]	
44	9444	2.38 [ 60.5 ]	2.24 [ 56.9 ]	
50	3425	2.68 [ 68.1 ]	2.54 [ 64.5 ]	
60	3334	3.18 [ 80.8 ]	3.04 [ 77.2 ]	





41 Ref

[ 10.4 ]

54 Ref [13.7]

Assembled Height with Plastic Strain Relief

#### .06 [ 1.5 ] Centerbump (Optional) Position 1 035 [3.6] [ 0.89 ] .24 [6.1] .100 100 Typ [2.54] Position 2

- 1. This polarizing groove is non-existent on 3385 and 3473 Series.
- 2. The optional high cable-profile cover for cable thicker than .040 [ 1.02 ] (does not have cable exit recess).
- 3. The low profile strain relief can be used with the 4600 Series Plug and .1 x .1 Headers with ejector latches. The latches will only function as an ejector.

# **Ordering Information Sockets** XXXX-XX00 RIA (E1 & C1 Apply) Socket Series: See Table for Polarization: 3M Part Number 0 = Military (Dual Slot)6 = Centerbump and Military Cover: 6 = Open End (For Daisy Chaining or Bussing) = Closed End (For End Cable Termination) 8 = Open End for Higher Profile Cables (60 Pos Only) 9 = Closed End for Higher Profile Cables (60 Pos Only)



.100" × .100" for .050" Pitch Cable (Optional Plastic or Metal Strain Relief)

