

DO NOT SCALE FROM THIS PRINT



DESIGNED & DIMENSIONED IN MILLIMETERS (INCHES)

CABLE CALLOUT 179: RG179 CABLE (CCA-179)

> **END 1 CONNECTOR** (SEE TABLE 3, SHEET 2)

OVERALL ASSEMBLY LENGTH (OAL) XXXX (MILLIMETERS) (0100 MIN) (SEE NOTE 8)

END 2 CONNECTOR OR PREPARATION (SEE TABLE 3, SHEET 2)

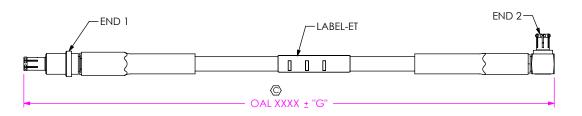
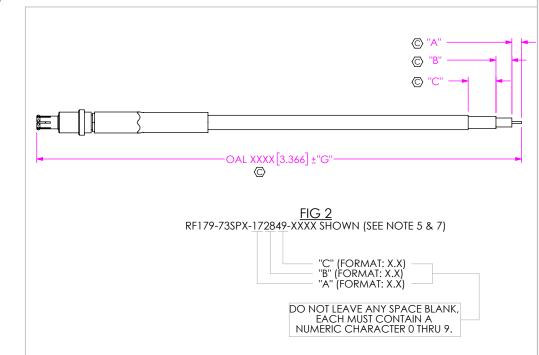


TABLE 2					
OVERALL LENGTH	"G"				
0100-0200 [3.92-7.87]	+3.0 [.12]/-0.0 [.00]				
0200-0500 [7.87-19.69]	+5.0 [.20]/-0.0 [.00]				
0500-1000[19.69-39.37]	+10.0 [.40]/-0.0 [.00]				

FIG 1 RF179-73SPX-73RPX-XXXX SHOWN



NOTES:

- 1. © REPRESENTS A CRITICAL DIMENSION
- ©2. ASSEMBLY TO BE 100% TESTED FOR OPENS, SHORTS & HI-POT TESTED (PER TABLE 3, AC OR DC), THE HI-POT VOLTAGE FOR THE ASSEMBLY SHOULD BE SET TO THE END OPTION WITH THE LOWEST TEST VOLTAGE RATING.
 - 3. AFTER FINAL ELECTRICAL TEST, LABEL EACH CABLE ASSEMBLY WITH 1 LABEL-ET
 - 4. FINISHED ASSEMBLIES TO BE PACKAGED PER PACKAGING STANDARD CO-RF-WI-3040-M. ASSEMBLIES WITH LOCK WASHERS, NUTS, AND GASKETS TO BE SHIPPED KITTED AS ONE ASSEMBLY PER BAG, UNASSEMBLED.
 - 5. DIM "A", "B", AND "C" HAVE A MINIMUM VALUE OF 0.0mm & A MAXIMUM VALUE OF 9.9mm 6. CONNECTORS TO BE ORIENTED ACCORDING TO CO-RF-WI-3048-M.
- 7. FOR STRIPPED AND TINNED OPTION, ONLY THE CENTER CONDUCTOR IS TINNED
- 8. CABLE LENGTHS LONGER THAN 1000 MILLIMETERS ARE NOT SUPPORTED BY S.I. TEST DATA.

UNLESS OTHERWISE SPECIFIED, DIMENSIONS ARE IN MILLIMETERS [INCHES]. TOLERANCES ARE:

DECIMALS ANGLES .X: ±0.3 [.01] .XX: ±0.13 [.005] .XXX: ±0.051 [.0020]

D4SPX SHELL: ZINC

THIS DOCUMENT CONTAINS CONFIDENTIAL AND PROPRIETARY INFORMATION AND ALL DESIGN, MANUFACTURING, REPRODUCTION, USE, PATENT RIGHTS AND SALES RIGHTS ARE EXPRESSLY RESERVED BY SAMTEC, INC. THIS DOCUMENT SHALL NOT BE DISCLOSED, IN WHOLE OR PART, TO ANY UNAUTHORIZED PERSON OR ENTITY NOR REPRODUCED, TRANSFERRED OR INCORPORATED IN ANY OTHER PROJECT IN ANY MANNER WITHOUT THE EXPRESS WRITTEN CONSENT OF SAMTEC INC

SHEET SCALE: 2:1

PROPRIETARY NOTE

DO NOT SCALE DRAWING SHELLS, CONTACTS, FERRULES: BRASS DIELECTRIC: PTFE GASKETS: SILICONE

520 PARK EAST BLVD, NEW ALBANY, IN 47150 PHONE: 812-944-6733 FAX: 812-948-5047 e-Mail info@SAMTEC.com

DESCRIPTION

RF179 CABLE ASSEMBLY

DWG. NO.

BY: B. RAY

1-30-2007

SHEET 1 OF 10

	TABLE 1						
END OPTION	SUBTRACTOR	STF	STRIP DIMENSIONS				
	"Υ"	"A"	"D"	"E"	"DC"	"AC"	
-74BJ3 -74BJ2	13.4 [0.53]	4.6 [0.18]	8.2 [0.32]	17.9 [0.70]	1000	1200	
-74SP3 -D4SP3	10.3 [0.41]	3.2 [0.13]	5.4 [0.21]	12.1 [0.48]	1000	1200	
-78SP4 -78SP6 -78SP8	15.7 [0.62]	2.6 [0.10]	5.0 [0.20]	12.3 [0.48]	1000	250	
-72RP1 -72RP2	2.0 [0.08]	1.0 [0.04]	3.1 [0.12]	7.9 [0.31]	1000	500	
-72SP1 -72SP2	7.3 [0.29]	2.0 [0.08]	3.3 [0.13]	8.6 [0.34]	1000	500	
-73SJ4 -73SJ1	4.7 [0.19]	1.7 [0.07]	4.5 [0.18]	9.4 [0.37]	1000	250	
-73RP4 -73RP1	1.7 [0.07]	1.7 [0.07]	3.0 [0.12]	8.0 [0.31]	1000	250	
-73SP4 -73SP1	5.5 [0.22]	1.7 [0.07]	4.5 [0.18]	9.4 [0.37]	1000	250	
-77RP1 -77RP2	2.9 [0.11]	1.9 [0.07]	4.9 [0.19]	10.1 [0.40]	1000	1000	
-77SP1 -77SP2	7.5 [0.30]	2.0 [0.08]	4.2 [0.17]	9.5 [0.37]	1000	1000	
*-SING *-XXXXXX	0.0 [0.00]	- "A"	- "A"+"B"	- "A"+"B"+"C"	1000	N/A N/A	
* - END 2				7.0.0	1000	111/7	

	-/	····	0.0	[0.00]
*	=	END 2	OPTIO	N ONLY

TABLE 3							
END OPTION	SERIES	GENDER	CONFIGURATION	PLATING		FIGURE	
				CENTER CONTACT	OUTER CONTACT	OTHER COMPONENTS	
-74BJ3	75 Ohm BNC	JACK	STRAIGHT BULKHEAD	10u" GOLD	100u" NICKEL	100u" NICKEL	SHT 3, FIG 3
-74BJ2	75 Ohm BNC	JACK	STRAIGHT BULKHEAD	30u" GOLD	100u" NICKEL	100u" NICKEL	3111 3, 1 10 3
-74SP3	75 Ohm BNC	PLUG	STRAIGHT	10u" GOLD	100u" NICKEL	100u" NICKEL	SHT 3, FIG 4
-D4SP3	75 Ohm BNC	PLUG	STRAIGHT DIE CAST	10u" GOLD	100u" NICKEL	100u" NICKEL	3111 3, 110 2
-78SP4	75 Ohm DIN 1.0 / 2.3	PLUG	STRAIGHT	10u" GOLD	3u" GOLD	100u" NICKEL	
-78SP6	75 Ohm DIN 1.0 / 2.3	PLUG	STRAIGHT	30u" GOLD	30u" GOLD	100u" NICKEL	SHT 4, FIG 5
-78SP8	75 Ohm DIN 1.0 / 2.3	PLUG	STRAIGHT	30u" GOLD	3u" GOLD	100u" NICKEL	
-72RP1	75 Ohm MCX	PLUG	RIGHT ANGLE	30u" GOLD	3u" GOLD	3u" GOLD	SHT 4, FIG 6
-72RP2	75 Ohm MCX	PLUG	RIGHT ANGLE	30u" GOLD	3u" GOLD	100u" NICKEL	0111 4, 110 0
-72SP1	75 Ohm MCX	PLUG	STRAIGHT	30u" GOLD	3u" GOLD	3u" GOLD	SHT 5, FIG 7
-72SP2	75 Ohm MCX	PLUG	STRAIGHT	30u" GOLD	3u" GOLD	100u" NICKEL	0111 0, 110 1
-73SJ4	75 Ohm MMCX	JACK	STRAIGHT	10u" GOLD	3u" GOLD	100u" NICKEL	SHT 6, FIG 1
-73SJ1	75 Ohm MMCX	JACK	STRAIGHT	30u" GOLD	3u" GOLD	3u" GOLD	0111 0, 110 1
-73RP4	75 Ohm MMCX	PLUG	RIGHT ANGLE	10u" GOLD	3u" GOLD	100u" NICKEL	SHT 7, FIG 1
-73RP1	75 Ohm MMCX	PLUG	RIGHT ANGLE	30u" GOLD	3u" GOLD	3u" GOLD	0111 7,110 1
-73SP4	75 Ohm MMCX	PLUG	STRAIGHT	10u" GOLD	3u" GOLD	100u" NICKEL	SHT 7, FIG 1
-73SP1	75 Ohm MMCX	PLUG	STRAIGHT	30u" GOLD	3u" GOLD	3u" GOLD	0111 7,110 1
-77RP1	75 Ohm SMB	PLUG	RIGHT ANGLE	30u" GOLD	3u" GOLD	3u" GOLD	SHT 8, FIG 1
-77RP2	75 Ohm SMB	PLUG	RIGHT ANGLE	30u" GOLD	3u" GOLD	100u" NICKEL	0,110,1101
-77SP1	75 Ohm SMB	PLUG	STRAIGHT	30u" GOLD	3u" GOLD	3u" GOLD	SHT 8, FIG 1
-77SP2	75 Ohm SMB	PLUG	STRAIGHT	30u" GOLD	3u" GOLD	100u" NICKEL	5111 0, 110 1
*-SING	SINGLE ENDED	-	-	-	-	-	-
*-XXXXXX	STRIPPED & TINNED OPTION ONLY	-	-	-	-	-	SHT 1, FIG 2

⁼ END 2 OPTION ONLY

THIS DOCUMENT CONTAINS CONFIDENTIAL AND PROPRIETARY INFORMATION AND ALL DESIGN, MANUFACTURING, REPRODUCTION, USE, PATENT RIGHTS AND SALES RIGHTS ARE EXPRESSLY RESERVED BY SAMTEC, INC. THIS DOCUMENT SHALL NOT BE DISCLOSED, IN WHOLE OR PART, TO ANY UNAUTHORIZED PERSON OR ENTITY NOR REPRODUCED, TRANSFERRED OR INCORPORATE IN MAY OTHER PROJECT IN ANY MANNER WITHOUT THE EXPRESS WRITTEN CONSENT OF SAMTEC, INC.

DO NOT SCALE DRAWING

SHEET SCALE: 2:1

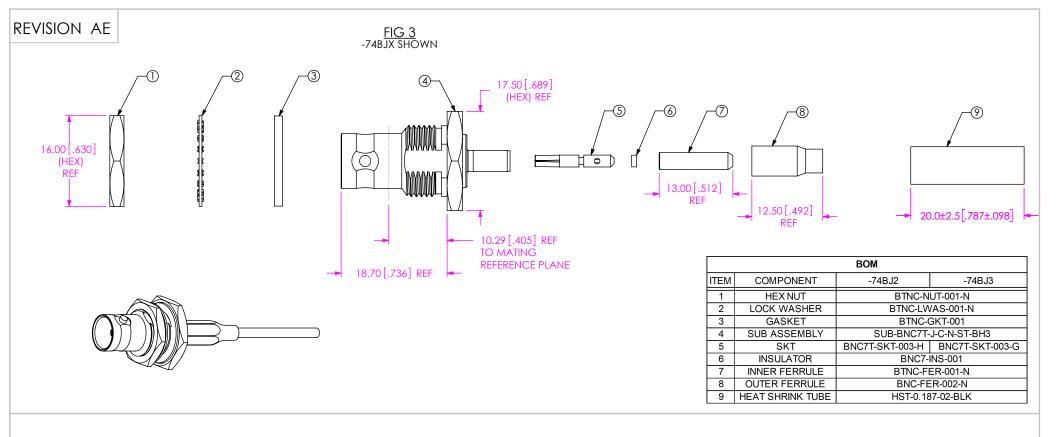


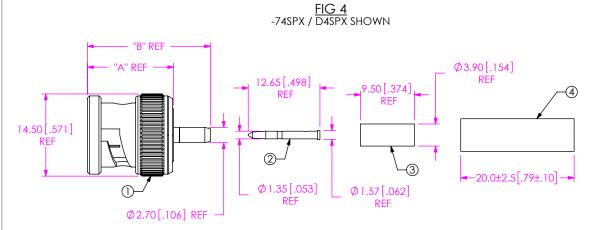
520 PARK EAST BLVD, NEW ALBANY, IN 47150 PHONE: 812-944-6733 FAX: 812-948-5047 e-Mail info@SAMTEC.com code 55322

DESCRIPTION:

RF179 CABLE ASSEMBLY

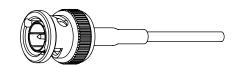
RF179-XXXXX-XXXXXXXXXXXX BY: B. RAY 1-30-2007 SHEET 2 OF 10





	BOM 1						
ITEM COMPONENT		-74SP3 / D4SP3					
1	SUB ASSEMBLY	SUB-BNC7T-P-C-N-ST-CA3X (SEE BOM 2)					
2	PIN	BNC7T-P-C-G-ST-CA3-PIN					
3	FERRULE	SMA-FER-001-N					
4	HEAT SHRINK TUBE	HST-0.187-02-BLK					

	BOM 2		
OPTION	SUB ASSEMBLY	"A"	"B"
-74SP3	SUB-BNC7T-P-C-N-ST-CA3	15.20 [0.598]	21.70 [0.854]
-D4SP3	SUB-BNC7T-P-C-N-ST-CA3D	15.12 [0.595]	21.62 [0.851]



THIS DOCUMENT CONTAINS CONFIDENTIAL AND PROPRIETARY INFORMATION AND ALL DESIGN, MANUFACTURING, REPRODUCTION, USE, PATENT RIGHTS AND SALES RIGHTS ARE EXPRESSLY RESERVED BY SAMMED, INC. THIS DOCUMENT SHALL NOT BE DISCLOSED, IN WHOLE OR PART, TO ANY UNAUTHORIZED PRESON OR ENTITY NOR PROPRODUCED, TRANSFERRED OR INCORPORATED IN ANY

PROPRIETARY NOTE

REPRODUCED, TRANSFERRED OR INCORPORATED IN ANY OTHER PROJECT IN ANY MANNER WITHOUT THE EXPRESS WRITTEN CONSENT OF SAMTEC, INC.

DO NOT SCALE DRAWING

SHEET SCALE: 3:2



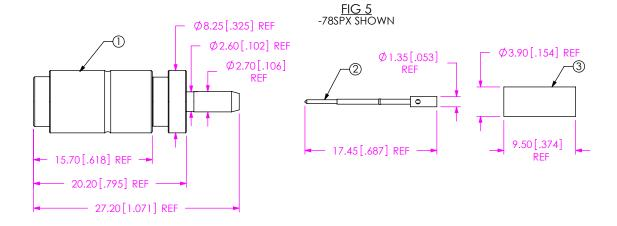
520 PARK EAST BLVD, NEW ALBANY, IN 47150 PHONE: 812-944-6733 FAX: 812-948-5047 e-Mail info@SAMTEC.com code 55322

DESCRIPTION:

RF179 CABLE ASSEMBLY

: 3:2 DWG

REVISION AE

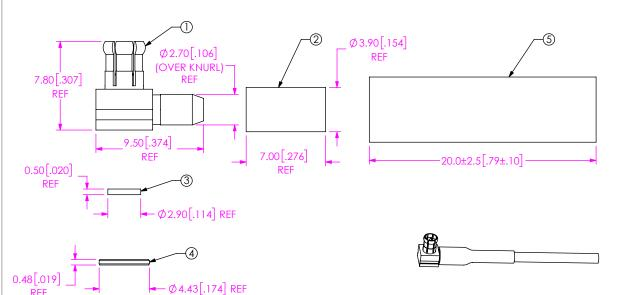


20.0±2.5[.79±.10]	
20.0±2.5[./9±.10]	

	вом						
ITEM	COMPONENT	-78SP4	-78SP6	-78SP8			
1	SUB ASSEMBLY	SUB-DIN7A-PP-C-FN-ST-CA3	SUB-DIN7A-PP-C-HN-ST-CA3	SUB-DIN7A-PP-C-FN-ST-CA3			
2	PIN	DIN7A-P-C-G-ST-CA3-PIN	DIN7A-P-C-H-ST-CA3-PIN DIN7A-P-C-H-ST-CA3-PIN				
3	FERRULE	SMA-FER-001-N					
4	HEAT SHRINK TUBE	HST-0.187-02-BLK					



<u>FIG 6</u> -72RPX SHOWN



	вом						
ITEM	COMPONENT	-72RP1	-72RP2				
1	SUB ASSEMBLY	SUB-MCX7-P-C-H-RA-CA3	SUB-MCX7-P-C-HN-RA-CA3				
2	FERRULE	MCX-FER-001-F	MCX-FER-001-N				
3	INSULATOR	MCX-INS-001					
4	CAP	MCX-CAP-001-F	MCX-CAP-001-N				
5	HEAT SHRINK TUBE	HST-0.187-02-BLK					

PROPRIETARY NOTE

THIS DOCUMENT CONTAINS CONFIDENTIAL AND PROPRIETARY INFORMATION AND ALL DESIGN. MANUFACTURING, REPRODUCTION, USE, PATENT RIGHTS AND SALES RIGHTS ARE EXPRESSLY RESERVED BY SAMTEC, INC. THIS DOCUMENT SHALL NOT BE DISCLOSED, IN WHOLE OR PART, TO ANY UNAUTHORIZED PERSON OR ENTITY NOR REPRODUCED, TRANSFERRED OR INCORPORATED IN ANY OTHER PROJECT IN ANY MANNER WITHOUT THE EXPRESS WRITTEN CONSENT OF SAMTEC, INC.

DO NOT SCALE DRAWING

SHEET SCALE: 3:1



520 PARK EAST BLVD, NEW ALBANY, IN 47150 PHONE: 812-944-6733 FAX: 812-948-5047 e-Mail info@SAMTEC.com code 55322

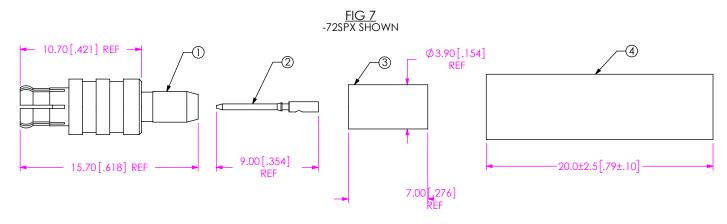
DESCRIPTION:

RF179 CABLE ASSEMBLY

BY: B. RAY 1-30-2007 SHEET 4 OF 10

c:\enterprisevault\DWG\MISC\MKTG\RF179-XXXXX-XXXXXXXXXXXX-MKT.SLDDRW





	вом					
ITEM	COMPONENT	-72SP1	-72SP2			
1	SUB ASSEMBLY	SUB-MCX7-P-C-F-ST-CA3	SUB-MCX7-P-C-FN-ST-CA3			
2	PIN	MCX7-P-C-H-ST-CA3-PIN				
3	OUTER FERRULE	MCX-FER-001-F	MCX-FER-001-N			
4	HEAT SHRINK TUBE	HST-0.187-02-BLK				

c:\enterprisevault\DWG\MISC\MKTG\RF179-XXXXXX-XXXXXX-XXXXX-MKT.SLDDRW

PROPRIETARY NOTE THIS DOCUMENT CONTAINS CONFIDENTIAL AND

PROPRIETARY INFORMATION AND ALL DESIGN, PROPRETART INFORMATION AND ALL DESIGN,
MANUFACTURING, REPRODUCTION, USE, PATENT RIGHTS
AND SALES RIGHTS ARE EXPRESSLY RESERVED BY SAMTEC,
INC. THIS DOCUMENT SHALL NOT BE DISCLOSED, IN WHOLE
OF PART, TO AN UNAUTHORIZED PERSON OR ENTITY NOR
REPRODUCED, TRANSFERRED OR INCORPORATED IN ANY OTHER PROJECT IN ANY MANNER WITHOUT THE EXPRESS WRITTEN CONSENT OF SAMTEC, INC.

DO NOT SCALE DRAWING

SHEET SCALE: 3:1



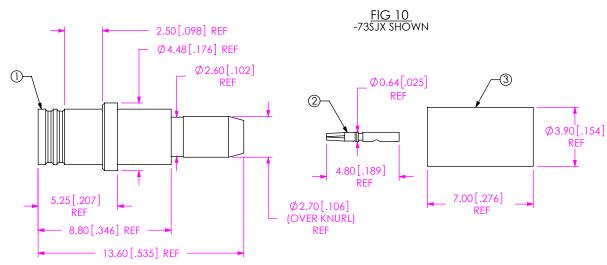
PHONE: 812-944-6733 FAX: 812-948-5047 e-Mail info@SAMTEC.com code 55322

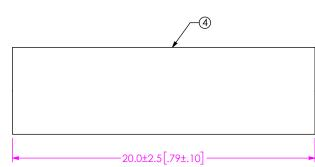
DESCRIPTION:

RF179 CABLE ASSEMBLY

BY: B. RAY 1-30-2007 SHEET 5 OF 10







	вом						
ITEM	COMPONENT	-73SJ1	-73SJ4				
1	SUB ASSEMBLY	SUB-GRF7V-J-C-FF-ST-CA3	SUB-GRF7V-J-C-FN-ST-CA3				
2	SOCKET	GRF7-J-C-H-ST-SKT	GRF7-J-C-G-ST-SKT				
3	FERRULE	MCX-FER-001-F	MCX-FER-001-N				
4	HEAT SHRINK TUBE	HST-0.187-02-BLK					

* PROPRIETARY NOTE

THIS DOCUMENT CONTAINS CONFIDENTIAL AND PROPRETERY INFORMATION AND ALL DESIGN, MANUFACTURING, REPRODUCTION, USE, PATENT RIGHTS AND SALES RIGHTS ARE EXPRESSLY RESERVED BY SAMITEC, INC. THIS DOCUMENT SHALL NOT BE DISCLOSED, IN WHOLE OR PART, TO ANY UNAUTHORIZED PERSON OR ENTITY NOR REPRODUCED, TRANSFERRED OR INCORPORATE IN ANY OTHER PROJECT IN ANY MANNER WITHOUT THE EXPRESS WRITTEN CONSENT OF SAMITEC, IN

DO NOT SCALE DRAWING

SHEET SCALE: 4:1



520 PARK EAST BLVD, NEW ALBANY, IN 47150 PHONE: 812-944-6733 FAX: 812-948-5047 e-Mail info@SAMTEC.com code 55322

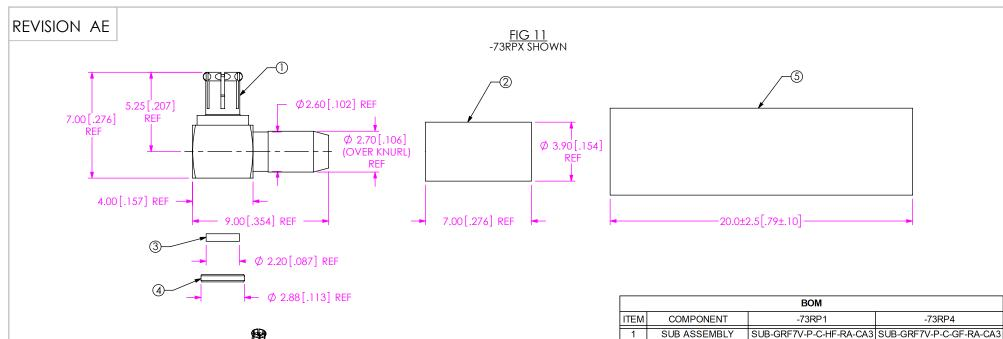
DESCRIPTION:

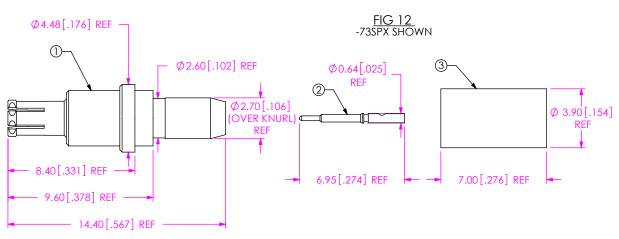
BY: B. RAY

RF179 CABLE ASSEMBLY

RF179-XXXXX-XXXXXXXXXXXXXXX

1-30-2007 SHEET 6 OF 10





	ВОМ						
ITEM	COMPONENT	-73SP1	-73SP4				
1	SUB ASSEMBLY	SUB-GRF7-P-C-FF-ST-CA3	SUB-GRF7-P-C-FN-ST-CA3				
2	PIN	GRF7-P-C-H-ST-PIN	GRF7-P-C-G-ST-PIN				
3	FERRULE	MCX-FER-001-F	MCX-FER-001-N				
4	HEAT SHRINK TUBE	HST-0.187-02-BLK					



c:\enterprisevault\DWG\MISC\MKTG\RF179-XXXXX-XXXXXXXXXX-MKT.SLDDRW

PROPRIETARY NOTE THIS DOCUMENT CONTAINS CONFIDENTIAL AND PROPRIETARY INFORMATION AND ALL DESIGN, MANUFACTURING, REPRODUCTION, USE, PATENT RIGHTS AND SALES RIGHTS ARE EXPRESSLY RESERVED BY SAMTED INC. THIS DOCUMENT SHALL NOT BE DISCLOSED, IN WHOLE OR PART, TO ANY UNAUTHORIZED PERSON OR ENTITY NOR REPRODUCED, TRANSFERRED OR INCORPORATED IN ANY OTHER PROJECT IN ANY MANNER WITHOUT THE EXPRESS WRITTEN CONSENT OF SAMTEC, INC.

2

3

4

FERRULE

INSULATOR

CAP 5 HEAT SHRINK TUBE

DO NOT SCALE DRAWING

SHEET SCALE: 5:1



520 PARK EAST BLVD, NEW ALBANY, IN 47150 PHONE: 812-944-6733 FAX: 812-948-5047 e-Mail info@SAMTEC.com code 55322

DESCRIPTION:

MCX-FER-001-F

MMCX-CAP-001-F

MMCX-INS-001

HST-0.187-02-BLK

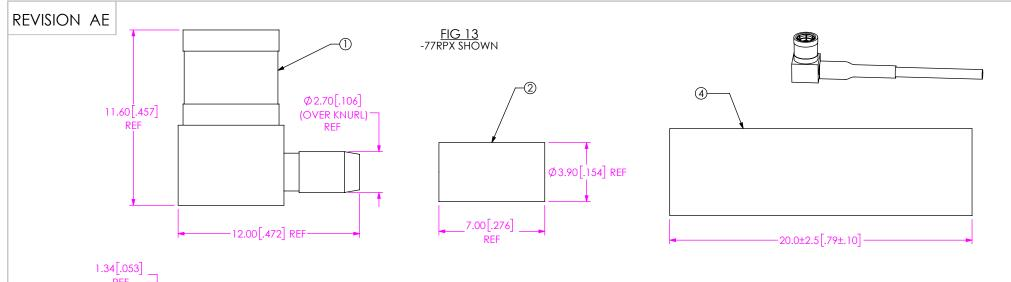
RF179 CABLE ASSEMBLY

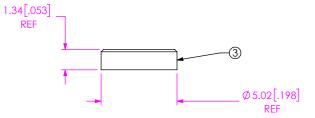
BY: B. RAY

1-30-2007 SHEET 7 OF 10

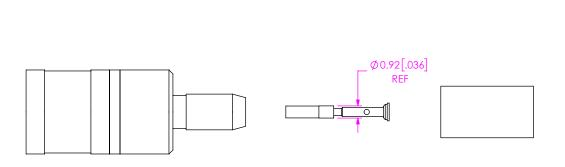
MCX-FER-001-N

MMCX-CAP-001-N



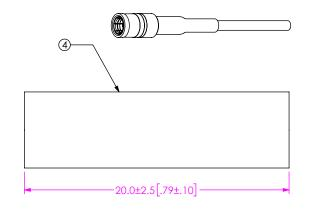


вом					
ITEM	COMPONENT	-77RP1	-77RP2		
1	SUB ASSEMBLY	SUB-SMB7H-P-C-H-RA-CA3	SUB-SMB7H-P-C-HN-RA-CA3		
2	FERRULE	MCX-FER-001-F	MCX-FER-001-N		
3	CAP	SMB7-CAP-001-F	SMB7-CAP-001-N		
4	HEAT SHRINK TUBE	HST-0.187-02-BLK			



<u>FIG 14</u> -77SPX SHOWN

ВОМ					
ITEM	COMPONENT	-77SP2	-77SP1		
1	SUB ASSEMBLY	SUB-SMB7H-P-C-FN-ST-CA3	SUB-SMB7H-P-C-F-ST-CA3		
2	SOCKET	SMB7H-P-C-H-ST-CA3-SKT			
3	FERRULE	MCX-FER-001-N	MCX-FER-001-F		
4	HEAT SHRINK TUBE	HST-0.187-02-BLK			



PROPRIETARY NOTE THIS DOCUMENT CONTAINS CONFIDENTIAL AND PROPRIETARY INFORMATION AND ALL DESIGN, MANUFACTURING, REPRODUCTION, USE, PATENT RIGHTS AND SALES RIGHTS ARE EXPRESSLY RESERVED BY SAMTEC, INC. THIS DOCUMENT SHALL NOT BE DISCLOSED, IN WHOLE OR PART, TO ANY UNAUTHORIZED PERSON OR ENTITY NOR REPRODUCED, TRANSFERRED OR INCORPORATED IN ANY OTHER PROJECT IN ANY MANNER WITHOUT THE EXPRESS WRITTEN CONSENT OF SAMTEC, INC.

DO NOT SCALE DRAWING

SHEET SCALE: 4:1

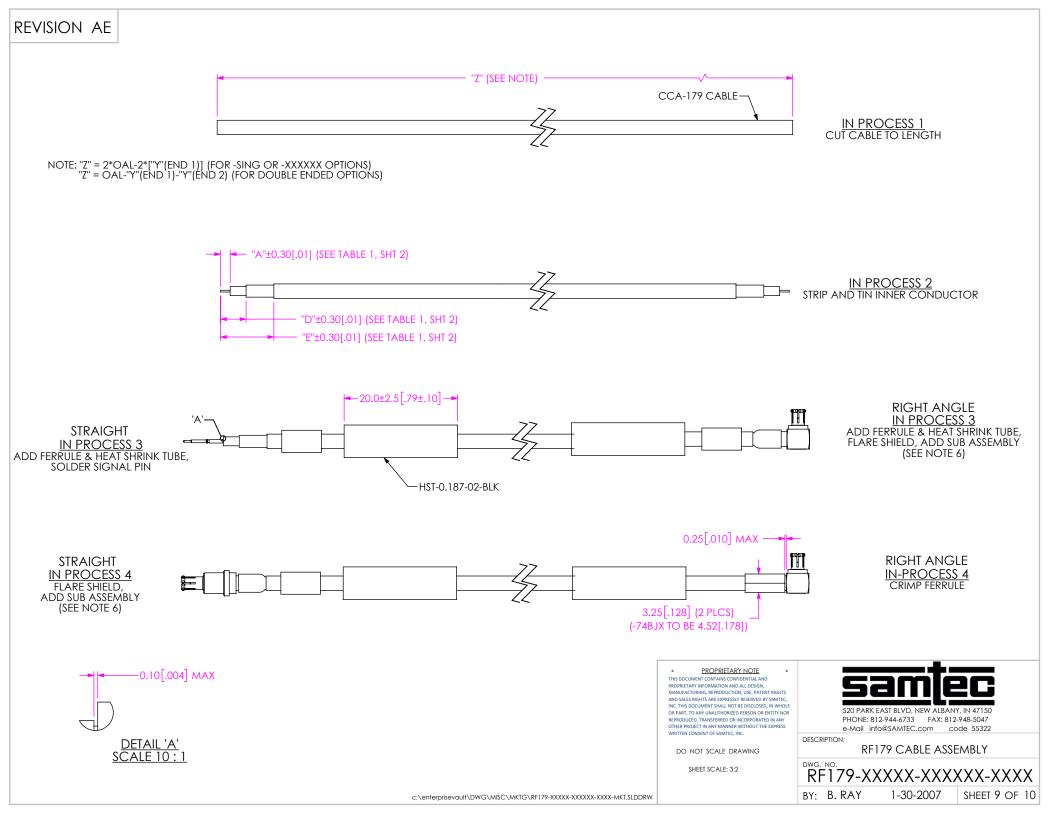


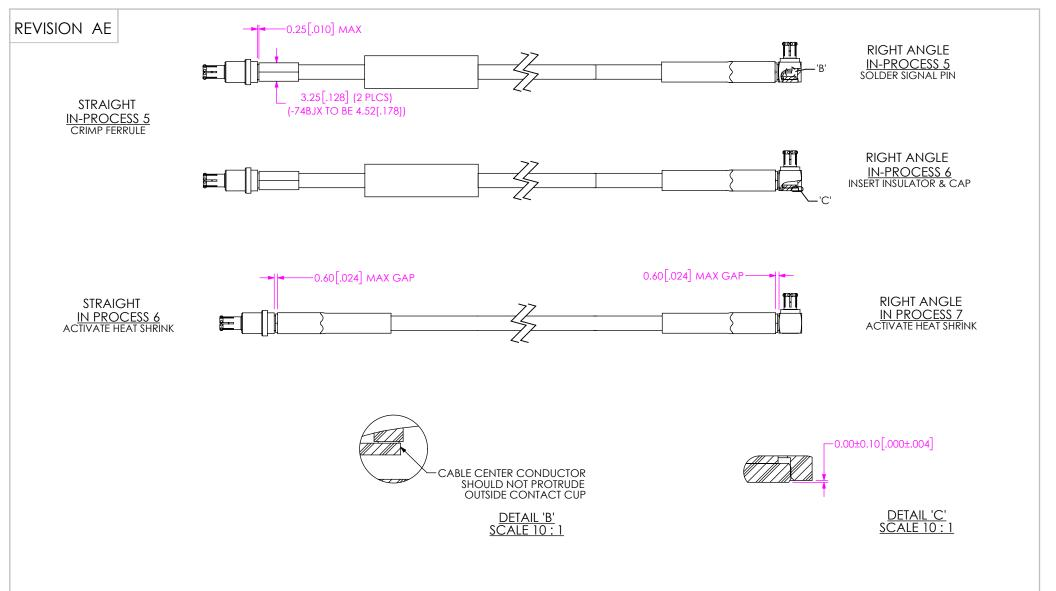
520 PARK EAST BLVD, NEW ALBANY, IN 47150 PHONE: 812-944-6733 FAX: 812-948-5047 e-Mail info@SAMTEC.com code 55322

DESCRIPTION:

RF179 CABLE ASSEMBLY

RF179-XXXXX-XXXXXX-XXXX BY: B. RAY 1-30-2007 SHEET 8 OF 10





PROPRIETARY NOTE

THIS DOCUMENT CONTAINS CONFIDENTIAL AND PROPRIETARY INFORMATION AND ALL DESIGN, MANUFACTURING, REPRODUCTION, U.S., PATENT RIGHTS AND SAISS RIGHTS ARE EXPRESSLY RESERVED BY SAMITEC, INC. THIS DOCUMENT SHALL NOT BE DECOUGH, IN WHOSE OF RAIT, TO ANY UNAUTHORIZED PEISON OR ENTITY ON PREPRODUCED, TRANSFERRED OR IN CORPORATED IN ANY OTHER PROJECT IN ANY MANUFAC WITHOUT THE EXPRESS WRITTEN COSMOTO FO SAMITEC, INC.

DO NOT SCALE DRAWING

SHEET SCALE: 3:2



520 PARK EAST BLVD, NEW ALBANY, IN 47150 PHONE: 812-944-6733 FAX: 812-948-5047 e-Mail info@SAMTEC.com code 55322

DESCRIPTION:

RF179 CABLE ASSEMBLY

PY: B. RAY 1-30-2007 SHEET 100F 10