### **TEH100** Series

# 100 Watt Thick Film Power Resistors for High Frequency and Pulse Loading Applications



Ohmite offers the totally encapsulated and insulated TO-247 package for low ohmic value and non-inductive design for high-frequency and pulsing applications. Ideal use is for power supplies. This series is rated at 100 Watts mounted to a heat sink.

RoHS

#### FEATURES

- 100 Watt power rating at 25°C case temperature
- Non-inductive performance
- Low thermal resistance
- RoHS compliant design
- TO-247 package configuration
- Single screw mounting simplifies attach-ment to the heat sink
- A totally molded housing for environmental protection
- Non-Inductive design
- Resistor package totally insulated from heat sink

#### CHARACTERISTICS

Resistor	thick film on alumina	
Case	high temperature plastic	
Lead Material	Tinned Copper	
Installation, max. Torque	0.9 Nm using an M3 screw and a compression washer	
Derating	linear, 100% at 25°C to 0% at 175°C	
Resistance range	$0.05\Omega$ to $1M\Omega$ , other values on request	
Resistance tol.	±1%, ±2%, ±5%, ±10%	
Max. working voltage	350V	
Temperature Coefficient	3R to 10R: 100ppm/°C 1R to 2R99: 250ppm/°C Below 1R: 500-1000+ppm/°C (Contact factory for exact values below 1R)	
Insulation Resistance	10GΩ min.	
Dielectric Strength	1,800 VAC	

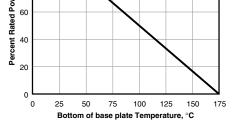
1	ACTERISTICS					
	Test	Conditions Of Test	Performance			
	Load life	MIL-R-39009D 4.8.13 , 2,000 hours at rated power	$\Delta R \leq \pm (1.0\% + 0.0005 \Omega)$			
-	Moisture resis- tance	-10°C - +65°C, RH>90%, cycle 240 h	$\Delta R \le \pm (0.50\% + 0.0005\Omega)$			
-	Short time overload	1.5 times rated power and V(DC) ≤1.5Vmax for 5 seconds	$\Delta R \le \pm (0.50\% + 0.0005\Omega)$			
	Thermal shock	GJB360A-96 method 107, Cond. F	$\Delta R \le \pm (0.50\% + 0.0005\Omega)$			
	Dielectric strength	GJB360A-96 method 301, (1,800V AC, 60s)	$\Delta R \le \pm (0.15\% + 0.0005\Omega)$			
-	Terminal strength	GJB360A-96 method 211, Cond. A (Pull Test) 2.4N	$\Delta R \le \pm (0.20\% + 0.0005 \Omega)$			
-	High frequency vibration	GJB360A-96 method 204, Cond. D	$\Delta R \le \pm (0.40\% + 0.0005\Omega)$			

#### Derating

100



Maximum base plate temperature of the resistor must be monitored and kept within specified limits to establish the power rating. Best technique is to attach a thermocouple to the side of the base plate of the resistor. Temperature of plastic housing or heat sink cannot be used to establish rating of the resistor.



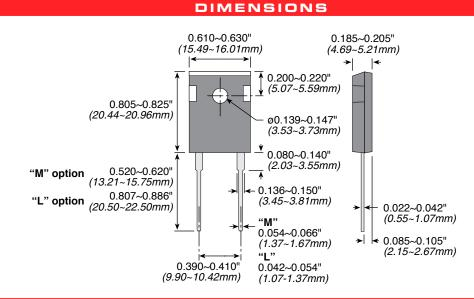
Derating (thermal resistance): 0.666W/°K (1.5K/W). Without a heatsink, when in free air at 25°C, the TEH100 is rated for 3.5W. Derating for temp. above 25°C is 0.0234W/°K.

Graphed value is only valid when using a thermal conduction to the heatsink Rthcs<0.025°K/W. This value can be reached by using thermal transfer compound with a heat conductivity of 1W/mK. The flatness of the cooling plate must be better than 0.05mm overall. The roughness of the surface should not exceed 6.4 $\mu$ m. The case temperature is to be used for the definition of the applied power limit. The case temperature measurement must be made with a thermocouple contacting the center of the component mounted on the designed heat sink. Thermal grease should be applied properly


## **TEH100** Series

### 100 Watt Thick Film Power Resistors for High Frequency and Pulse Loading Applications

(in./mm)



#### ORDERING INFORMATION



#### Standard part numbers

Ohms	5% tolerance	1% tolerance
0.05 0.075 0.1 0.2 0.5	TEH100MR050JE TEH100MR075JE TEH100MR100JE TEH100MR200JE TEH100MR500JE	
1 2 2.5 3 5	TEH100M1R00JE TEH100M2R00JE TEH100M2R50JE TEH100M3R00JE TEH100M5R00JE	TEH100M1R00FE TEH100M2R00FE TEH100M2R50FE TEH100M3R00FE TEH100M5R00FE
7.5 10 15 20 25	TEH100M7R50JE TEH100M10R0JE TEH100M15R0JE TEH100M20R0JE TEH100M25R0JE	TEH100M7R50FE TEH100M10R0FE TEH100M15R0FE TEH100M20R0FE TEH100M25R0FE
50 100 270 470 750	TEH100M50R0JE TEH100M100RJE TEH100M270RJE TEH100M470RJE TEH100M750RJE	TEH100M50R0FE TEH100M100RFE
1K 5K 7.5K	TEH100M1K00JE TEH100M5K00JE TEH100M7K50JE	



155