


## **STSPIN**

# **Motor Drivers**



**Selection guide** 



ST, a pioneer in the field of motor and motion control, offers a wide selection of ICs to best match an application spectrum covering a wide range of power ratings and motor types, as well as varied system partitioning.

**STSPIN motor drivers** embed all the functions needed to drive motors efficiently and with the highest accuracy, and include an advanced motion profile generator to relieve the host microcontroller, while ensuring robustness and reliability thanks to a comprehensive set of protection and diagnostic features.

Particularly noteworthy are the **adaptive current decay control** scheme used in many of the STSPIN motor driver ICs as well as the innovative **voltage mode driving used** in micro-stepping motor drivers that provides enhanced torque control accuracy and thus motion smoothness.

Our line-up of STSPIN motor control ICs has been developed with the objectives of modularity, scalability and robustness to provide designers a wide choice of solutions to fit different requirements and system architectures.

All products have comprehensive built-in protection and diagnostic schemes to help attain the level of long term reliability and robustness requested to cope with harsh factory automation environments.

#### **MAIN APPLICATIONS:**

- Industrial, robotics
- Textile, sewing and pick and place machines
- Stage lighting
- Printers, 3D printers
- Point-of-sale, ATM and vending machines
- Medical equipment
- Security and surveillance
- Drones

Available in a wide selection of space-saving, thermally-optimized packages, you are sure to find a device in our STSPIN line-up that addresses your motor or motion control system requirements.

#### Stepper motor drivers



Scalable and robust portfolio featuring accurate positioning and smooth motion profile with up to 256 micro-steps per step

#### **Brushed DC motor drivers**



Simple, reliable and cost-effective solution to drive one or more brushed DC motors over a wide current and voltage range

#### **Brushless DC motor drivers**



Extensive diagnostics and fully-protected to reduce the number of external components, cost and complexity

### Stepper motor drivers and controllers

				Supply voltage (V)		Output	Operating t	emperature
Part number	Package	General description R		Min.	Max.	Current-Max (A) RMS max	Min. (°C)	Max. (°C)
PoweStep01	VFQFPN 11x14x1	System-in-package integrating microstepping controller and 10 A power MOSFETs	0.016	7.5	85	10		
STSPIN220	VFQFPN 16 3x3x1.0	Low Voltage Motor driver with up to 256 microsteps and embedded PWM current control	0.2	1.8	10	1.3		
L6474	HTSS0P28; PowerS0 36	Motor driver up to 16 microsteps with SPI and advanced current control					-40	
L6472	HTSS0P28; PowerS0 36	Full features motor driver up to 128 microsteps with SPI			45	3		
L6470	11330F20, F0We130 30	motion engine and advanced current control	0.3	8				150
L6208	PDIP24, PowerS0 36, S024	Stepper motor driver with embedded current control			52	2.8		
L6208Q	VFQFPN 48 7x7x1.0	Stepper motor univer with embedded current control						
STSPIN820	TFQFPN 4x4x1.05 - 24L	Compact advanced 256 microsteps motor driver with step-clock and direction interface	0.5	7	45	1.5		
L6258	PowerS036	PWM controlled high current DMOS universal motor driver	0.6	12	34	1.2	0/-40*	
L6228	PDIP24, PowerSO 36, SO24	Stepper motor driver with embedded current control	0.7	8	52	1.4	-40	
L6228Q	VFQFPN 32 5x5x1.0	Stepper motor unver with embedded current control	0.7	0.7 8				
L6219	S024, PDIP 24	Stepper motor driver	-	10	46	0.75	-20	85
L6482	HTSSOP38 Stepper controller with SPI, motion engine, gate		-	7.5	85	-		
L6480	111000100	and advanced current control featuring 128 microsteps	-	7.0	00	-	-40	150
L297	PDIP 20; SO-20	Stepper motor controller	- 4.75		7	-		

Note \* Extended to -40 in EA version

### Brushed DC motor drivers and controllers

				Supply v	oltage (V)	Output	Output	Operating t	emperature
Part number	Package Package	General description	R <sub>DS(on)</sub> (Ω)	(Ω) Min. Max.		Current-Max (A) RMS max	Current-Max (A) max peak	Min. (°C)	Max. (°C)
PWD13F60	VFQFPN 10x13x1.0	High voltage full bridge with integrated smart driver	0.3	6.5	600	8	32		
STSPIN240	VFQFPN 16 3x3x1.0	Low voltage dual brushed DC motor driver	0.2	1.8	10	1.3	2		
STSPIN250	VEGETIN TO 3X3X1.0	Low voltage brushed DC motor driver	0.1	1.8	10	2.6	4		
L6205	PDIP20; PowerS0-20; S020						7.1		
L6206	PDIP24; PowerSO 36; SO24	Versatile DMOS dual full bridge motor			8 52	2.8			
L6206Q	VFQFPN 48 7x7x1.0	drivers with embedded PWM current	0.3	8					
L6207	PDIP24; PowerSO 36; SO24	control							
L6207Q	VFQFPN 48 7x7x1.0								
STSPIN840*	TFQFPN 4x4x1.05 - 24L	Compact dual brushed DC motor driver with embedded PWM current control	0.5	7	45	1.5	2.5		
L6225	PDIP; PowerS0-20; S020							40	450
L6226	PDIP24; PowerSO 36; SO24	Versatile DMOS dual full bridge motor	0.7	8 52		52 1.4	3.55	-40	150
L6226Q	VFQFPN 32 5x5x1.0	drivers with embedded PWM current			52				
L6227	PDIP24; PowerS0 36; S024	control							
L6227Q	VFQFPN 32 5x5x1.0								
L6201	PowerS0-20; S0-20		0.3	12		48 1	5		
L6202	PDIP 18	DMOS full bridge motor driver			12 48		10		
L6203	MW 11L						10		
L2293Q	VFQFPN 32 5x5x1.0			- 4.5 36	0.6	1.2			
L293D	PDIP 16; SO-20	PDIP 16; S0-20 Push-pull four channels motor driver with				0.6	1.2		
L293B	PDIP 16	diodes	-		36	2			
L293E	PDIP 20					ı	۷		
L298	MW 15L; PowerSO-20	Dual full bridge motor driver				2	-		

### Brushless DC motor drivers and controllers

				Supply voltage (V)		Output	Output	Operating temperature	
Part number	Package	General description	R <sub>DS(on)</sub> (Ω)	Min. Max.		Current-Max (A) RMS max	Current-Max (A) max peak	Min. (°C)	Max. (°C)
STSPIN32F0		Advanced BLDC controller with embedded STM32 MCU, DC-DC and optimized for FOC		8					
STSPIN32F0A	VFQFPN 48 7x7x1.0	Advanced BLDC controller with embedded STM32 MCU, DC-DC , extended V Range and optimized for 6-step control	-	6.7	45	-	600		
STSPIN230		Low voltage 3-phase integrated motor driver		1.8	10	1.3	2		
STSPIN233*	VFQFPN 16 3x3x1.0	Low voltage 3-phase integrated motor driver optimized for 3 shunts configuration	0.2						
L6234	PDIP20; PowerS0-20	Triple half bridge integrated motor driver	0.3	7	52	2.8	5		
L6235	PDIP24; PowerS0-36; S024	3-phase 6-step integrated motor drivers with	0.3	8 5	52	2.8	7.1	-40	150
L6235Q	VFQFPN 48 7x7x1.0	embedded Hall sensors decoding logic				2.5			
STSPIN830*	TFQFPN 4x4x1.05 - 24L	Compact 3-phase integrated motor driver optimized for 3 shunts configuration	0.5	7	45	1.5	2.5		
L6229	PDIP24; PowerS0-36; S024	3-phase 6-step integrated motor drivers with	0.7		3 52		3.55		
L6229Q	VFQFPN 32 5x5x1.0	embedded Hall sensors decoding logic		8		1.4			
L6230	PowerSO 36; VFQFPN 32 5x5x1.0	Triple half bridge integrated motor driver optimized for 3 shunts configuration							

#### A complete ecosystem is provided to support design-in and shorten time-to-market

Designing motor control applications becomes much easier with the outstanding performance, features and full support of STSPIN motor driver ICs that make brushed DC, stepper and brushless motor control designs more efficient in a variety of applications.

A wide range of **evaluation boards** is provided, together with low-cost plug-and-play **discovery kits**: an ideal development tool for both beginners and experienced users that is autonomous and can be used with a software interface or with a custom firmware thanks to the embedded microcontroller.

Schematics, BOMs and gerber files are available to give you a headstart with your hardware design together with comprehensive technical documentation.

Software suites are also provided to enable quick and easy development of motor driving solutions.

In addition, STSPIN motor drivers can be easily evaluated in combination with an STM32 32-bit microcontroller in an open, flexible and affordable development environment to enable fast prototyping that can quickly be transformed into final designs.

The comprehensive development environment includes:

STM32 Nucleo development boards: a comprehensive range of affordable development boards for all STM32 microcontroller series.

**STM32 Nucleo expansion boards**: based on STSPIN motor drivers, the expansion boards can be plugged on top of the STM32 Nucleo development boards. More complex functionalities can be achieved by stacking additional expansion boards.

The expansion boards are equipped with standardized interconnections such as an Arduino Uno R3 connector or a morpho connector for a higher level of connectivity.

Each expansion board is supported by STM32-based software modules.

### Ecosystem for stepper motor drivers and controllers

Part number	Tool type	Core product	<b>Evaluation software</b>	Firmware	Companion board
X-NUCLEO-IHM14A1	Expansion board for STM32 nucleo board	STSPIN820	-	X-CUBE-SPN14	NUCLEO-F030R8, NUCLEO-F334R8, NUCLEO-F401RE, NUCLEO-L053R8
X-NUCLEO-IHM06A1	Expansion board for STM32 nucleo board	STSPIN220	STSW-SPIN002	X-CUBE-SPN6	STM32 Nucleo board F4, F0 or L0 series
EVLPOWERSTEP01	Evaluation board	POWERSTEP01	STSW-SPIN002	X-CUBE-SPN3	STEVAL-PCC009V2 interface board
X-NUCLEO-IHM03A1	Expansion board for STM32 nucleo board	POWERSTEP01	STSW-SPIN002	X-CUBE-SPN3	STM32 Nucleo board F4, F0 or L0 series
EVAL6482H-DISC	Discovery kit	L6482	STSW-SPIN002	STSW-SPIN005, STSW-SPINDISC01	-
EVAL6482H	Evaluation board	L6482	STSW-SPIN002	STSW-SPIN005	STEVAL-PCC009V2 interface board
EVAL6480H-DISC	Discovery kit	L6480	STSW-SPIN002	STSW-SPIN005, STSW-SPINDISC01	-
EVAL6480H	Evaluation board	L6480	STSW-SPIN002	STSW-SPIN005	STEVAL-PCC009V2 interface board
STEVAL-3DP001V1	Reference design	L6474	STSW-3DP001	-	-
EVAL6474H	Evaluation board	L6474	STSW-SPIN002	X-CUBE-SPN1	STEVAL-PCC009V2 interface board
EVAL6474PD	Evaluation board	L6474	STSW-SPIN002	X-CUBE-SPN1	STEVAL-PCC009V2 interface board
X-NUCLEO-IHM01A1	Expansion board for STM32 nucleo board	L6474	STSW-SPIN002	X-CUBE-SPN1	STM32 Nucleo board F4, F0 or L0 series
EVAL6472H-DISC	Discovery kit	L6472	STSW-SPIN002	STSW-SPIN004, STSW-SPINDISC01	-
EVAL6472H	Evaluation board	L6472	STSW-SPIN002	STSW-SPIN004	STEVAL-PCC009V2 interface board
EVAL6472PD	Evaluation board	L6472	STSW-SPIN002	STSW-SPIN004	STEVAL-PCC009V2 interface board
EVAL6470H-DISC	Discovery kit	L6470	STSW-SPIN002	STSW-SPIN004, STSW-SPINDISC01	-
EVAL6470H	Evaluation board	L6470	STSW-SPIN002	STSW-SPIN004	STEVAL-PCC009V2 interface board
EVAL6470PD	Evaluation board	L6470	STSW-SPIN002	STSW-SPIN004	STEVAL-PCC009V2 interface board
X-NUCLEO-IHM02A1	Expansion board for STM32 nucleo board	L6470	-	X-CUBE-SPN2	STM32 Nucleo board F4, F0 or L0 series
STEVAL-IKM001V1	Evaluation kit EVAL6470H and STEVAL-PCC009V2	L6470	STSW-IKM001V1S	STSW-IKM001V1	-
X-NUCLEO-IHM05A1	Expansion board for STM32 nucleo board	L6208	STSW-SPIN002	STSW-SPIN005	STM32 Nucleo board F4, F0 or L0 series
EVAL6208Q	Evaluation board	L6208Q	STSW-SPIN003	-	STEVAL-PCC009V2 interface board
EVAL6208N	Evaluation board	L6208	-	-	-
EVAL6228QR	Evaluation board	L6228Q	-	-	-

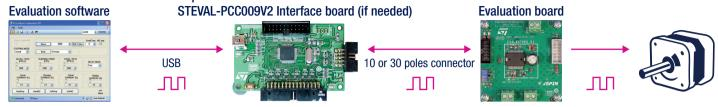
### Ecosystem for brushed DC motor drivers and controllers

Part number	Tool type	Core product	Evaluation software	Firmware	Companion board
X-NUCLEO-IHM12A1	Expansion board for STM32 nucleo board	STSPIN240	STSW-SPIN002	X-CUBE-SPN12	STM32 Nucleo board F4, F0 or L0 series
X-NUCLEO-IHM13A1	Expansion board for STM32 nucleo board	STSPIN250	STSW-SPIN002	X-CUBE-SPN13	STM32 Nucleo board F4, F0 or L0 series
X-NUCLEO-IHM15A1*	Expansion board for STM32 nucleo board	STSPIN840	-	X-CUBE-SPN14	L0, F0, F3, F4
EVALPWD13F60	Evaluation board	PWD13F60	-	-	-
EVAL6227QR	Evaluation board	L6227Q	-	-	-
EVAL6227PD	Evaluation board	L6227	-	-	-
EVAL6225PD	Evaluation board	L6225	-	-	-
EVAL6207Q	Evaluation board	L6207Q	STSW-SPIN003	-	STEVAL-PCC009V2 interface board
X-NUCLEO-IHM04A1	Expansion board for STM32 nucleo board	L6206	STSW-SPIN002	X-CUBE-SPN4	STM32 Nucleo board F4, F0 or L0 series
EVAL6206Q	Evaluation board	L6206Q	STSW-SPIN003	-	STEVAL-PCC009V2 interface board
EVAL6206N	Evaluation board	L6206	-	-	-
EVAL6205N	Evaluation board	L6205	-	-	-
EVAL2293Q	Evaluation Board	L2293Q	-	-	-

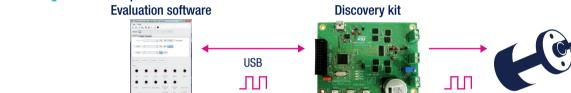
### **Ecosystem** for brushless DC motor drivers and controllers

Part number	Tool type	Core product	Evaluation software	Firmware	Companion board
STEVAL-SPIN3201	Evaluation board	STSPIN32F0	-	STSW-SPIN3201	-
X-NUCLEO-IHM11M1	Expansion board for STM32 nucleo board	STSPIN230	-	X-CUBE-SPN11	STM32 Nucleo board F4, F0 or L0 series
STEVAL-SPIN3202	Evaluation Board	STSPIN32F0A	STSW-SPIN3202	-	NUCLEO-F030R8, NUCLEO-F103RB, NUCLEO-F302R8
X-NUCLEO-IHM16M1*	Expansion board for STM32 nucleo board	STSPIN830	-	X-CUBE-SPIN16	-
X-NUCLEO-IHM17M1*	Expansion board for STM32 nucleo board	STSPIN233	-	X-CUBE-SPIN17	NUCLEO-F030R8, NUCLEO-F103RB, NUCLEO-F302R8
P-NUCLEO-IHM001	Nucleo Pack with NUCLEO-F302R8 and X-NUCLEO-IHM07M1	L6230	-	X-CUBE-SPN7, STSW-STM32100	-
X-NUCLEO-IHM07M1	Expansion board for STM32 nucleo board	L6230	-	X-CUBE-SPN7, STSW-STM32100	STM32 Nucleo board F4, F0 or L0 series
STEVAL-IHM042V1	Evaluation board	L6230	-	STSW-STM32100	-
STEVAL-IHM043V1	Evaluation board	L6234	-	STSW-STM32100	-
EVAL6230QR	Evaluation board	L6230	-	-	-
EVAL6235Q	Evaluation board	L6235Q	STSW-SPIN003	-	STEVAL-PCC009V2
EVAL6229PD	Evaluation board	L6229	-	-	-


### **Evaluation** board setup



### Discovery kit setup



### Nucleo board setup



### STSPIN package options examples







QFN 7x7 48L



QFN 3x3









# life.augmented



© STMicroelectronics - November 2017 - All rights reserved The STMicroelectronics corporate logo is a registered trademark of the STMicroelectronics group of companies All other names are the property of their respective owners