

FEATURES

- A blind rivet is a lowcost two part fastener designed to join two or more pieces of material, whether they're the same or different materials to create a permanent joint
- Can be used where only one side of the application is accessable
- Wide range of diameters and lengths
- Used for multiple applications
- Easy to install

RS PRO DOME HEAD STANDARD OPEN BLIND RIVET – ALUM/STEEL

RS Stock No.: 2231107,2231108,2231109,2231110,2231112,2231113,2231114,2231115, 2231116,2231117,2231118,2231119,2231120,2231121





RS Professionally Approved Products bring to you professional quality parts across all product categories. Our product range has been tested by engineers and provides a comparable quality to the leading brands without paying a premium price.

Product Description

A blind rivet is a low-cost permanent fastener designed to join two or more pieces of material, whether they're the same or different materials and where only one side is accessible.

A blind rivet consists of two parts: -

- the rivet body, also referred to as the body or shank
- and within it, the setting device, the mandrel or stem

The materials for each part can be made of different materials to give a variety of combinations.

The dome head is the most common and multifunctional style. The blind rivet can be used in a conventional way of fixing or in multiple materials.

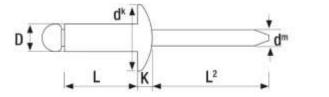
The most common and widely used rivet range. Used in a multitude of industries such as aerospace, automotive, rail, HVAC, white goods, electronics, and general engineering. DIY



General Specifications

BODY: Aluminium (AIMg3.5) MANDREL: Steel Zinc&Clr Tri3

Nominal Diameter mm (D)	Article Number	Body Length mm (L)	Grip Range Min mm	Grip Range Max mm	Hole Size mm	Flange Diameter mm (d _*)	Flange Thickness mm (K)	Nom. Mandrel Diameter mm (d _m)	Min Mandrel Length mm (L²)	Shear Strength N	Tensile Strength N	Bag Quantity
4.0	2065340	6.0	1.0	2.0	4.1	8.0	1.0	2.10	27.0	1200	1600	100
	2065341	8.0	2.0	4.0								100
	2065342	10.0	4.0	6.0								100
	2065343	12.0	6.0	8.0								100
	2065344	14.0	8.0	10.0								100
	2065345	16.0	10.0	12.0								100
	2231107	18.0	12.0	14.0								100
	2231108	20.0	14.0	15.5								100
4.8	2065347	6.0	1.0	2.0	4.9	9.5	1.1	2.70	28.0	1700	2250	100
	2065348	8.0	2.0	3.5								100
	2065349	10.0	3.5	5.5								100
	2065350	12.0	5.5	7.5								100
	2065351	14.0	7.5	9.5								100
	2065353	16.0	9.0	11.0								100
	2231109	18.0	11.0	13.0								100
	2065354	20.0	13.0	15.0								100
	2231110	25.0	17.0	20.0								100
	2231112	30.0	23.0	24.5								100

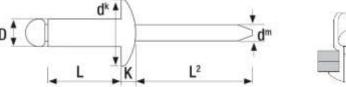






BODY: Aluminium (AIMg3.5) MANDREL: Steel Zinc&Clr Tri3

Nominal Diameter mm (D)	Article Number	Body Length mm (L)	Grip Range Min mm	Grip Range Max mm	Hole Size mm	Flange Diameter mm (d ₁)	Flange Thickness mm (K)	Nom. Mandrel Diameter mm (d _")	Min Mandrel Length mm (L²)	Shear Strength N	Tensile Strength N	Bag Quantity
5.0	2231113	10.0	3.5	5.5	5.1	9.5	1.1	2.70	28.0	2000	2800	100
	2231114	12.0	5.5	7.5								100
	2231115	14.0	7.5	9.5								100
6.4	2231116	12.0	3.5	5.5	6.5	13.0	1.8	3.85	32.0	3150	4100	50
	2231117	15.0	5.5	8.5								50
	2231118	18.0	8.5	11.5								50
	2231119	20.0	11.0	13.5								50
	2231120	22.0	11.5	15.5								50
	2231121	26.0	15.5	19.0								50





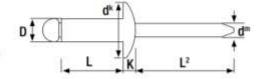


TECHNICAL DATA

HOW TO MEASURE A BLIND RIVET

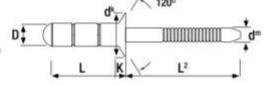
DOME HEAD AND LARGE FLANGE HEAD - the river body length (L) is always reseased from under the head to the end of the body.

- D = body diameter
- L = body length
- d* rivet head diameter
- K = first head thickness.
- d" = mondrel diameter
- L2- minimum maridref length

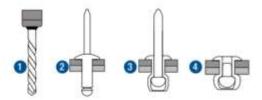


COUNTERSUNK HEAD - the river body length (ii.) is always measured from the top of the head to the end of the body.

- **D** = body diameter
- $\mathbf{L} = \text{body length}$
- de = rivet head diameter
- K = rivet head thickness.
- d" = mandrel dameter
- L2- minimum mandrel length



HOW TO INSTALL A BLIND RIVET



- Firstly drill the hole.
- 2 To set a rivet, the rivet is placed into the setting tool and then into a pre-drilled hole. It is fixed by the jaws within the tool pulling the mandrel head into the rivet body, expanding the body and causing it to flare against the reverse (blind) side of the application.
- Sha the head of the mandrel reaches the face of the blind side material, the mandrel will snap at the break point of the mandrel when it has reached is predetermined breaking force.
- A tight joint is formed as the rivet body remains, gripping the material and encapsulating the head of the mandrel within.