San Ace 97W 9W1B type Splash Proof Blower

Features

High Static Pressure and High Airflow

This blower delivers a maximum static pressure of 540 Pa and a maximum airflow of 1.09 $\mbox{m}^3/\mbox{min.}^*$

Blowers can send out straight airflow with high static pressure, making them suitable for localized and spot cooling applications.

Water and Dust Resistance

Its IP68-rated** water and dust protection ensures stable fan operation even in harsh environments.

High Energy Efficiency and Low Noise

The PWM control function enables the control of fan speed, contributing to lowering noise and improving energy efficiency of devices.

*These values are for models 9W1BM12P2H001 and 9W1BM24P2H001

** The degree of protection (IP code) is defined by IEC 60529 (International Electrotechnical Commission).

- IP68:
- Completely protected against dust
 Protected against submersion in water

97×33 mm

Specifications

The models listed below have pulse sensors with PWM control function.

Model no.	Rated voltage [V]	Operating voltage range [V]	PWM duty cycle* [%]	Rated current [A]	Rated input [W]	Rated speed [min ⁻¹]	Max. a [m³/min]		Max. sta [Pa]	tic pressure [inchH ₂ O]	SPL [dB(A)]	Operating temperature [°C]	Expected life [h]
9W1BM12P2H001	- 12	10.2 to 13.8	100	1.30	15.6	4800	1.09	38.5	540	2.17	58	-20 to +70	40000/60°C (70000/40°C)
			20	0.14	1.68	1500	0.32	11.3	51	0.20	30		
9W1BM12P2M001			100	0.90	10.8	4100	0.93	32.8	380	1.53	55		
			20	0.14	1.68	1500	0.32	11.3	51	0.20	30		
9W1BM24P2H001	- 24	20.4 to 27.6	100	0.65	15.6	4800	1.09	38.5	540	2.17	58		
			20	0.07	1.68	1500	0.32	11.3	51	0.20	30		
9W1BM24P2M001			100	0.45	10.8	4100	0.93	32.8	380	1.53	55		
			20	0.07	1.68	1500	0.32	11.3	51	0.20	30		

SANYO DENKI

San Ace 97W

D219250 LANYO DENKI

* PWM frequency: 25 kHz. Fan does not rotate when PWM duty cycle is 0%.

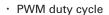
Models with the following sensor specifications are also available as options: Without sensor Lock sensor

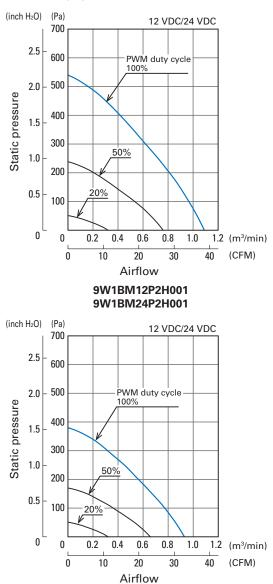
Common Specifications

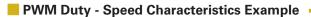
□ Material ·····	 Frame: Aluminum (Black coating), Plastic (Flammability: UL 94V-0) Impeller: Plastic (Flammability: UL 94V-0)
Expected life ······	Refer to specifications (L10 life: 90% survival rate for continuous operation in indoor free air at 60°C, rated voltage) Expected life at 40°C is for reference only.
\Box Motor protection system \cdots	Current blocking function and reverse polarity protection
Dielectric strength ······	50/60 Hz, 500 VAC, for 1 minute (between lead wire conductors and frame)
\Box Sound pressure level (SPL) \cdots	At 1 m away from the air inlet
Operating temperature · · · · · · · · · · · · · · · · · · ·	Refer to specifications (Non-condensing)
□ Storage temperature ······	-30 to +70°C (Non-condensing)
🗌 Lead wire ·····	\oplus Red \oplus Black Sensor Yellow Control Brown
🗌 Mass ·····	240 g
\Box Ingress protection \cdots	IP68

San Ace 97W SW1B type

Airflow - Static Pressure Characteristics

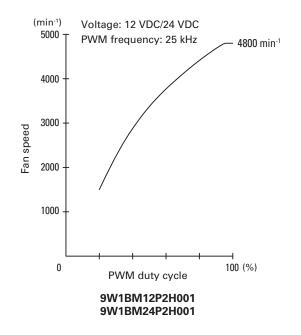




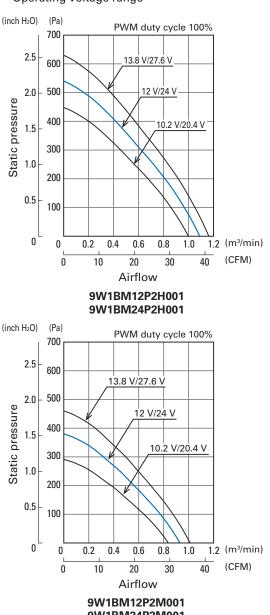


9W1BM12P2M001

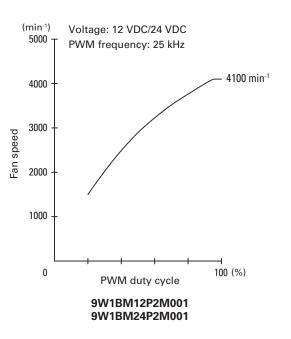
9W1BM24P2M001



· Operating voltage range

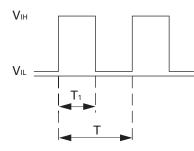


9W1BM24P2M001



PWM Input Signal Example

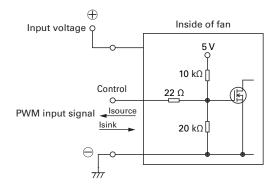
Input signal waveform



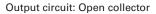
 $\begin{array}{l} V_{\text{IH}} = 4.75 \text{ to } 5.25 \text{ V} \quad V_{\text{IL}} = 0 \text{ to } 0.4 \text{ V} \\ \text{PWM duty cycle (\%)} = \frac{T_1}{T} \times 100 \qquad \text{PWM frequency } 25 \text{ (kHz)} = \frac{1}{T} \\ \text{Current source (Isource)} = 1 \text{ mA max. (when control voltage is } 0 \text{ V}) \\ \text{Current sink (Isink)} = 1 \text{ mA max. (when control voltage is } 5.25 \text{ V}) \\ \text{Control terminal voltage} = 5.25 \text{ V max. (when control terminal is open)} \end{array}$

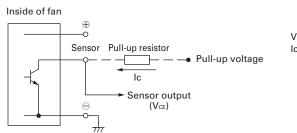
When the control terminal is open, fan speed is the same as when PWM duty cycle is 100%. Either TTL input, open collector or open drain can be used for PWM control input signal.

Example of Connection Schematic



Specifications for Pulse Sensors



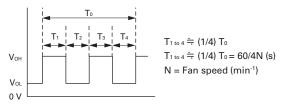


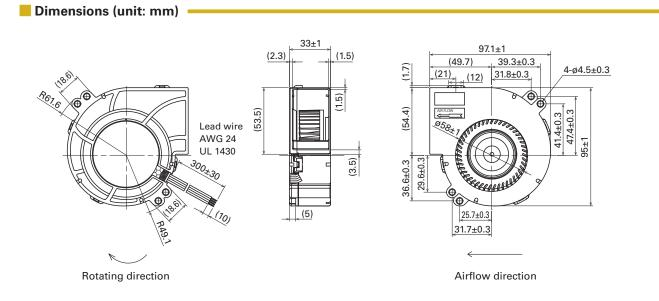
 $\label{eq:Vce} \begin{array}{l} V_{\text{CE}} = +27.6 \text{ V max}. \\ \text{Ic} = 5 \text{ mA max}. \ [V_{\text{OL}} = V_{\text{CE}} \ (\text{SAT}) = 1.0 \text{ V max}.] \end{array}$

Output waveform (Need pull-up resistor)

In case of steady running

(One revolution)





Notice

Please read the "Safety Precautions" on our website before using the product.
 The products shown in this catalog are subject to Japanese Export Control Law. Diversion contrary to the law of exporting country is prohibited.

For protecting fan bearings against electrolytic corrosion har strong electromagnetic noise sources, we provide effective countermeasures such as Electrolytic Corrosion Proof Fans and EMC guards. Contact us for details.

SANYO DENKI CO., LTD. 3-33-1 Minami-Otsuka, Toshima-ku, Tokyo 170-8451, Japan TEL: +81 3 5927 1020

https://www.sanyodenki.com

The names of companies and/or their products specified in this catalog are the trade names, and/or trademarks and/or registered trademarks of such respective companies. "San Ace" is a trademark of SANYO DENKI CO., LTD.