
Product Environmental Profile

Mureva cable grommets







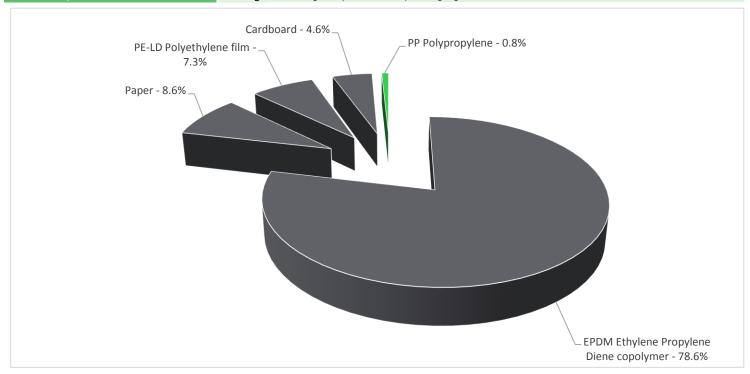
General information

Representative product	Mureva cable grommets - ISM71072
Description of the product	Mureva BOX - Grommet Flexible grommet suitable for unthreaded holes. For fast installation by using either EVA (easy valve access) membrane entry, i.e. direct entry of rigid cables 4-14 mm2, or stepped entry, by removing a step of the desired diameter for cables or conduits from 14 mm2 to 20, 25, 32 and 40 mm2 respectively.
Functional unit	For fast installation by using either EVA (easy valve access) membrane entry, i.e. direct entry of rigid cables 4-14 mm2, or stepped entry, by removing a step of the desired diameter for cables or conduits from 14 mm2 to 20, 25, 32 and 40 mm2 respectively with Degree of protection IP55 for 20 years as per standards.

Constituent materials



4.783 g including the product, its packaging and additional elements and accessories



Plastics 8.1%
Metals 0.0%
Others 91.8%

Substance assessment

Products of this range are designed in conformity with the requirements of the RoHS directive (European Directive 2011/65/EU of 8 June 2011) and do not contain, or only contain in the authorised proportions, lead, mercury, cadmium, hexavalent chromium or flame retardants (polybrominated biphenyls - PBB, polybrominated diphenyl ethers - PBDE) as mentioned in the Directive

As the products of the range are designed in accordance with the RoHS Directive (European Directive 2002/95/EC of 27 January 2003), they can be incorporated without any restriction in an assembly or an installation subject to this Directive.

Details of ROHS and REACH substances information are available on the Schneider-Electric Green Premium website http://www2.schneider-electric.com/sites/corporate/en/products-services/green-premium/green-premium.page

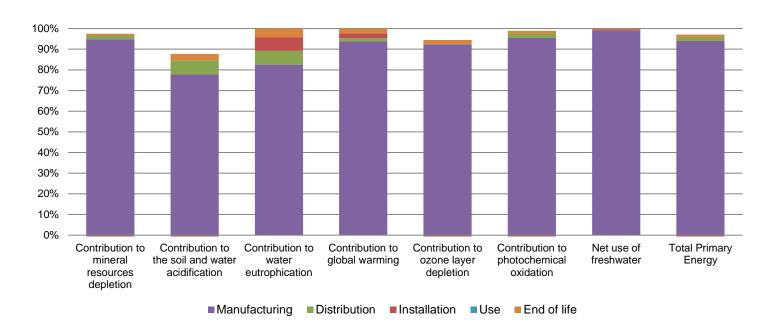
Additional environmental information

	The Mureva cable grommets pres	sents the following relevent environmental aspects					
Manufacturing	Manufactured at a Schneider Electric production site ISO14001 certified						
	Weight and volume of the packaging optimized, based on the European Union's packaging directive						
Distribution	Packaging weight is 1 g, consisting of cardboard (22.38%), PE film (35.6%), paper (42.01%)						
	Product distribution optimised by setting up local distribution centres						
Installation	Ref ISM71072 does not require any installation operations.						
Use	The product does not require special maintenance operations.						
End of life	End of life optimized to decrease the amount of waste and allow recovery of the product components and materials						
	No special end-of-life treatment required. According to countries' practices this product can enter the usual end-of-life treatment process.						
	Recyclability potential: 0 %	Based on "ECO'DEEE recyclability and recoverability calculation method" (version V1, 20 Sep. 2008 presented to the French Agency for Environment and Energy Management: ADEME).					

Environmental impacts

Reference life time	20 years					
Product category	Unequipped enclosures and cabinets					
Installation elements	No special components needed	No special components needed				
Use scenario	Non applicable for unequipped enclosures and cabinets					
Geographical representativeness	Nordic Countries					
Technological representativeness	Mureva BOX - Grommet Flexible grommet suitable for unthreaded holes. For fast installation by using either EVA (easy valve access) membrane entry, i.e. direct entry of rigid cables 4-14 mm2, or stepped entry, by removing a step of the desired diameter for cables or conduits from 14 mm2 to 20, 25, 32 and 40 mm2 respectively.					
	Manufacturing	Installation	Use	End of life		
Energy model used	Energy model used: Sarel Plant, Sarre Union, France	Electricity grid mix; AC; consumption mix, at consumer; < 1kV; EU-27	Electricity grid mix; AC; consumption mix, at consumer; < 1kV; EU-27	Electricity grid mix; AC; consumption mix, at consumer; < 1kV; EU-27		

Compulsory indicators	Mureva cable grommets - ISM71072						
Impact indicators	Unit	Total	Manufacturing	Distribution	Installation	Use	End of Life
Contribution to mineral resources depletion	kg Sb eq	1.28E-09	1.28E-09	2.47E-11	0*	0*	1.16E-11
Contribution to the soil and water acidification	kg SO ₂ eq	3.07E-05	3.17E-05	2.82E-06	0*	0*	1.22E-06
Contribution to water eutrophication	kg PO ₄ 3- eq	9.70E-06	8.01E-06	6.49E-07	6.46E-07	0*	4.03E-07
Contribution to global warming	kg CO ₂ eq	4.14E-02	3.88E-02	6.17E-04	1.01E-03	0*	9.38E-04
Contribution to ozone layer depletion	kg CFC11 eq	1.28E-09	1.33E-09	1.25E-12	0*	0*	2.99E-11
Contribution to photochemical oxidation	kg C ₂ H ₄ eq	9.27E-06	9.05E-06	2.01E-07	0*	0*	1.22E-07
Resources use	Unit	Total	Manufacturing	Distribution	Installation	Use	End of Life
Net use of freshwater	m3	2.36E-04	2.34E-04	5.52E-08	1.58E-06	0*	6.40E-07
Total Primary Energy	MJ	4.38E-01	4.37E-01	8.73E-03	0*	0*	5.67E-03



Optional indicators	Mureva cable grommets - ISM71072						
Impact indicators	Unit	Total	Manufacturing	Distribution	Installation	Use	End of Life
Contribution to fossil resources depletion	MJ	8.34E-01	8.29E-01	8.67E-03	0*	0*	5.19E-03
Contribution to air pollution	m³	1.90E+00	1.85E+00	2.63E-02	0*	0*	4.23E-02
Contribution to water pollution	m³	1.15E+00	1.02E+00	1.01E-01	0*	0*	5.79E-02
Resources use	Unit	Total	Manufacturing	Distribution	Installation	Use	End of Life
Use of secondary material	kg	4.73E-04	4.73E-04	0*	0*	0*	0*
Total use of renewable primary energy resources	MJ	1.83E-02	1.94E-02	1.16E-05	0*	0*	6.20E-06
Total use of non-renewable primary energy resources	MJ	4.19E-01	4.17E-01	8.71E-03	0*	0*	5.66E-03
Use of renewable primary energy excluding renewable primary energy used as raw material	MJ	1.38E-02	1.49E-02	1.16E-05	0*	0*	6.20E-06
Use of renewable primary energy resources used as raw material	MJ	4.54E-03	4.54E-03	0*	0*	0*	0*
Use of non renewable primary energy excluding non renewable primary energy used as raw material	MJ	1.96E-01	1.94E-01	8.71E-03	0*	0*	5.66E-03
Use of non renewable primary energy resources used as raw material	MJ	2.23E-01	2.23E-01	0*	0*	0*	0*
Use of non renewable secondary fuels	MJ	0.00E+00	0*	0*	0*	0*	0*
Use of renewable secondary fuels	MJ	0.00E+00	0*	0*	0*	0*	0*
Waste categories	Unit	Total	Manufacturing	Distribution	Installation	Use	End of Life
Hazardous waste disposed	kg	1.02E-02	2.55E-03	0*	0*	0*	7.62E-03
Non hazardous waste disposed	kg	-2.67E-04	0*	0*	-1.41E-03	0*	0*
Radioactive waste disposed	kg	2.68E-07	1.23E-06	1.56E-08	0*	0*	2.81E-08
Other environmental information	Unit	Total	Manufacturing	Distribution	Installation	Use	End of Life
Materials for recycling	kg	1.06E-04	1.06E-04	0*	0*	0*	0*
Components for reuse	kg	0.00E+00	0*	0*	0*	0*	0*
Materials for energy recovery	kg	2.18E-04	2.76E-05	0*	0*	0*	1.90E-04
Exported Energy	MJ	2.37E-04	0*	0*	2.37E-04	0*	0*

^{*} represents less than 0.01% of the total life cycle of the reference flow

Life cycle assessment performed with EIME version EIME v5.6.0.1, database version 2016-11 in compliance with ISO14044.

The manufacturing phase is the life cycle phase which has the greatest impact on the majority of environmental indicators (based on compulsory indicators).

ENVPEP1711010_V1-EN - Product Environmental Profile - Mureva cable grommets

Please note that the values given above are only valid within the context specified and cannot be used directly to draw up the environmental assessment of an installation.

Registration number ENVPEP1711010_V1-EN Drafting rules PCR-ed3-EN-2015 04 02

Date of issue 11/2017 Supplemented by PSR-0005-ed2-EN-2016 03 29

Validity period 5 years Information and reference documents www.pep-ecopassport.org

Independent verification of the declaration and data

nternal X External

The elements of the present PEP cannot be compared with elements from another program.

Document in compliance with ISO 14021:2016 « Environmental labels and declarations - Self-declared environmental claims (Type II environmental labelling) »

Schneider Electric Industries SAS

Country Customer Care Center http://www.schneider-electric.com/contact

35, rue Joseph Monier

CS 30323

F- 92506 Rueil Malmaison Cedex RCS Nanterre 954 503 439 Capital social 896 313 776 €

www.schneider-electric.com Published by Schneider Electric

ENVPEP1711010_V1-EN © 2017 - Schneider Electric – All rights reserved 11/2017