SACC-DSI-M12MS-8CON-M16/0,5

Order No.: 1419687

Sensor/actuator flush-type connector, 8-pos., M12 SPEEDCON, rear/ screw mounting with M16 thread, with 0.5 m TPE litz wire, 8 x 0.25 mm²

Commercial data

| Commercial uata | |
|--------------------------|---------------------|
| GTIN (EAN) | 4046356533539 |
| Note | Made-to-order |
| sales group | D125 |
| Pack | 1 pcs. |
| Customs tariff | 85444290 |
| Weight/Piece | 0.0286 KG |
| Catalog page information | Page 107 (NTK-2010) |
| | |

Product notes

WEEE/RoHS-compliant since: 02/25/2010



http://

www.download.phoenixcontact.com Please note that the data given here has been taken from the online catalog. For comprehensive information and data, please refer to the user documentation. The General Terms and Conditions of Use apply to Internet downloads.

Technical data

General data

| Rated current at 40°C | 2 A |
|-----------------------|---------------------|
| Rated voltage | 30 V |
| Number of positions | 8 |
| Volume resistance | \leq 3 m Ω |





| Insulation resistance | \geq 100 M Ω |
|-----------------------|-----------------------|
| Length of cable | 0.5 m |

General characteristics

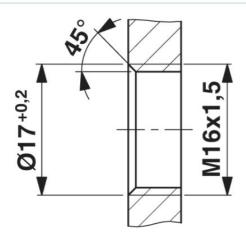
| Standards/regulations | M12 male connector IEC 61076-2-101 |
|--------------------------|---------------------------------------|
| Coding | A - standard |
| Surge voltage category | II |
| Pollution degree | 3 |
| Degree of protection | IP67 |
| Contact material | CuZn |
| Contact surface material | Au |
| Contact carrier material | PA 66 |
| Material, knurls | Zinc die-cast, (nickel-plated) |
| Sealing material | NBR |
| Mounting type | Rear mounting M16 x 1.5 With flat nut |
| Type of connection | Individual wires |
| Status display | No |
| | |

Conductor data

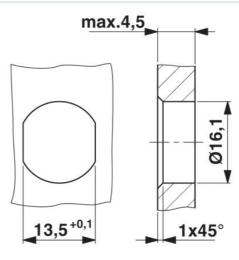
| Cable type | TPE litz wire |
|------------------------------------|--|
| Conductor cross section | 0.25 mm ² |
| AWG signal line | 24 |
| Conductor structure signal line | 14x 0.15 mm |
| Core diameter including insulation | 1.15 mm ±0.07 mm |
| Thickness, insulation | 0.21 mm |
| Wire colors | Brown, blue, white, gray, pink, red, yellow, green |
| Insulation resistance | \geq 20 MΩ*km |
| Conductor resistance | \leq 80 m Ω /m |
| Nominal voltage, conductor | 300 V |
| Test voltage, conductor | 2000 V AC |
| Material conductor insulation | TPE |
| Conductor material | Tin-plated Cu litz wires |

Diagrams/Drawings

Dimensioned drawing

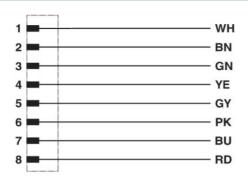


Housing cutout for M16 fastening thread, mounting panel with thread



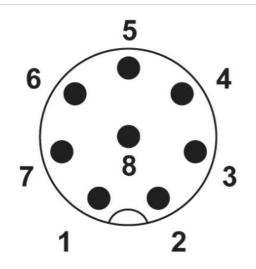
Housing cutout for M16 fastening thread, mounting panel with feed-through hole (alternatively with surface as protection against rotation)

Circuit diagram



Contact assignment of the M12 plug

Schematic diagram



Pin assignment M12 plug, 8-pos., view plug side

Address

PHOENIX CONTACT Ltd Halesfield 13 Telford Shropshire TF7 4PG,GB Phone 01952 681 700 Fax 01952 681 799 http://www.phoenixcontact.co.uk



© 2010 Phoenix Contact Technical modifications reserved;