## **SIEMENS**

Data sheet 3RU2146-4MB0



Overload relay 80...100 A Thermal For motor protection Size S3, Class 10 Contactor mounting Main circuit: Screw Auxiliary circuit: Screw Manual-Automatic-Reset

product brand name	SIRIUS	
product designation	thermal overload relay	
product type designation	3RU2	
General technical data		
size of overload relay	S3	
size of contactor can be combined company-specific	S3	
power loss [W] for rated value of the current at AC in hot operating state	21 W	
• per pole	7 W	
insulation voltage with degree of pollution 3 at AC rated value	1 000 V	
surge voltage resistance rated value	8 kV	
maximum permissible voltage for protective separation in networks with grounded star point		
<ul> <li>between auxiliary and auxiliary circuit</li> </ul>	440 V	
<ul> <li>between auxiliary and auxiliary circuit</li> </ul>	440 V	
<ul> <li>between main and auxiliary circuit</li> </ul>	440 V	
between main and auxiliary circuit	440 V	
shock resistance according to IEC 60068-2-27	8g / 11 ms	
type of protection according to ATEX directive 2014/34/EU	Ex II (2) GD	
certificate of suitability according to ATEX directive 2014/34/EU	DMT 98 ATEX G 001	
reference code according to IEC 81346-2	F	
Substance Prohibitance (Date)	03/01/2017	
SVHC substance name	Blei - 7439-92-1	
Ambient conditions		
installation altitude at height above sea level maximum	2 000 m	
ambient temperature		
<ul> <li>during operation</li> </ul>	-40 +70 °C	
during storage	-55 +80 °C	
during transport	-55 +80 °C	
temperature compensation	-40 +60 °C	
relative humidity during operation	10 95 %	
Main circuit		
number of poles for main current circuit	3	
adjustable current response value current of the current- dependent overload release	80 100 A	
operating voltage		
rated value	690 V	
at AC-3e rated value maximum	1 000 V	
operating frequency rated value	50 60 Hz	
operational current rated value	100 A	
operational current at AC-3e at 400 V rated value	100 A	

operating power	
• at AC-3	
— at 400 V rated value	45 kW
— at 500 V rated value	55 kW
— at 690 V rated value	90 kW
• at AC-3e	
— at 400 V rated value	45 kW
— at 500 V rated value	55 kW
— at 690 V rated value	90 kW
Auxiliary circuit	
design of the auxiliary switch	integrated
number of NC contacts for auxiliary contacts	1
• note	for contactor disconnection
number of NO contacts for auxiliary contacts	1
• note	for message "Tripped"
number of CO contacts for auxiliary contacts	0
operational current of auxiliary contacts at AC-15	
• at 24 V	3 A
• at 110 V	3 A
• at 120 V	3 A
• at 125 V	3 A
• at 230 V	2 A
• at 400 V	1A
• at 690 V	0.75 A
operational current of auxiliary contacts at DC-13	
• at 24 V	2 A
• at 60 V	0.3 A
• at 110 V	0.22 A
• at 125 V	0.22 A
• at 220 V	0.11 A
design of the miniature circuit breaker for short-circuit protection of the auxiliary switch required	6A (SCC less than equal to 0.5 kA; U less than equal to 260V)
contact rating of auxiliary contacts according to UL	B600 / R300
Protective and monitoring functions	
trip class	CLASS 10
design of the overload release	thermal
UL/CSA ratings	
full-load current (FLA) for 3-phase AC motor	
at 480 V rated value	96 A
• at 600 V rated value	99 A
Short-circuit protection	
design of the fuse link	
for short-circuit protection of the main circuit	
with type of coordination 1 required	gG: 250 A
with type of assignment 2 required	gG: 200 A
for short-circuit protection of the auxiliary switch required	fuse gG: 6 A, quick: 10 A
Installation/ mounting/ dimensions	
mounting position	any
fastening method	Contactor mounting
height	105 mm
width	70 mm
depth	125 mm
Connections/ Terminals	
product component removable terminal for auxiliary and control circuit	No
type of electrical connection	
for main current circuit	screw-type terminals
for auxiliary and control circuit	screw-type terminals
arrangement of electrical connectors for main current circuit	Top and bottom
type of connectable conductor cross-sections	

for main contacts	
— solid	2x (2.5 16 mm²)
— stranded	2x (6 16 mm²), 2x (10 50 mm²), 1x (10 70 mm²)
<ul> <li>solid or stranded</li> </ul>	2x (2,5 50 mm²), 1x (10 70 mm²)
<ul> <li>finely stranded with core end processing</li> </ul>	2x (2.5 35 mm²), 1x (2.5 50 mm²)
<ul> <li>for AWG cables for main contacts</li> </ul>	2x (10 1/0), 1x (10 2/0)
type of connectable conductor cross-sections	
<ul> <li>for auxiliary contacts</li> </ul>	
<ul> <li>solid or stranded</li> </ul>	2x (0.5 1.5 mm²), 2x (0.75 2.5 mm²)
<ul> <li>finely stranded with core end processing</li> </ul>	2x (0.5 1.5 mm²), 2x (0.75 2.5 mm²)
<ul> <li>for AWG cables for auxiliary contacts</li> </ul>	2x (20 16), 2x (18 14)
tightening torque	
for main contacts for ring cable lug	4.5 6 N·m
outer diameter of the usable ring cable lug maximum	19 mm
tightening torque	
<ul> <li>for main contacts with screw-type terminals</li> </ul>	4.5 6 N·m
<ul> <li>for auxiliary contacts with screw-type terminals</li> </ul>	0.8 1.2 N·m
design of screwdriver shaft	Hexagonal socket
size of the screwdriver tip	4 mm hexagon socket
design of the thread of the connection screw	
<ul> <li>for main contacts</li> </ul>	M8
<ul> <li>of the auxiliary and control contacts</li> </ul>	M3
Safety related data	
T1 value for proof test interval or service life according to IEC 61508	20 a
protection class IP on the front according to IEC 60529	IP20
touch protection on the front according to IEC 60529	finger-safe, for vertical contact from the front
Display	
display version for switching status	Slide switch
Approvals Certificates	
General Product Approval	For use in hazardous locations

Confirmation











**Declaration of Conformity** 

**Test Certificates** 

Marine / Shipping





Special Test Certificate

Type Test Certificates/Test Report





Marine / Shipping





LRS







Confirmation

other

Railway

Special Test Certificate

Further information

Siemens has decided to exit the Russian market (see here).

https://press.siemens.com/global/en/pressrelease/siemens-wind-down-russian-business

## Siemens is working on the renewal of the current EAC certificates.

Please contact your local Siemens office on the status of validity of the EAC certification if you intend to import or offer to supply these products to an EAC relevant market (other than the sanctioned EAEU member states Russia or Belarus).

## Information on the packaging

https://support.industry.siemens.com/cs/ww/en/view/109813875

Information- and Downloadcenter (Catalogs, Brochures,...)

https://www.siemens.com/ic10

Industry Mall (Online ordering system)

https://mall.industry.siemens.com/mall/en/en/Catalog/product?mlfb=3RU2146-4MB0

Cax online generator

http://support.automation.siemens.com/WW/CAXorder/default.aspx?lang=en&mlfb=3RU2146-4MB0

Service&Support (Manuals, Certificates, Characteristics, FAQs,...)

https://support.industry.siemens.com/cs/ww/en/ps/3RU2146-4MB0

Image database (product images, 2D dimension drawings, 3D models, device circuit diagrams, EPLAN macros, ...)

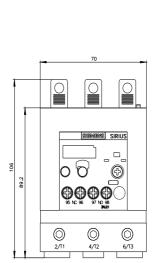
http://www.automation.siemens.com/bilddb/cax\_de.aspx?mlfb=3RU2146-4MB0&lang=en

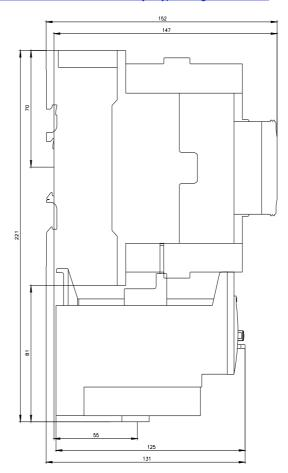
Characteristic: Tripping characteristics, I²t, Let-through current

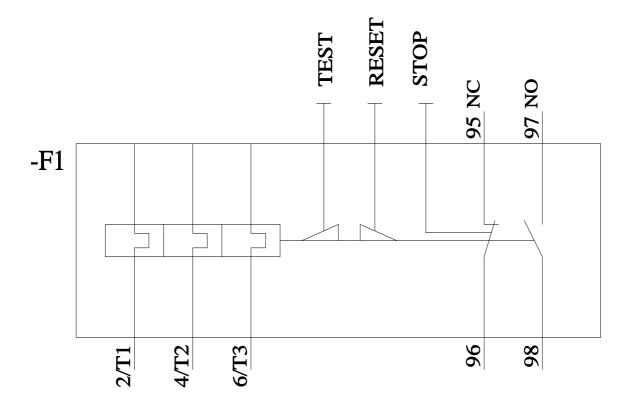
https://support.industry.siemens.com/cs/ww/en/ps/3RU2146-4MB0/char

Further characteristics (e.g. electrical endurance, switching frequency)

http://www.automation.siemens.com/bilddb/index.aspx?view=Search&mlfb=3RU2146-4MB0&objecttype=14&gridview=view1







last modified: 9/5/2023 🖸