IEC Appliance Inlet C20 with Filter, Circuit Breaker TA45 (recessed)



Standard- or Medical-Filter







70° C



- Panel Mount:

Screw-on mounting from front side

- 3 Functions:

Appliance Inlet Protection class I, circuit breaker type TA45 2-pole, Line filter in standard and medical version

- Quick connect terminals 6.3 x 0.8 mm

Approvals

- VDE Certificate Number: 40001520

- UL File Number: E72928







Characteristics

- All single elements are already wired
- Line switch non-illuminated
- With EMC-shield
- Suitable for use in equipment according to IEC/UL 60950 Suitable for use in medical equipment according to IEC/UL 60601-1

Other versions on request

- Variant with notch for V-Lock mating Cordsets

References

Alternative: version without line filter EF11

Alternative: Standard version

Weblinks

pdf-datasheet, html-datasheet, General Product Information, RoHS, CHINA-RoHS, REACH, Mating Connectors, e-Shop, SCHURTER-Stock-Check, Distributor-Stock-Check, Accessories

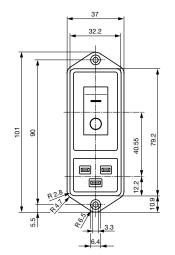
Newly available variants corresponding to V-Lock mating cordset. The connector is equipped with a notch intended for use with the latching cordset. The cord latching system prevents against accidental removal of the cordset.

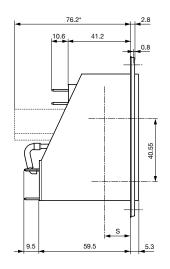
Technical Data

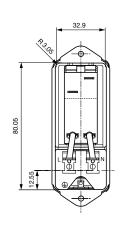
Ratings IEC	12 - 16 A @ Ta 40 °C / 250 VAC; 50 Hz	
Ratings UL/CSA	12 - 20 A @ Ta 40 °C / 250 VAC; 60 Hz	
Leakage Current	standard < 0.5 mA (250 V / 60 Hz)	
	medical < 5 μA (250 V / 60 Hz)	
Dielectric Strength	> 1.7 kVDC between L-N	
	> 2.7 kVDC between L/N-PE	
	Test voltage (2 sec)	
Allowable Operation Temp.	-10 °C to 55 °C	
Climatic Category	10/055/21 acc. to IEC 60068-1	
Degree of Protection	from front side IP 40 acc. to IEC 60529	
Protection Class	Suitable for appliances with protection	
	class I acc. to IEC 61140	
Terminal	Quick connect terminals 6.3 x 0.8 mm	
Panel Thickness s	Screw: max 8 mm	
	Mounting screw torque max 0.5 Nm	
Material: Housing	Thermoplastic, black, UL 94V-0	

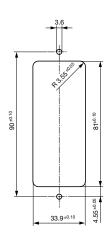
Appliance-Inlet/-Outlet	C20 acc. to IEC 60320, UL 498, CSA C22.2 no. 42 (for cold conditions) pin-temperature 70 °C, 16A, Protection Class I
Circuit Breakers	Acc. IEC/EN 60934, UL 1077, CSA 22.2 no. 235 2-pole rocker switch, illuminated or non-illuminated. Optional with undervoltage-or remote trip release Short circuit capacity lcn: at ln < 3A/240VAC : 10 x ln at ln ≥ 3A/240VAC : 300A
Line Switch	Rocker switch 2-pole, non-illuminated or illuminated, acc. to IEC 61058-1 Technical Details
Line Filter	Standard and Medical Version, IEC 60939, UL 1283, CSA C22.2 no. 8 Technical Details
MTBF	> 100'000h acc. to MIL-HB-217 F

Dimension









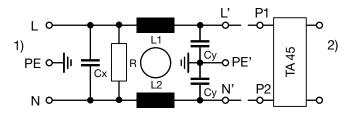
Technical Data of Filter-Components

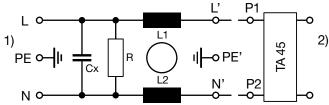
Rated Current [A]	Filter-Type	Inductances L [mH]	Capacitance CX [nF]	Capacitance CY [nF]	R [M Ω]
12	Standard Version	2 x 0.8	100	2.2	1
16	Standard Version	2 x 0.6	100	2.2	1
20	Standard Version	2 x 0.3	100	2.2	1
12	Medical Version (M5)	2 x 0.8	100	-	1
16	Medical Version (M5)	2 x 0.6	100	-	1
20	Medical Version (M5)	2 x 0.3	100	-	1

Diagrams

Standard version

Medical version



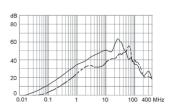


1) Line 1) Line 2) Load 2) Load

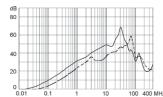
Attenuation Loss

Standard version

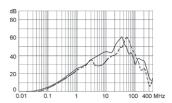
12 A



16 A



20 A



- - - - differential mode _____ common mode

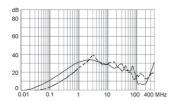
 $^{^{\}star}$ --- Version TA45 with undervoltage release

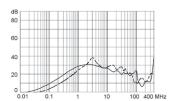
Medical version (M5)

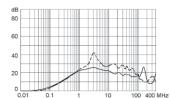
12 A

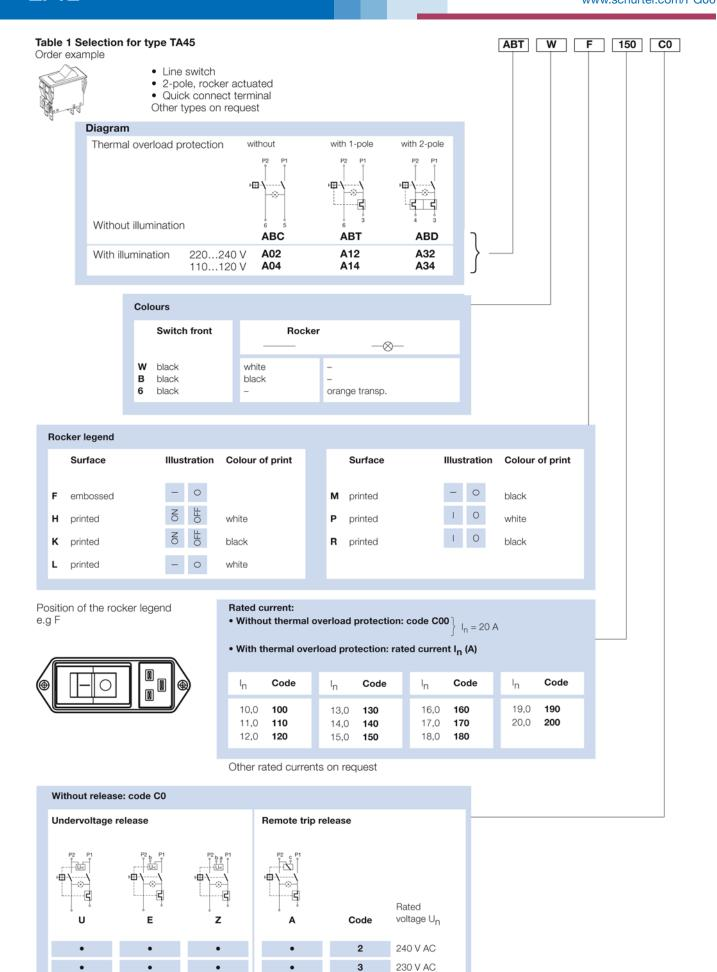








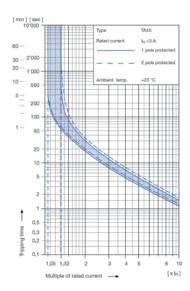




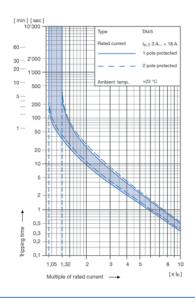
120 V AC

Technical data (continued) Circuit breaker

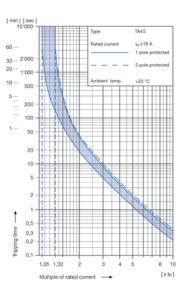
Tripping characteristics $I_n < 3 A$



Tripping characteristics $I_n \ge 3... < 18 A$



Tripping characteristics $I_n \ge 18 A$



1) Effect of ambient temperature

The unit is calibrated for an ambient temperature of +23 °C. To determine the rated current for a lower or higher ambient temperature, use a correction factor from the table on the right side:

* Ambient temperature [°C]	Correction factor
-10	0,89
-5	0,91
0	0,92
+23	1,00
+30	1,03
+40	1,08
+55	1,16

* Temperature must be measured at the rear of the breaker next to the terminals after equipment operating temperature has been reached.

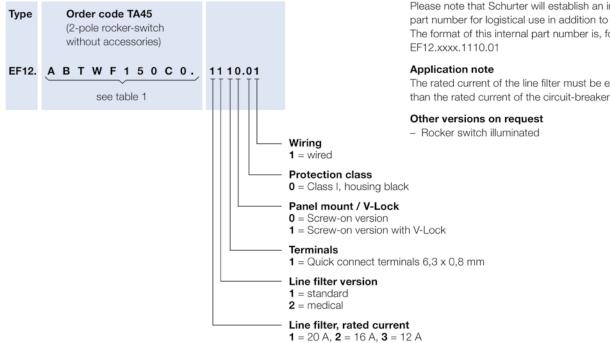
1) Example

+40 °C ambient temperature

Rated current at +23 °C	6,0 A
Ambient temperature	+40 °C
Correction factor	1,08
Chosen rated current at	

 $6 A \times 1,08 = 6,5 A$

Order code for EF12 (order example)



Please note that Schurter will establish an internal new part number for logistical use in addition to the order code. The format of this internal part number is, for example

The rated current of the line filter must be equal or higher

Packaging unit

16 Pcs

Accessories

Description



Assorted Covers Rear Cover



Cord retaining kits
Cord retaining strain relief

Mating Outlets/Connectors

Category / Description



Connector Overview complete

IEC Connector C19, Rewireable, Straight	4795
IEC Connector C19, Rewireable, Angled	4790
IEC Connector C19, Rewireable, Straight	0104U

Connector further types to EF12

Mating Outlets/Connectors shuttered



Power Cord Overview complete

Overview Power Cord with IEC Appliance Connector C19, V-Lock, straight

VAC19KS

Power Cord further types to EF12

