

MOTOR PROTECTION CIRCUIT BREAKER, IEC BREAKING CAPACITY ICU 100KA AT 400V, 0.1...0.16A



Product type designation				Motor protective circu breaker SM1P
Electrical features				
Number of poles			nr.	3
Magnetic protection				yes
Thermal protection				yes
Phase failure detection				yes
Rated insulation voltage U	Ji IEC/EN		V	690
Rated impulse withstand	voltage Uimp		kV	6
Rated frequency			Hz	50/60
Thermal trip adjustment ra	ange			0.10.16
Rated current (In)			Α	0.16
Magnetic tripping				10 x ln
Total power dissipation			W	2.07
Operational short-circuit o	current breaking capacity (Ics) at AC			
		230V	kA	100
		400V	kA	100
		440V	kA	100
		500V	kA	100
		690V	kA	100
/laximum short-circuit cur	rent breaking capacity (Icu) at AC			
		230V	kA	100
		400V	kA	100
		440V	kA	100
		500V	kA	100
		690V	kA	100
ripping class				10A
EC Utilization category				Α
Operations				
Mechanical life			cycles	100000
Electrical life			cycles	100000
Mechanical features				
Fightening torque for term	ninals			
		min	Nm	2.5
		max	Nm	3
		min	lbin	1.8
			lbin	2.2
Max number of wires simu		max		
	ultaneously connectable	max	nr.	2
	<u> </u>	max		2
	ultaneously connectable AWG/Kcmil	max		
	<u> </u>	max		16
	AWG/Kcmil			
	<u> </u>	min	nr.	16 8
	AWG/Kcmil Flexible w/o lug conductor section	min		16
	AWG/Kcmil	min max	nr.	16 8
	AWG/Kcmil Flexible w/o lug conductor section Flexible c/w lug conductor section	min max	nr.	16 8
	AWG/Kcmil Flexible w/o lug conductor section	min max min	nr. mm²	16 8 1
Conductor section	AWG/Kcmil Flexible w/o lug conductor section Flexible c/w lug conductor section	min max min	nr. mm²	16 8 1 1
Conductor section Screwdriver	AWG/Kcmil Flexible w/o lug conductor section Flexible c/w lug conductor section Flexible with insulated spade lug conductor section	min max min min	nr. mm² mm²	16 8 1 1 1 PH2
Conductor section Screwdriver Power terminal protection	AWG/Kcmil Flexible w/o lug conductor section Flexible c/w lug conductor section	min max min min	nr. mm² mm²	16 8 1 1
Conductor section Screwdriver Power terminal protection	AWG/Kcmil Flexible w/o lug conductor section Flexible c/w lug conductor section Flexible with insulated spade lug conductor section	min max min min	nr. mm² mm²	16 8 1 1 1 PH2
Conductor section Screwdriver Power terminal protection Cable stripping lenght	AWG/Kcmil Flexible w/o lug conductor section Flexible c/w lug conductor section Flexible with insulated spade lug conductor section	min max min min	nr. mm² mm²	16 8 1 1 1 PH2
Conductor section Screwdriver Power terminal protection Cable stripping lenght	AWG/Kcmil Flexible w/o lug conductor section Flexible c/w lug conductor section Flexible with insulated spade lug conductor section	min max min min	mm² mm² mm²	16 8 1 1 1 1 PH2 IP20
Conductor section Screwdriver Power terminal protection Cable stripping lenght	AWG/Kcmil Flexible w/o lug conductor section Flexible c/w lug conductor section Flexible with insulated spade lug conductor section	min max min min	mm² mm² mm²	16 8 1 1 1 1 PH2 IP20
Conductor section Screwdriver Power terminal protection Cable stripping lenght	AWG/Kcmil Flexible w/o lug conductor section Flexible c/w lug conductor section Flexible with insulated spade lug conductor section	min max min min	mm² mm² mm²	16 8 1 1 1 1 PH2 IP20
Conductor section Screwdriver Power terminal protection Cable stripping lenght	AWG/Kcmil Flexible w/o lug conductor section Flexible c/w lug conductor section Flexible with insulated spade lug conductor section according to IEC/EN 60529	min max min min	mm² mm² mm²	16 8 1 1 1 1 PH2 IP20
Conductor section Screwdriver Power terminal protection Cable stripping lenght	AWG/Kcmil Flexible w/o lug conductor section Flexible c/w lug conductor section Flexible with insulated spade lug conductor section according to IEC/EN 60529	min max min min min	mm² mm² mm²	16 8 1 1 1 1 PH2 IP20
Conductor section Screwdriver Power terminal protection Cable stripping lenght	AWG/Kcmil Flexible w/o lug conductor section Flexible c/w lug conductor section Flexible with insulated spade lug conductor section according to IEC/EN 60529	min max min min min min min	mm² mm² mm²	16 8 1 1 1 1 PH2 IP20 1
Conductor section Screwdriver Power terminal protection Cable stripping lenght	AWG/Kcmil Flexible w/o lug conductor section Flexible c/w lug conductor section Flexible with insulated spade lug conductor section according to IEC/EN 60529 Operating temperature	min max min min min min min	mm² mm² mm²	16 8 1 1 1 1 PH2 IP20 1
Screwdriver Power terminal protection Cable stripping lenght Ambient conditions	AWG/Kcmil Flexible w/o lug conductor section Flexible c/w lug conductor section Flexible with insulated spade lug conductor section according to IEC/EN 60529 Operating temperature	min max min min min min min min min main circuit	mm² mm² mm² mm	16 8 1 1 1 1 PH2 IP20 1
Conductor section Screwdriver Power terminal protection Cable stripping lenght	AWG/Kcmil Flexible w/o lug conductor section Flexible c/w lug conductor section Flexible with insulated spade lug conductor section according to IEC/EN 60529 Operating temperature	min max min min min min min min min main circuit	mm² mm² mm² c c c c c c c c c c c c c c c c c c c	16 8 1 1 1 1 PH2 IP20 1
Screwdriver Power terminal protection Cable stripping lenght Ambient conditions	AWG/Kcmil Flexible w/o lug conductor section Flexible c/w lug conductor section Flexible with insulated spade lug conductor section according to IEC/EN 60529 Operating temperature Storage temperature	min max min min min min min min min main circuit	mm² mm² mm² c c c c c c c c c c c c c c c c c c c	16 8 1 1 1 1 PH2 IP20 1
Conductor section Screwdriver	AWG/Kcmil Flexible w/o lug conductor section Flexible c/w lug conductor section Flexible with insulated spade lug conductor section according to IEC/EN 60529 Operating temperature Storage temperature	min max min min min min min min min min min main circuit	mm² mm² mm² mm °C °C °C	16 8 1 1 1 1 PH2 IP20 1



ENERGY AND AUTOMATION

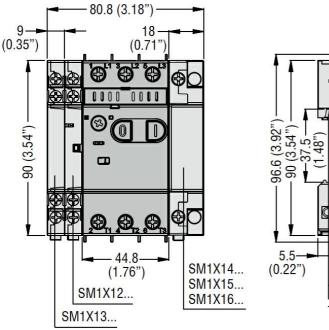
MOTOR PROTECTION CIRCUIT BREAKER, IEC BREAKING CAPACITY ICU 100KA AT 400V,

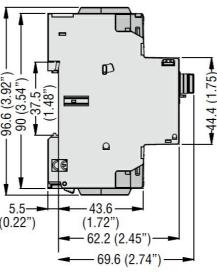
Operating position			
	normal		Vertical plan
	allowable		Any
Fixing			Screw / DIN rail 35mm
Weight		g	280
UL technical data			
UL508 / UL60947-4-1 Manual Motor Controller - Short circuit current			
Motor Disconnect			
	at 240V	kA	50
	at 480V	kA	50
	at 600V	kA	50
	protection		Fuse or CB
Group Motor Installation			
	at 240V	kA	50
	at 480V	kA	50
	at 600V	kA	50
	protection		Fuse or CB
Tap Conductor Protection			
	at 480Y/277V	kA	50
	at 600Y/347V	kA	50

UL508 / UL 60947-4-1 Manual Self Protected Combination Motor Controller (Type E) Short circuit current

UL508 / UL 60947-4-1 Manual Self Protected Combination Motor @ntroller5(Type E) Short-circuit cur UL508 / UL 60947-4-1 Manual Self Protected Combination Motor IC/Introller5(Type E) Short-circuit cur UL508 / UL 60947-4-1 Manual Self Protected Combination Motor (Controller) Short-circuit cur

	020007 02 00047 4 1 Marida Cell 1 Tolected Combination Me		olicio a ype L) offort olloan car
Maximum UL/CSA horsepower ratings single-phase			_
	at 110V-120V	hp	-
	at 220V-240V	hp	-
Maximum UL/CSA horsepower ratings three-phase, 3-pole			
	at 200V-208V	hp	-
	at 220V-240V	hp	-
	at 440V-480V	hp	-
	at 550V-600V	qd	-

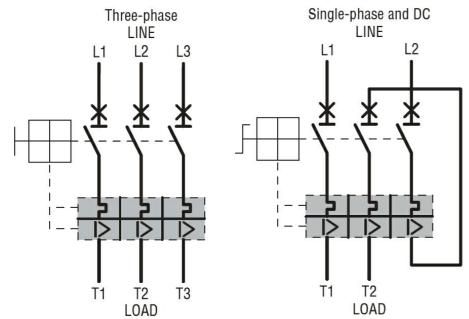




Wiring diagram

ENERGY AND AUTOMATION

MOTOR PROTECTION CIRCUIT BREAKER, IEC BREAKING CAPACITY ICU 100KA AT 400V,



0	
Certifications and complia	nce
Certifications	
	CSA C22.2 n° 14
	IEC/EN 60947-1
	IEC/EN 60947-2
	IEC/EN 60947-4-1
	UL508
Compliance	
	cULus
	EAC

ETIM 6 classification