## **─ LCS75 Series**



# 75W CONVECTION COOLED

The LCS series of regulated output convection cooled AC-DC power supplies are designed to provide a cost effective solution for industrial electronics and technology applications. Features include output voltage adjustment, a power 'ON' LED, low stand-by power consumption, output short circuit protection, over current and over voltage protection. Applications include auxiliary power sources, security installations, lighting control, smart home or office control systems, ticketing and vending applications.

#### **Features**

- 75W convection cooled
- ITE & industrial approvals
- Integrated connector cover
- Class B conducted & radiated emissions
- Input voltage range 85-264VAC
- 300VAC withstand voltage for 5s
- Output voltages from 5V to 48VDC
- Efficiency to 91%
- Short circuit, overvoltage & overload protection
- Overvoltage category III
- Conformal coating option
- -30°C to +70°C operating temperature
- 3 year warranty

### **Models & Ratings**

Model Number(3)	Output Voltage		Output Current	Ripple & Noise	Efficiency <sup>(2)</sup>	Maximum	Power
Model Nulliber	Nominal	Adjustment Range <sup>(4)</sup>	Output Current	pk to pk <sup>(1)</sup>	Efficiency	Capacitive Load	Power
LCS75US05	5.0V	4.5 - 5.5V	14.0A	100mV	86%	10000µF	70W
LCS75US12	12.0V	10.2 - 13.8V	6.0A	120mV	88%	6000µF	72W
LCS75US15	15.0V	13.5 - 18.0V	5.0A	120mV	88%	5000μF	75W
LCS75US24	24.0V	21.6 - 28.8V	3.2A	150mV	90%	1500μF	77W
LCS75US36	36.0V	32.4 - 39.6V	2.1A	200mV	90%	1000μF	76W
LCS75US48	48.0V	43.2 - 52.8V	1.6A	200mV	91%	680µF	77W

#### Notes:

- $1.\ Ripple\ \&\ noise\ measured\ with\ 20MHz\ bandwidth\ and\ 47\mu F\ electrolytic\ capacitor\ in\ parallel\ with\ 0.1\mu F\ ceramic\ capacitor.$
- 2. Typical efficiencies measured at 230VAC full load.
- 3. Add suffix -E to model number to specify conformal coating option, MOQ applies, please contact sales.
- 4. Output power rating must not be exceeded.

#### **AC-DC POWER SUPPLIES**



#### **Applications**





Industrial Electronics

Technology

#### **Dimensions**

3.89" x 3.82" x 1.18" (99.0 x 97.0 x 30.0 mm)

# **Contract Series Contract S**

### Input

Characteristic	Minimum	Typical	Maximum	Units	Notes & Conditions
	85	115/230	264	VAC	Derate output power linearly from 100% at 100VAC to 80% at 85VAC
Input Voltage - Operating	120		373	VDC	Alternative input. Not to be used in addition to AC input. DC input not included in safety approvals, external DC rated fuse required. Derate output power linearly from 100% at 140VDC to 80% at 120VDC
Input Frequency	47	50/60	63	Hz	
Surge Withstand	300VAC for maximum 5s				
Innut Cument Full Load		2.0		۸	115VAC
Input Current - Full Load		1.0		А	230VAC
No Load Input Power			0.3	W	
Inrush Current		40			115VAC cold start at 25°C ambient
inrush Current		65		Α	230VAC cold start at 25°C ambient
Earth Leakage Current			0.75	mA	230VAC/50Hz (Typ)
Input Protection	T3.15A / 250VAC Internal fuse fitted in line				
Overvoltage Category	Category III, designed to meet EN61558				

### Output

Characteristic	Minimum	Typical	Maximum	Units	Notes & C	onditions
Output Voltage	5		48	VDC	See Mode	ls & Ratings table
Initial Cat Assume		±2		%	% Full load	LCS75US05
Initial Set Accuracy	±1 % Full load	Full load	All other models			
Voltage Adjustment			±10	%		
Minimum Load	0			А	No minimum load required	
Start Up Delay			300	ms	115/230VA	C full load
Hold Up Time		8			115VAC	
Hold Up Time		55		ms	230VAC	
Drift			±0.03	%	After 20 minutes warm up, 230VAC, 0°C to 50°C	
Line Regulation			±0.5	%	100-264VA	AC, full load
			±1	0/	U-100%	LCS75US05
Load Regulation			±0.5	%		All other models
Transient Response			10	%	Recovery step	within 1% in less than 3ms for a 50-75% and 75-50% load
Ripple & Noise	100		200	mV pk-pk	20MHz bandwidth and 47μF electrolytic capacitor in parallel with 0.1μF ceramic capacitor. See Models & Ratings table	
Over/Undershoot			10	%	Full load	
			6.3		LCS75US05	05
			16.2		LCS75US	12
			21.75		LCS75US	
Overvoltage Protection			33.6	VDC	LCS75US2	Auto recovery
			50.0		LCS75US	36
			60.0		LCS75US	48
Overload Protection	110		200	%	Nominal output current, auto recovery	
Temperature Coefficient		±0.03		%/°C		•
Short Circuit Protection			5	s	Trip and re	start, auto recovery

# **CS75** Series

#### General

Characteristic	Minimum	Typical	Maximum	Units	Notes & Conditions
Efficiency		88		%	230VAC Full load (see Models & Ratings table)
Isolation: Input to Output	4000			VAC	
Input to Ground	2000			VAC	Class I construction
Output to Ground	tput to Ground 1250			VAC	
Switching Frequency		65		kHz	
Power Density			2.78	W/in³	
Mean Time Between Failure	300			khrs	MIL-HDBK-217F, Notice 2 +25°C GB
Weight		0.485 (220)		lb(g)	
Case Material	Aluminium chassis with vented galvanized steel cover				
Conformal Coating Option	Acrylic resin, UL94V-0 rated, certified (UL No. E351072), minimum 30µm coating thickness. Add suffix -E to part number				

### Environmental

Characteristic	Minimum	Typical	Maximum	Units	Notes & Conditions
Operating Temperature	-30		+70	°C	See derating curve
Storage Temperature	-40		+85	°C	
Cooling	Natural convection				
Humidity	5		90	%RH	Non-condensing
Operating Altitude			5000	m	
Shock and Vibration	Tested according to EN60068-2-27, 10 - 500Hz, 5g (1H) for each X, Y and Z plane				

### EMC: Emissions

Phenomenon	Standard	Test Level	Notes & Conditions
Conducted	EN55032	Class B	
Radiated	EN55032	Class B	
Harmonic Current	EN61000-3-2	Class A	

### **EMC: Immunity**

Phenomenon	Standard	Test Level	Criteria	Notes & Conditions
ESD Immunity	EN61000-4-2	3	Α	Contact ±6kV / Air ±8kV
Radiated Immunity	EN61000-4-3	3	А	10V/m
EFT	EN61000-4-4	3	А	±2kV
Surge	EN61000-4-5	Installation class 4	А	Line to line ±2kV, line to ground ±4kV
Conducted	EN61000-4-6	3	А	10Vrms
Dips	EN61000-4-11	Dip. 100% (0VAC), 10ms Dip. 100% (0VAC), 20ms Dip. 60% (88VAC), 200ms Dip. 30% (154VAC), 500ms Dip. 20% (176VAC), 5000ms	А	
Interrupt		Int. 100% (0VAC), 5000ms	В	0%, 70%

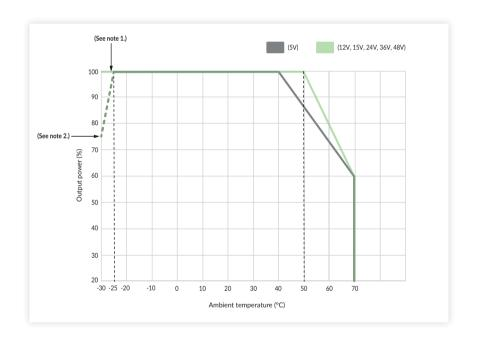


### **Safety Approvals**

Safety Agency	Standard	Notes & Conditions
UL	UL62368-1	Information Technology
TUV	EN62368-1	Information Technology
CE	LVD	

### **Application Notes**

#### **Temperature Derating**

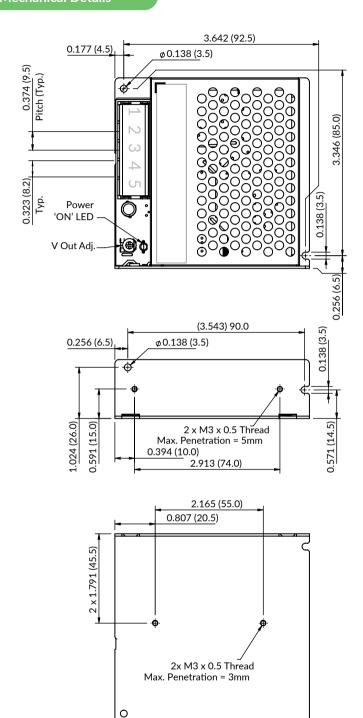


#### Notes:

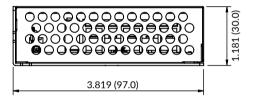
- 1. With 230VAC or 140VDC input no derating below -25°C
- 2. With input at 100VAC or 120VDC derate output power to 75%

## 

#### **Mechanical Details**



3.898 (99.0)



Pin-Out			
Pin Function			
1	AC(L)		
2	AC(N)		
3			
4	-Vo		
5	+Vo		

Connector torque: M3.5, 0.8Nm

#### Notes:

- 1. All dimensions are in inches (mm).
- 2. Tightening torque: M3, 0.4Nm fixings
- 3. General tolerances: ±0.039 (±1.00)
- 4. Chassis must be connected to protective earth.