SIEMENS

Product data sheet 3RT1336-1AU00



CONTACTOR, AC-1 60 A, AC 240 V, 50 HZ, 4-POLE, SIZE S2, SCREW CONNECTION

General details:		
Product brand name		SIRIUS
product designation		power contactor
Size of the contactor		S2
Protection class IP / on the front		IP00
Degree of pollution		3
Installation altitude / at a height over sea level / maximum	m	2,000
Ambient temperature / during operating	°C	-25 +60
Active power loss / per conductor / typical	W	5
Item designation		
according to DIN EN 61346-2		Q
 according to DIN 40719 extendable after IEC 204-2 / according to IEC 750 		К
Mechanical operating cycles as operating time		
of the contactor / typical		10,000,000
of the contactor with added auxiliary switch block / typical		10,000,000
 of the contactor with added electronics-compatible auxiliary switch block / typical 		5,000,000

Main circuit:

Number of poles / for main current circuit

4

Number of NC contacts / for main contacts		0
Number of NO contacts / for main contacts		4
Operating current / at AC-1 / at 400 V / at 40 °C ambient temperature / rated value	А	60
Operating current / at AC-1 / at 400 V / at 60 °C ambient temperature / rated value	А	55
Operating current		
• at AC-3 / at 400 V / rated value	Α	26
with 1 current path		
• at DC-1		
• at 24 V / rated value	Α	50
• at 110 V / rated value	Α	4.5
• at DC-3 / at DC-5		
• at 24 V / rated value	Α	20
• at 110 V / rated value	Α	2.5
• with 2 current paths in series		
• at DC-1		
• at 24 V / rated value	Α	50
• at 110 V / rated value	Α	45
• at DC-3 / at DC-5		
• at 24 V / rated value	Α	45
• at 110 V / rated value	Α	25
• with 3 current paths in series		
• at DC-1		
• at 24 V / rated value	Α	50
• at 110 V / rated value	Α	45
• at DC-3 / at DC-5		
• at 24 V / rated value	А	45
• at 110 V / rated value	А	45
Service power		
• at AC-1 / at 400 V / rated value	kW	39
• at AC-2 / at 400 V / rated value	kW	11
• at AC-3		
• at 400 V / rated value	kW	11

Control circuit:		
Design of activation		conventional
Type of voltage / of the controlled supply voltage		AC
Control supply voltage frequency		
• 1 / rated value	Hz	50
Control supply voltage / 1		

• at 50 Hz / for AC		
rated value	V	240

Auxiliary circuit:		
Contact reliability / of the auxiliary contacts		1 faulty switching per 100 million (17 V, 1 mA)
Number of NC contacts / for auxiliary contacts		
• instantaneous switching		0
lagging switching		0
Number of NO contacts / for auxiliary contacts		
• instantaneous switching		0
leading switching		0
Operating current / of the auxiliary contacts		
• at AC-12 / maximum	Α	10
• at AC-15		
• at 230 V	Α	6
• at 400 V	Α	3
• at DC-12		
• at 60 V	Α	6
• at 110 V	Α	3
• at 220 V	Α	1
• at DC-13		
• at 24 V	Α	10
• at 60 V	Α	2
• at 110 V	Α	1
• at 220 V	А	0.3

Short-circuit:	
Design of the fuse link	
• for short-circuit protection of the auxiliary switch / required	fuse gL/gG: 10 A
• for short-circuit protection of the main circuit	
 with type of assignment 1 / required 	fuse gL/gG: 160 A
• at type of coordination 2 / required	fuse gL/gG: 63 A

Installation/mounting/dimensions:		
Type of mounting		screw and snap-on mounting onto 35 mm standard mounting rail according to DIN EN 50022
series installation		Yes
Width	mm	73
Height	mm	112
Depth	mm	115
Distance, to be maintained, to earthed part / sidewards	mm	6

Connection type:

Design of the electrical connection

- for main current circuit
- for auxiliary and control current circuit

screw-type terminals

screw-type terminals

Certificates/approvals:

General Product Approval

Functional Safety / Safety of Machinery **Test Certificates**





ROSTEST



SUVA

Manufacturer

Shipping Approval











other

Manufacturer

other

Further information:

Information- and Downloadcenter (Catalogs, Brochures,...)

http://www.siemens.com/industrial-controls/catalogs

Industry Mall (Online ordering system)

http://www.siemens.com/industrial-controls/mall

CAx-Online-Generator

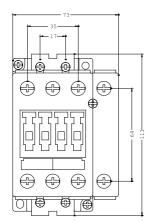
http://www.siemens.com/cax

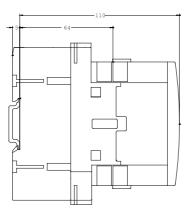
 ${\bf Service \& Support \ (Manuals, \, Certificates, \, Characteristics, \, FAQs, ...)}$

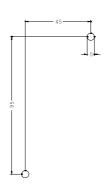
http://support.automation.siemens.com/WW/view/en/3RT1336-1AU00/all

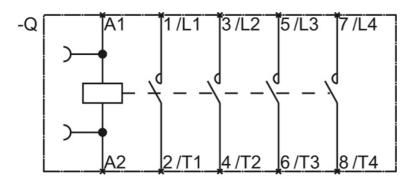
 $Image\ database\ (product\ images,\ 2D\ dimension\ drawings,\ 3D\ models,\ device\ circuit\ diagrams,\ ...)$

 $\underline{\text{http://www.automation.siemens.com/bilddb/cax_en.aspx?mlfb=3RT1336-1AU00}$









last change: Sep 30, 2011