
Product Environmental Profile

6A 2-3 PIN SOCKET SHUTTERED - WH







General information

Representative product 6A 2-3 PIN SOCKET SHUTTERED - WH -X2005 WH

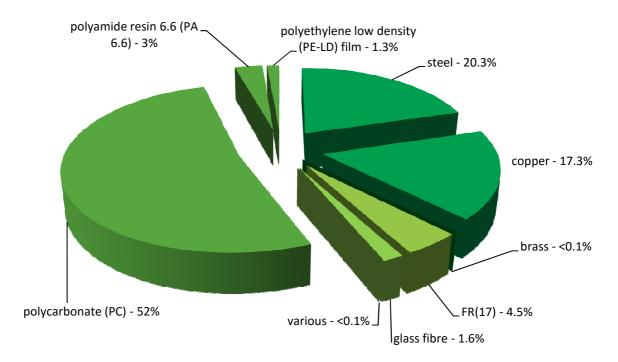
Description of the product Connect the appliance into main circuit

Functional unit

Connect/Disconnect during 20 years the plug of a load consuming 6A under a voltage of 240V while protecting the user from direct contact with live parts and with a protection class IP21.

Constituent materials

Reference product mass 27 g including the product, its packaging and additional elements and accessories



Substance assessment

Products of this range are designed in conformity with the requirements of the RoHS directive (European Directive 2011/65/EU of 8 June 2011) and do not contain, or only contain in the authorised proportions, lead, mercury, cadmium, hexavalent chromium or flame retardants (polybrominated biphenyls - PBB, polybrominated diphenyl ethers - PBDE) as mentioned in the Directive

As the products of the range are designed in accordance with the RoHS Directive (European Directive 2002/95/EC of 27 January 2003), they can be incorporated without any restriction in an assembly or an installation subject to this Directive.

Details of ROHS and REACH substances information are available on the Schneider-Electric Green Premium website http://www2.schneider-electric.com/sites/corporate/en/products-services/green-premium/green-premium.page

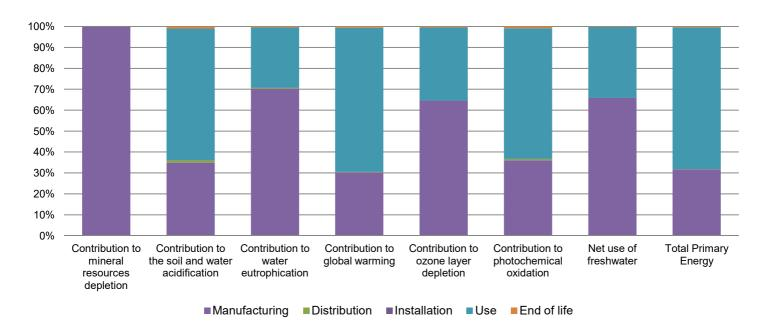
Additional environmental information

The 6A 2-3 PIN SOCKET SHUTTERED - WH presents the following relevent environmental aspects						
Manufacturing	Manufactured at a Schneider Electric production site ISO14001 certified					
	Weight and volume of the packaging optimized, based on the European Union's packaging directive					
Distribution	Packaging weight is 0.3 g, consisting of PE film (0.3g)					
	Product distribution optimised by setting up local distribution centres					
Installation	Reference X2005 WH does not require any installation operations.					
Use	The product does not require special maintenance operations.					
	End of life optimized to decrease the amount of waste and allow recovery of the product components and materials					
	This product contains Plastic parts with brominated FR(7.91g) that should be separated from the stream of waste so as to optimize end-of-life treatment.					
End of life	The location of these components and other recommendations are given in the End of Life Instruction document which is available on the Schneider-Electric Green Premium website					
	http://www2.schneider-electric.com/sites/corporate/en/products-services/green-premium/green-premium.page					
	Based on "ECO'DEEE recyclability and recoverability calculation method" Recyclability potential: 63% (version V1, 20 Sep. 2008 presented to the French Agency for Environment and Energy Management: ADEME).					

Environmental impacts

Reference life time	20 years						
Product category	Passive products - non-continuous operation						
Installation elements	No special components needed						
	Product dissipation is 0.0064 W full load, loading rate is 30% and service uptime percentage is 30%						
Geographical representativeness	India						
Technological representativeness	Connect the appliance into main circuit						
	Manufacturing	Installation	Use	End of life			
Energy model used	Energy model used: India	Electricity mix; AC; consumption mix, at consumer; 230V; IN	Electricity mix; AC; consumption mix, at consumer; 230V; IN	Electricity mix; AC; consumption mix, at consumer; 230V; IN			

Compulsory indicators	6A 2-3 PIN SOCKET SHUTTERED - WH - X2005 WH						
Impact indicators	Unit	Total	Manufacturing	Distribution	Installation	Use	End of Life
Contribution to mineral resources depletion	kg Sb eq	7.65E-06	7.65E-06	0*	0*	2.54E-09	0*
Contribution to the soil and water acidification	kg SO ₂ eq	8.10E-04	2.82E-04	1.01E-05	9.63E-08	5.09E-04	7.74E-06
Contribution to water eutrophication	kg PO ₄ ³⁻ eq	4.71E-04	3.31E-04	2.34E-06	0*	1.36E-04	2.12E-06
Contribution to global warming	kg CO ₂ eq	7.06E-01	2.14E-01	2.17E-03	0*	4.87E-01	3.89E-03
Contribution to ozone layer depletion	kg CFC11 eq	3.87E-08	2.50E-08	4.38E-12	0*	1.35E-08	1.70E-10
Contribution to photochemical oxidation	kg C ₂ H ₄ eq	1.04E-04	3.75E-05	7.32E-07	0*	6.50E-05	8.12E-07
Resources use	Unit	Total	Manufacturing	Distribution	Installation	Use	End of Life
Net use of freshwater	m3	1.57E-03	1.04E-03	1.94E-07	0*	5.32E-04	3.47E-06
Total Primary Energy	MJ	1.21E+01	3.82E+00	3.06E-02	0*	8.18E+00	4.20E-02



Optional indicators		6A 2-3 PIN S	OCKET SHUTTE	RED - WH - X2	005 WH		
Impact indicators	Unit	Total	Manufacturing	Distribution	Installation	Use	End of Life
Contribution to fossil resources depletion	MJ	1.04E+01	2.72E+00	3.04E-02	0*	7.63E+00	3.45E-02
Contribution to air pollution	m³	7.01E+01	2.15E+01	1.02E-01	0*	4.82E+01	2.73E-01
Contribution to water pollution	m³	1.19E+02	9.44E+01	3.56E-01	0*	2.44E+01	3.24E-01
Resources use	Unit	Total	Manufacturing	Distribution	Installation	Use	End of Life
Use of secondary material	kg	4.94E-03	4.94E-03	0*	0*	0*	0*
Total use of renewable primary energy resources	MJ	3.60E-01	1.00E-02	4.08E-05	0*	3.50E-01	4.21E-05
Total use of non-renewable primary energy resources	MJ	1.17E+01	3.81E+00	3.05E-02	0*	7.83E+00	4.19E-02
Use of renewable primary energy excluding renewable primary energy used as raw material	MJ	3.60E-01	1.00E-02	4.08E-05	0*	3.50E-01	4.21E-05
Use of renewable primary energy resources used as raw material	MJ	0.00E+00	0*	0*	0*	0*	0*
Use of non renewable primary energy excluding non renewable primary energy used as raw material	MJ	1.12E+01	3.27E+00	3.05E-02	0*	7.83E+00	4.19E-02
Use of non renewable primary energy resources used as raw material	MJ	5.38E-01	5.38E-01	0*	0*	0*	0*
Use of non renewable secondary fuels	MJ	0.00E+00	0*	0*	0*	0*	0*
Use of renewable secondary fuels	MJ	0.00E+00	0*	0*	0*	0*	0*
Waste categories	Unit	Total	Manufacturing	Distribution	Installation	Use	End of Life
Hazardous waste disposed	kg	7.13E-01	6.63E-01	0*	3.64E-04	1.46E-02	3.55E-02
Non hazardous waste disposed	kg	1.20E-01	3.91E-02	7.69E-05	0*	8.07E-02	1.16E-04
Radioactive waste disposed	kg	3.00E-05	2.40E-05	5.47E-08	0*	5.74E-06	1.82E-07
Other environmental information	Unit	Total	Manufacturing	Distribution	Installation	Use	End of Life
Materials for recycling	kg	1.91E-02	2.42E-03	0*	2.97E-04	0*	1.63E-02
Components for reuse	kg	0.00E+00	0*	0*	0*	0*	0*
Materials for energy recovery	kg	5.58E-04	7.09E-05	0*	3.30E-06	0*	4.84E-04
Exported Energy	MJ	0.00E+00	0*	0*	0*	0*	0*

^{*} represents less than 0.01% of the total life cycle of the reference flow

Life cycle assessment performed with EIME version EIME v5.5, database version 2015-04.

The end of life phase is the life cycle phase which has the greatest impact on the majority of environmental indicators (based on compulsory indicators).

Please note that the values given above are only valid within the context specified and cannot be used directly to draw up the environmental assessment of an installation.

Registration N°SCHN-00065-V01.01-ENDrafting rulesPCR-ed3-EN-2015 04 02Verifier accreditation N°VH08Supplemented byPSR-0005-ed1-EN -2012 12 11Date of issue04-2016Information and reference documents
Validity periodwww.pep-ecopassport.org

Independent verification of the declaration and data, in compliance with ISO 14025: 2010

Internal External X

The PCR review was conducted by a panel of experts chaired by Philippe Osset (SOLINNEN)

The elements of the present PEP cannot be compared with elements from another program.

Document in compliance with ISO 14025 : 2010 « Environmental labels and declarations. Type III environmental declarations »



Schneider Electric Industries SAS

Country Customer Care Center:

 ${\it http://www2.schneiderelectric.com/sites/corporate/en/support/operations/local-operations/local-operations.page}$

35, rue Joseph Monier

CS 30323

F- 92506 Rueil Malmaison Cedex

RCS Nanterre 954 503 439 Capital social 896 313 776 €

www.schneider-electric.com

Published by Schneider Electric

SCHN-00065-V01.01-EN © 2015 - Schneider Electric – All rights reserved

04-2016