SIEMENS

Data sheet 3UF7013-1AU00-0



Basic unit SIMOCODE pro V EIP, EtherNet/IP, medium redundancy DLR, Web server, transmission rate 100 Mbps, 2 x bus connection via RJ45, 4I/3O freely parameterizable, Us: 110...240 V AC/DC, input for thermistor connection Monostable relay outputs, expandable by extension modules

product brand name	SIRIUS
product designation	Motor management system
design of the product	basic unit 3
product type designation	SIMOCODE pro V EIP
General technical data	
product function	
 bus communication 	Yes
 data acquisition function 	Yes
 diagnostics function 	Yes
 password protection 	Yes
• test function	Yes
maintenance function	Yes
product component	
 input for thermistor connection 	Yes
• digital input	Yes
 input for analog temperature sensors 	No
 input for ground fault detection 	No
relay output	Yes
product extension	
 temperature monitoring module 	Yes
 current measuring module 	Yes
 current/voltage measuring module 	Yes
• fail-safe digital I/O module	Yes
 ground-fault monitoring module 	Yes
 control unit with display 	Yes
• control unit	Yes
analog I/O module	Yes
apparent power consumption	8.3 VA
consumed active power	4.8 W
insulation voltage with degree of pollution 3 at AC rated value	300 V
surge voltage resistance rated value	4 000 V
protection class IP	IP20
shock resistance	
• according to IEC 60068-2-27	15g / 11 ms
switching capacity current of the NO contacts of the relay outputs at AC-15	
• at 24 V	6 A
• at 120 V	6 A
• at 230 V	3 A
switching capacity current of the NO contacts of the relay outputs at DC-13	

24 \	0.4
• at 24 V	2 A
• at 60 V	0.55 A
• at 125 V	0.25 A
mechanical service life (operating cycles) typical	10 000 000
electrical endurance (operating cycles) typical	100 000
buffering time in the event of power failure	0.02 s
reference code according to IEC 81346-2	F
continuous current of the NO contacts of the relay outputs	
● at 50 °C	6 A
• at 60 °C	5 A
type of input characteristic	Type 1 in accordance with EN 61131-2
Substance Prohibitance (Date)	03/01/2017
SVHC substance name	Blei - 7439-92-1 Bleimonoxid (Bleioxid) - 1317-36-8 Bleititanzirkonoxid - 12626-81-2 2,2',6,6'-Tetrabrom-4,4'-isopropylidendi - 79-94-7
certificate of suitability	
• IECEx	Yes; IECEx PTB 18.0004X
 according to ATEX directive 2014/34/EU 	BVS 06 ATEX F001, PTB 18 ATEX 5003 X
 acc. to Equipment and Protective System Intended for Use in Potentially Explosive Atmospheres Regulations 2016 (S.I. 2016 No.1107) 	ITS21UKEX0464, ITS21UKEX0455X
according to UKCA	ITS21UKEX0464, ITS21UKEX0455X
explosion device group and category according to ATEX directive 2014/34/EU	II (2) G, II (2) D, I (M2) / I (1G/M2), II (1/2) G, II (1G/2D)
Electromagnetic compatibility	
EMC emitted interference according to IEC 60947-1	class A
EMC immunity according to IEC 60947-1	corresponds to degree of severity 3
conducted interference	
 due to burst according to IEC 61000-4-4 	2 kV (power ports) / 1 kV (signal ports)
due to conductor-earth surge according to IEC 61000-4-5	2 kV
due to conductor-conductor surge according to IEC	1 kV
61000-4-5due to high-frequency radiation according to IEC 61000-	10 V
4-6	
field-based interference according to IEC 61000-4-3	10 V/m
electrostatic discharge according to IEC 61000-4-2	6 kV contact discharge / 8 kV air discharge
conducted HF interference emissions according to CISPR11	corresponds to degree of severity A
field-bound HF interference emission according to CISPR11	corresponds to degree of severity A
Inputs/ Outputs	
product function	
parameterizable inputs	Yes
parameterizable outputs	Yes
number of inputs	4
for thermistor connection	1
number of digital inputs with a common reference potential	4
digital input version	
• type 1 acc. to IEC 61131	Yes
input voltage at digital input at DC rated value	24 V
number of outputs	3
number of semiconductor outputs	0
number of outputs as contact-affected switching element	3
switching behavior	monostable
type of relay outputs	Monostable
wire length for digital signals maximum	300 m
wire length for thermistor connection	
with conductor cross-section = 0.5 mm² maximum	50 m
with conductor cross-section = 0.5 mm² maximum with conductor cross-section = 1.5 mm² maximum	150 m
with conductor cross-section = 1.5 mm² maximum with conductor cross-section = 2.5 mm² maximum	250 m
Protective and monitoring functions	200
product function	Vee
asymmetry detection	Yes

_	
 blocking current evaluation 	Yes
power factor monitoring	Yes
ground fault detection	Yes
phase failure detection	Yes
phase sequence recognition	Yes
voltage detection	Yes
 monitoring of number of start operations 	Yes
overvoltage detection	Yes
overcurrent detection 1 phase	Yes
undervoltage detection	Yes
undercurrent detection 1 phase	Yes
active power monitoring	Yes
product function	
current detection	Yes
overload protection	Yes
evaluation of thermistor motor protection	Yes
total cold resistance number of sensors in series maximum	1.5 kΩ
response value of thermoresistor	3 400 3 800 Ω
of the short-circuit control	9 Ω
release value of thermoresistor	1 500 1 650 Ω
Motor control functions	
product function	
parameterizable overload relay	Yes
parameterizable overload relay circuit breaker control	Yes
	Yes
direct start	Yes
• reverse starting	
• star-delta circuit	Yes
star-delta reversing circuit	Yes
Dahlander circuit	Yes
Dahlander reversing circuit	Yes
pole-changing switch circuit	Yes
pole-changing switch reversing circuit	Yes
• slide control	Yes
valve control	Yes
Communication/ Protocol	
protocol is supported	
PROFIBUS DP protocol	No
PROFINET IO protocol	No
PROFIsafe protocol	No
- Madhua DTII	
Modbus RTU	No
EtherNet/IP	No Yes
EtherNet/IP OPC UA Server	No Yes No
EtherNet/IPOPC UA ServerLLDP	No Yes No Yes
 EtherNet/IP OPC UA Server LLDP Address Resolution Protocol (ARP) 	No Yes No Yes
 EtherNet/IP OPC UA Server LLDP Address Resolution Protocol (ARP) SNMP 	No Yes No Yes Yes
 EtherNet/IP OPC UA Server LLDP Address Resolution Protocol (ARP) SNMP HTTPS 	No Yes No Yes Yes Yes No
 EtherNet/IP OPC UA Server LLDP Address Resolution Protocol (ARP) SNMP HTTPS NTP 	No Yes No Yes Yes Yes Yes Yes Yes
 EtherNet/IP OPC UA Server LLDP Address Resolution Protocol (ARP) SNMP HTTPS NTP Media Redundancy Protocol (MRP) 	No Yes No Yes Yes Yes No
 EtherNet/IP OPC UA Server LLDP Address Resolution Protocol (ARP) SNMP HTTPS NTP 	No Yes No Yes Yes Yes Yes Yes Yes
 EtherNet/IP OPC UA Server LLDP Address Resolution Protocol (ARP) SNMP HTTPS NTP Media Redundancy Protocol (MRP) 	No Yes No Yes Yes Yes Yes Yes Yes
EtherNet/IP OPC UA Server LLDP Address Resolution Protocol (ARP) SNMP HTTPS NTP Media Redundancy Protocol (MRP) number of interfaces	No Yes No Yes Yes Yes Yes No Yes No
EtherNet/IP OPC UA Server LLDP Address Resolution Protocol (ARP) SNMP HTTPS NTP Media Redundancy Protocol (MRP) number of interfaces according to PROFINET	No Yes No Yes Yes Yes Yes No No Yes No
EtherNet/IP OPC UA Server LLDP Address Resolution Protocol (ARP) SNMP HTTPS NTP Media Redundancy Protocol (MRP) number of interfaces according to PROFIBUS	No Yes No Yes Yes Yes Yes No O
EtherNet/IP OPC UA Server LLDP Address Resolution Protocol (ARP) SNMP HTTPS NTP Media Redundancy Protocol (MRP) number of interfaces according to PROFIBUS according to Ethernet/IP	No Yes No Yes Yes Yes Yes No O
EtherNet/IP OPC UA Server LLDP Address Resolution Protocol (ARP) SNMP HTTPS NTP Media Redundancy Protocol (MRP) number of interfaces according to PROFINET according to PROFIBUS according to Ethernet/IP product function	No Yes No Yes Yes Yes Yes No Yes No 2
EtherNet/IP OPC UA Server LLDP Address Resolution Protocol (ARP) SNMP HTTPS NTP Media Redundancy Protocol (MRP) number of interfaces according to PROFINET according to PROFIBUS according to Ethernet/IP product function web server	No Yes No Yes Yes Yes Yes No O O O O O O T Yes Yes
EtherNet/IP OPC UA Server LLDP Address Resolution Protocol (ARP) SNMP HTTPS NTP Media Redundancy Protocol (MRP) number of interfaces according to PROFINET according to PROFIBUS according to Ethernet/IP product function web server shared device	No Yes No Yes Yes Yes Yes No O O O O O O T Yes No
EtherNet/IP OPC UA Server LLDP Address Resolution Protocol (ARP) SNMP HTTPS NTP Media Redundancy Protocol (MRP) number of interfaces according to PROFINET according to PROFIBUS according to Ethernet/IP product function web server shared device at the Ethernet interface Autocrossover	No Yes No Yes Yes Yes Yes No O O O O O Yes No Yes No Yes
EtherNet/IP OPC UA Server LLDP Address Resolution Protocol (ARP) SNMP HTTPS NTP Media Redundancy Protocol (MRP) number of interfaces according to PROFINET according to PROFIBUS according to Ethernet/IP product function web server shared device at the Ethernet interface Autocrossover at the Ethernet interface Autonegotiation	No Yes No Yes Yes Yes Yes No O O O O Yes No Yes No Yes No O O O O O O O O O O O O O O O O O O
EtherNet/IP OPC UA Server LLDP Address Resolution Protocol (ARP) SNMP HTTPS NTP Media Redundancy Protocol (MRP) number of interfaces according to PROFINET according to PROFIBUS according to Ethernet/IP product function web server shared device at the Ethernet interface Autocrossover at the Ethernet interface Autosensing	No Yes No Yes Yes Yes Yes No O O O O Yes No Yes

a cupporte PROFloporay chutdown	No
supports PROFlenergy shutdown transfer rate maximum	No 100 Mbit/s
identification & maintenance function	100 IVIDIUS
	Ma
18M0 - device-specific information	No
I&M1 - higher level designation/location designation	No
I&M2 - installation date	No
• I&M3 - comment	No PM5
type of electrical connection of the communication interface	2x RJ45
Installation/ mounting/ dimensions	
mounting position	any
fastening method	screw and snap-on mounting
height	111 mm
width	45 mm
depth	124 mm
required spacing	
• top	40 mm
• bottom	40 mm
• left	0 mm
• right	0 mm
Connections/ Terminals	
product component removable terminal for auxiliary and	Yes
control circuit	
type of connectable conductor cross-sections	4 (0 7 4 0 0) 0 (0 7 0 7 0 7
• solid	1x (0.5 4.0 mm²), 2x (0.5 2.5 mm²)
 finely stranded with core end processing 	1x (0.5 2.5 mm²), 2x (0.5 1.5 mm²)
 for AWG cables solid 	1x (20 12), 2x (20 14)
for AWG cables stranded	1x (20 14), 2x (20 16)
tightening torque with screw-type terminals	0.8 1.2 N·m
tightening torque [lbf-in] with screw-type terminals	7 10.3 lbf·in
Ambient conditions	
installation altitude at height above sea level	
• 1 maximum	2 000 m
• 2 maximum	3 000 m; max. +50 °C (no protective separation)
• 3 maximum	4 000 m; max. +40 °C (no protective separation)
ambient temperature	
during operation	-25 +60 °C
during storage	-40 +80 °C
during transport	-40 +80 °C
environmental category	
 during operation according to IEC 60721 	3 K6 (no formation of ice, no condensation, relative humidity 10 95%), 3C3 (no salt mist), 3S2 (sand must not get into the devices), 3M6
 during storage according to IEC 60721 	1K6 (no condensation, relative humidity 10 \dots 95%), 1C2 (no salt mist), 1S2 (sand must not get into the devices), 1M4
during transport according to IEC 60721	2K2, 2C1, 2S1, 2M2
relative humidity	
during operation	5 95 %
contact rating of auxiliary contacts according to UL	B300 / R300
Short-circuit protection	
design of short-circuit protection per output	Fuse links: gG 6 A, quick-response 10 A (IEC 60947-5-1), miniature circuit-breaker C char.: 1.6 A (IEC 60947-5-1) or 6 A (I_K < 500 A)
Electrical Safety	
touch protection against electrical shock	finger-safe
Galvanic isolation	
(electrically) protective separation according to IEC 60947-1	All circuits with protective separation (double creepage paths and clearances), the information in the "Protective Separation" test report, No. A0258, must be observed (link see further information)
Control circuit/ Control	
product function soft starter control	Yes
type of voltage of the control supply voltage	AC/DC
	10.00
control supply voltage at AC • at 50 Hz rated value	110 240 V
at 50 Hz rated value at 60 Hz rated value	110 240 V

control supply voltage frequency	
1 rated value	50 Hz
• 2 rated value	60 Hz
relative symmetrical tolerance of the control supply voltage frequency	5 %
control supply voltage at DC	
rated value	110 240 V
operating range factor control supply voltage rated value at DC	
• initial value	0.85
full-scale value	1.1
operating range factor control supply voltage rated value at AC at 50 Hz	
• initial value	0.85
full-scale value	1.1
operating range factor control supply voltage rated value at AC at 60 Hz	
• initial value	0.85
• full-scale value	1.1
inrush current peak	
• at 240 V	5 A
duration of inrush current peak	
• at 240 V	1 ms
pprovals Certificates	

General Product Approval

EMC

For use in hazardous locations



Confirmation









For use in hazardous locations

Declaration of Conformity



IECEx



IECEx



Explosion Protection Certificate





Test Certificates

Marine / Shipping

Type Test Certificates/Test Report

Special Test Certific-

Special Test Certific-<u>ate</u>







Marine / Shipping

other



Confirmation

Miscellaneous

Further information

Siemens has decided to exit the Russian market (see here).

https://press.siemens.com/global/en/pressrelease/siemens-wind-down-russian-business

Siemens is working on the renewal of the current EAC certificates.

Please contact your local Siemens office on the status of validity of the EAC certification if you intend to import or offer to supply these products to an EAC relevant market (other than the sanctioned EAEU member states Russia or Belarus).

Information on the packaging

.com/cs/ww/en/view/109813875

Information- and Downloadcenter (Catalogs, Brochures,...)

https://www.siemens.com/ic10

Industry Mall (Online ordering system)

https://mall.industry.siemens.com/mall/en/en/Catalog/product?mlfb=3UF7013-1AU00-0

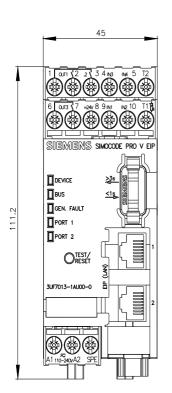
Cax online generator

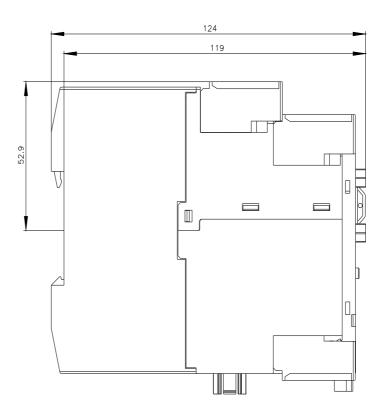
Service&Support (Manuals, Certificates, Characteristics, FAQs,...) https://support.industry.siemens.com/cs/ww/en/ps/3UF7013-1AU00-0

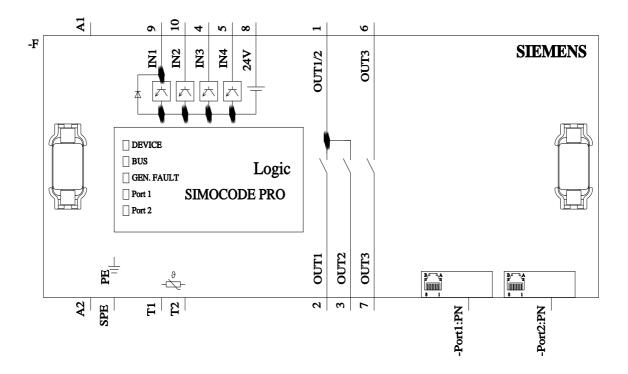
Image database (product images, 2D dimension drawings, 3D models, device circuit diagrams, EPLAN macros, ...) http://www.automation.siemens.com/bilddb/cax_de.aspx?mlfb=3UF7013-1AU00-0&lang=en

Test report No. A0258, protective separation

https://support.industry.siemens.com/cs/ww/en/view/109748152







last modified: 11/7/2023 🖸